# Product data sheet Characteristics

# **ZB5AV083**

yellow pilot light head Ø22 plain lens for integral



### Main

Man	
Range of product	Harmony XB5
Product or component type	Head for pilot light
Product compatibility	Integral LED
Device short name	ZB5
Bezel material	Plastic
Mounting diameter	22 mm
Sale per indivisible quantity	1
Shape of signaling unit head	Round
Cap/Operator or lens colour	Yellow
Operator additional information	With plain lens

## Complementary

The same of the sa		
Main		
Range of product	Harmony XB5	
Product or component type	Head for pilot light	
Product compatibility	Integral LED	
Device short name	ZB5	
Bezel material	Plastic	
Mounting diameter	22 mm	
Sale per indivisible quantity	1	
Shape of signaling unit head	Round	
Cap/Operator or lens colour	Yellow	
Operator additional information	With plain lens	
Complementary CAD overall width	29 mm	
CAD overall height	29 mm	
CAD overall depth	31 mm	
Product weight	0.017 kg	
Product weight Station name	0.017 kg  XALD 15 cut-outs  XALK 25 cut-outs	
	XALD 15 cut-outs	
Station name	XALD 15 cut-outs XALK 25 cut-outs P1 in front mounting with integral LED P2 in front mounting with integral LED and transformer PF1 in front mounting with integral LED	
Station name  Electrical composition code	XALD 15 cut-outs XALK 25 cut-outs P1 in front mounting with integral LED P2 in front mounting with integral LED and transformer PF1 in front mounting with integral LED	
Station name  Electrical composition code  Environment	XALD 15 cut-outs XALK 25 cut-outs P1 in front mounting with integral LED P2 in front mounting with integral LED and transformer PF1 in front mounting with integral LED PR1 in rear mounting with integral LED	
Station name  Electrical composition code  Environment  Protective treatment	XALD 15 cut-outs XALK 25 cut-outs P1 in front mounting with integral LED P2 in front mounting with integral LED and transformer PF1 in front mounting with integral LED PR1 in rear mounting with integral LED	

## Environment

Protective treatment	TH
Ambient air temperature for storage	-4070 °C
Ambient air temperature for operation	-4070 °C
Overvoltage category	Class II IEC 60536

IP degree of protection	IP67 IP66 conforming to IEC 60529			
NEMA degree of protection	NEMA 13 NEMA 4X			
Resistance to high pressure washer	7000000 Pa at 55 °C,distance: 0.1 m			
IK degree of protection	IK05 conforming to IEC 50102			
Standards	UL 508 EN/IEC 60947-5-1 JIS C 4520 CSA C22.2 No 14 EN/IEC 60947-5-5 EN/IEC 60947-1 EN/IEC 60947-5-4			
Vibration resistance	5 gn (f = 2500 Hz) conforming to IEC 60068-2-6			
Shock resistance	30 gn (duration = 18 ms) for half sine wave acceleration conforming to IEC 60068-2-27 50 gn (duration = 11 ms) for half sine wave acceleration conforming to IEC 60068-2-27			

# Product data sheet Dimensions Drawings

# **ZB5AV083**

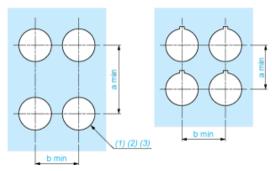
# **Dimensions**





# Panel Cut-out for Pushbuttons, Switches and Pilot Lights (Finished Holes, Ready for Installation)

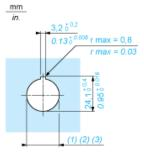
Connection by Screw Clamp Terminals or Plug-in Connectors or on Printed Circuit Board



- Diameter on finished panel or support (1)
- For selector switches and Emergency stop buttons, use of an anti-rotation plate type ZB5AZ902 is recommended.  $\varnothing$ 22.5 mm recommended ( $\varnothing$ 22.3  $_0$   $^{+0.4}$ ) /  $\varnothing$ 0.89 in. recommended ( $\varnothing$ 0.88 in.  $_0$   $^{+0.016}$ )

Connections	a in mm	a in in.	b in mm	b in in.
By screw clamp terminals or plug-in connector	40	1.57	30	1.18
By Faston connectors	45	1.77	32	1.26
On printed circuit board	30	1.18	30	1.18

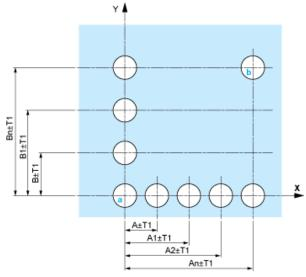
### **Detail of Lug Recess**



- Diameter on finished panel or support
- For selector switches and Emergency stop buttons, use of an anti-rotation plate type ZB5AZ902 is recommended.  $\emptyset$ 22.5 mm recommended ( $\emptyset$ 22.3  $_0$   $^{+0.4}$ ) /  $\emptyset$ 0.89 in. recommended ( $\emptyset$ 0.88 in.  $_0$   $^{+0.016}$ )

# Pushbuttons, Switches and Pilot Lights for Printed Circuit Board Connection

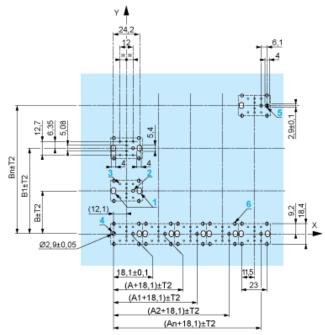
# Panel Cut-outs (Viewed from Installer's Side)



- A: 30 mm min. / 1.18 in. min.
- B: 40 mm min. / 1.57 in. min.

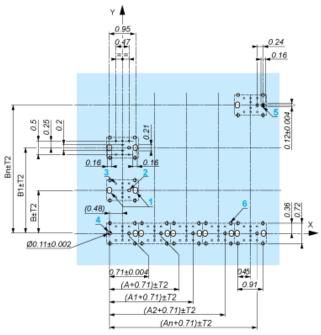
# Printed Circuit Board Cut-outs (Viewed from Electrical Block Side)

### Dimensions in mm



- A: 30 mm min.
- B: 40 mm min.

#### Dimensions in in.



A: 1.18 in. min. B: 1.57 in. min.

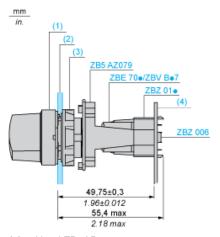
### General Tolerances of the Panel and Printed Circuit Board

The cumulative tolerance must not exceed 0.3 mm / 0.012 in.: T1 + T2 = 0.3 mm max.

#### Installation Precautions

- Minimum thickness of circuit board: 1.6 mm / 0.06 in.
- Cut-out diameter: 22.4 mm ± 0.1 / 0.88 in. ± 0.004
- Orientation of body/fixing collar ZB5AZ009: ± 2 30' (excluding cut-outs marked a and b).
- Tightening torque of screws ZBZ006: 0.6 N.m (5.3 lbf.in) max.
- Allow for one ZB5AZ079 fixing collar/pillar and its fixing screws:
  - o every 90 mm / 3.54 in. horizontally (X), and 120 mm / 4.72 in. vertically (Y).
  - o with each selector switch head (ZB5AD•, ZB5AJ•, ZB5AG•).

The fixing centers marked a and b are diagonally opposed and must align with those marked 4 and 5.



- (1) Head ZB5AD•
- (2) Panel
- (2) Nut
- (4) Printed circuit board

## Mounting of Adapter (Socket) ZBZ01•

- 1 2 elongated holes for ZBZ006 screw access
- 2 1 hole Ø 2.4 mm ± 0.05 / 0.09 in. ± 0.002 for centring adapter ZBZ01•
- 3 8 × Ø 1.2 mm / 0.05 in. holes
- 4 1 hole Ø 2.9 mm  $\pm$  0.05 / 0.11 in.  $\pm$  0.002, for aligning the printed circuit board (with cut-out marked a)
- 5 1 elongated hole for aligning the printed circuit board (with cut-out marked b)
- 6 4 holes Ø 2.4 mm / 0.09 in. for clipping in adapter ZBZ01•

Dimensions An + 18.1 relate to the Ø 2.4 mm  $\pm$  0.05 / 0.09 in.  $\pm$  0.002 holes for centring adapter ZBZ01•.

# Product data sheet Technical Description

# **ZB5AV083**

Electrical Composition Corresponding to Codes P1, P3, PF1, PR1 and PF2

Light block



# Product data sheet Technical Description

# **ZB5AV083**

Electrical Composition Corresponding to Codes M6 and P2



# Product data sheet Technical Description

# **ZB5AV083**

# Legend

Single contact



Double contact



Light block



Possible location



# **X-ON Electronics**

Largest Supplier of Electrical and Electronic Components

Click to view similar products for Schneider manufacturer:

Other Similar products are found below:

HMIGTO2310 GS1AE21 METSEPM8240 LC1DT25B7 LU9M1 7D 7S 7XA1 8501RS44V24 8501RSD14P14V51 8501XM4

8501XO20V03Y414 9001KXRK 9001SKR9P35RH25 9001SKT35L31 9003K2C003GA 9007AA1 9007BA1 9007C54D 9007C62A2

9007C68T5 9007CA11 9007FA3 9007HA4 9007HA6 9007KA1 9007KB11 9007MS01S0206 9007MS10S0100 9012GAR4 9012GAW2

9012GBW1 9012GDW5E3 9012GFW1 9012GNG1 9012GNG3 9012GNG6 9013FHG39J69 9013GHG2J30 9050JCK2F30V14 GZ1E02

A9F07125 ATS01N222RT ATV12H018F1 RSL1PRJU 9001KA35 9001KA3G 9001KR1GH5 9001KXSDC 9007C52A2