Product datasheet Characteristics

XB5AW36M5

blue flush complete illum pushbutton Ø22 spring return 1NO+1NC 220...240V



Main

Main		
Range of product	Harmony XB5	
Product or component type	Complete illuminated push-button	
Device short name	XB5	
Bezel material	Plastic	
Fixing collar material	Plastic	
Mounting diameter	22 mm	
Sale per indivisible quantity	1	
Shape of signaling unit head	Round	
Type of operator	Spring return	
Operator profile	Blue flush unmarked	
Operator additional information	With plain lens	
Contacts type and composition	1 NO + 1 NC	
Contact operation	Slow-break	
Connections - terminals	Screw clamp terminals : <= 2 x 1.5 mm ² with cable end conforming to EN/IEC 60947-1 Screw clamp terminals : 1 x 0.222 x 2.5 mm ² without cable end conforming to EN/IEC 60947-1	
Light source	Protected LED	
Bulb base	Integral LED	
[Us] rated supply voltage	220240 V AC, 50/60 Hz	

Complementary

	Screw clamp terminals : 1 x 0.222 x 2.5 mm ² without cable end conforming to EN/IEC 60947-1	
Light source	Protected LED	
Bulb base	Integral LED	
[Us] rated supply voltage	220240 V AC, 50/60 Hz	
Complementary		
Height	42 mm	-
Width	30 mm	
Depth	57 mm	;
Terminals description ISO n°1	(13-14)NO (21-22)NC	
Product weight	0.056 kg	
Resistance to high pressure washer	7000000 Pa at 55 °C,distance: 0.1 m	
Contacts usage	Standard contacts	 ;
		<u> </u>



Positive opening	With positive opening conforming to EN/IEC 60947-5-1 appendix K			
Operating travel	1.5 mm (NC changing electrical state)2.6 mm (NO changing electrical state)4.3 mm (total travel)			
Operating force	3.5 N (NC changing electrical state) 3.8 N			
Mechanical durability	1000000 cycles			
Tightening torque	0.81.2 N.m conforming to EN 60947-1			
Shape of screw head	Cross head compatible with Philips no 1 screwdriver Cross head compatible with pozidriv No 1 screwdriver Slotted head compatible with flat Ø 4 mm screwdriver Slotted head compatible with flat Ø 5.5 mm screwdriver			
Contacts material	Silver alloy (Ag/Ni)			
Short-circuit protection	10 A cartridge fuse type gG conforming to EN/IEC 60947-5-1			
[Ith] conventional free air thermal current	10 A conforming to EN/IEC 60947-5-1			
[Ui] rated insulation voltage	600 V (degree of pollution: 3) conforming to EN/IEC 60947-1			
[Uimp] rated impulse withstand voltage	6 kV conforming to EN/IEC 60947-1			
[le] rated operational current	3 A at 240 V, AC-15, A600 conforming to EN/IEC 60947-5-1 6 A at 120 V, AC-15, A600 conforming to EN/IEC 60947-5-1 0.1 A at 600 V, DC-13, Q600 conforming to EN/IEC 60947-5-1 0.27 A at 250 V, DC-13, Q600 conforming to EN/IEC 60947-5-1 0.55 A at 125 V, DC-13, Q600 conforming to EN/IEC 60947-5-1 1.2 A at 600 V, AC-15, A600 conforming to EN/IEC 60947-5-1			
Electrical durability	1000000 cycles, AC-15, 2 A at 230 V, operating rate: 3600 cyc/h, load factor: 0.5 conforming to EN/ IEC 60947-5-1 appendix C 1000000 cycles, AC-15, 3 A at 120 V, operating rate: 3600 cyc/h, load factor: 0.5 conforming to EN/ IEC 60947-5-1 appendix C 1000000 cycles, AC-15, 4 A at 24 V, operating rate: 3600 cyc/h, load factor: 0.5 conforming to EN/ IEC 60947-5-1 appendix C 1000000 cycles, DC-13, 0.2 A at 110 V, operating rate: 3600 cyc/h, load factor: 0.5 conforming to EN/IEC 60947-5-1 appendix C 1000000 cycles, DC-13, 0.2 A at 110 V, operating rate: 3600 cyc/h, load factor: 0.5 conforming to EN/IEC 60947-5-1 appendix C 1000000 cycles, DC-13, 0.5 A at 24 V, operating rate: 3600 cyc/h, load factor: 0.5 conforming to EN/ IEC 60947-5-1 appendix C			
Electrical reliability	Λ < 10exp(-6) at 5 V, 1 mA in clean environment conforming to EN/IEC 60947-5-4 Λ < 10exp(-8) at 17 V, 5 mA in clean environment conforming to EN/IEC 60947-5-4			
Signalling type	Steady			
Supply voltage limits	195264 V AC			
Current consumption	14 mA			
Service life	100000 h at rated voltage and 25 °C			
Surge withstand	1 kV conforming to IEC 61000-4-5			

Environment

Protective treatment	TH
Ambient air temperature for storage	-4070 °C
Ambient air temperature for operation	-4070 °C
Overvoltage category	Class II conforming to IEC 60536
IP degree of protection	IP69 IP67 IP66 conforming to IEC 60529 IP69K
NEMA degree of protection	NEMA 13 NEMA 4X
IK degree of protection	IK05 conforming to IEC 50102
Standards	EN/IEC 60947-5-1 CSA C22.2 No 14 JIS C 4520 EN/IEC 60947-1 UL 508 EN/IEC 60947-5-4
Product certifications	RINA GL BV

	CSA	
	DNV	
	UL listed	
	LROS (Lloyds register of shipping)	
Vibration resistance	5 gn (f = 2500 Hz) conforming to IEC 60068-2-6	
Shock resistance	30 gn (duration = 18 ms) for half sine wave acceleration conforming to IEC 60068-2-27 50 gn (duration = 11 ms) for half sine wave acceleration conforming to IEC 60068-2-27	
Resistance to fast transients	2 kV conforming to IEC 61000-4-4	
Resistance to electromagnetic fields	10 V/m conforming to IEC 61000-4-3	
Resistance to electrostatic discharge	6 kV on contact (on metal parts) conforming to IEC 61000-4-2	
	8 kV in free air (in insulating parts) conforming to IEC 61000-4-2	
Electromagnetic emission	Class B conforming to IEC 55011	

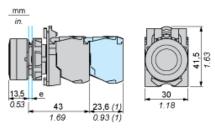
Contractual warranty

Warranty period 18 months	Contractual warranty		
	Warranty period		

Product datasheet **Dimensions Drawings**

XB5AW36M5

Dimensions

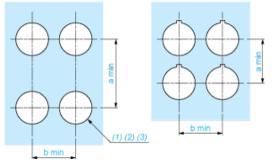


e: (1) clamping thickness: 1 to 6 mm / 0.04 to 0.24 in. Additional row of contacts or double contact.

XB5AW36M5

Panel Cut-out for Pushbuttons, Switches and Pilot Lights (Finished Holes, Ready for Installation)

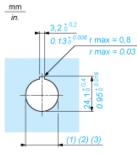
Connection by Screw Clamp Terminals or Plug-in Connectors or on Printed Circuit Board



- (1) Diameter on finished panel or support
- (2) (3) For selector switches and Emergency stop buttons, use of an anti-rotation plate type ZB5AZ902 is recommended. \emptyset 22.5 mm recommended (\emptyset 22.3 $_0$ ^{+0.4}) / \emptyset 0.89 in. recommended (\emptyset 0.88 in. $_0$ ^{+0.016})

Connections	a in mm	a in in.	b in mm	b in in.
By screw clamp terminals or plug-in connector	40	1.57	30	1.18
By Faston connectors	45	1.77	32	1.26
On printed circuit board	30	1.18	30	1.18

Detail of Lug Recess



- Diameter on finished panel or support (1)
- (2) (3) For selector switches and Emergency stop buttons, use of an anti-rotation plate type ZB5AZ902 is recommended. \emptyset 22.5 mm recommended (\emptyset 22.3 $_0$ ^{+0.4}) / \emptyset 0.89 in. recommended (\emptyset 0.88 in. $_0$ ^{+0.016})

X-ON Electronics

Largest Supplier of Electrical and Electronic Components

Click to view similar products for Schneider manufacturer:

Other Similar products are found below :

 HMIGTO2310
 GS1AE21
 METSEPM8240
 LC1DT25B7
 LU9M1
 7D
 7S
 7XA1
 8501RSD14P14V51
 8501XM4

 8501XO20V03Y414
 9001KXRK
 9001SKR9P35RH25
 9001SKT35L31
 9003K2C003GA
 9007AA1
 9007BA1
 9007C62A2

 9007C68T5
 9007CA11
 9007FA3
 9007HA4
 9007HA6
 9007KA1
 9007KB11
 9007MS01S0206
 9007MS10S0100
 9012GAR4
 9012GAW2

 9012GBW1
 9012GDW5E3
 9012GFW1
 9012GNG1
 9012GNG3
 9012GNG6
 9013FHG39J69
 9013GHG2J30
 9050JCK2F30V14
 GZ1E02

 A9F07125
 ATS01N222RT
 ATV12H018F1
 RSL1PRJU
 9001KA35
 9001KA3G
 9001KR1GH5
 9001KXSDC
 9007C52A2