



Introduction

The Keysight Technologies, Inc. U2941A parametric test fixture is designed to complement usage of the Keysight U2722A USB modular source measure unit in the testing of semiconductor components, including SMT and DIP ICs.

The bundled Keysight Parametric Measurement Manager software also supports the Keysight U2751A USB modular switch matrix when used with the U2722A.

Features

- Closed lid minimizes ESD on sensitive circuits and components
- Up to 3 source/measure channels supported
- Different socket modules to match a wide variety of pin configurations
- Assembly PTFE plate for low-current measurements
- Bundled Keysight Parametric Measurement Manager software eases set-up, testing and data recording



Figure 1. Sample setup of the U2941A connected directly to the U2722A source measure unit, and fastened with the DIP socket module.

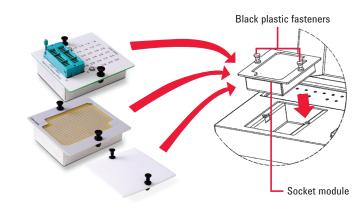


Figure 2. Socket modules are interchangeable to match pin configuration of device-under-test (DUT).

Features of the Keysight Parametric Measurement Manager Software

The Keysight Parametric Measurement Manager software comes bundled with the U2941A parametric test fixture. The software helps kick start tasks sooner with the below features:

- Out-of-box configuration of instruments for easy set-up
- User-friendly graphical user interface
- IV curve plotting with various graph tools, including autoscale, zoom and markers
- Saving of IV curve data to text file format
- Saving of IV curve graph to JPEG file format
- Print graph function

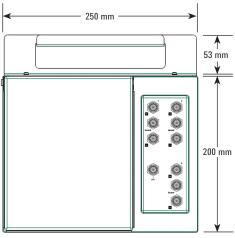
Displays Main and Application test set-ups of the U2722A	Displays IV curve plot
Parametric Measurement Manager - Keysight VEE Pr Source Measure Unit - BJT Ic-Vc Ib Profile) Run Time
Pri. Channel 1 💌 Seo. Channel 2 💌	
Voltage Range 2 💌 Voltage Range 20 💌	5m
Current Range 100u 💌 Current Range 10m 💌	4m
NPLC 1 NPLC 1	
Voltage Limit 15	2m
Current Limit 100u Current Limit 10m	
Start Current 15u Start Voltage 0	
Step Current 10 Step Voltage 100m	-1m Amhananananananananananananananananananan
Stop Current 20u Stop Voltage 1.5	▼
Exit Application <7EST>	DUT Senal Number
Switch Matrix	Operator
401 402 403 404 405 406 407 408	Status Idle Application Hardware
301 302 303 304 305 306 307 308 201 202 203 204 205 206 207 208	Save Image Help
101 102 103 104 105 106 107 108	Jave Image
Reset	Save Data
	ck set-up of specific Saves IV curve plot image and data to JPEG and
0 1	tests (diode forward/ and data to JPEG and ests and resistance TXT files, respectively
	nt) from the library

Specifications and System Requirements

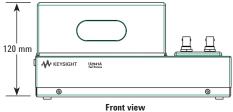
Specifications

The following specifications are valid for 23 °C \pm 5 °C and <70% relative humidity.

urrent rating 1 A nvironmental specifications perating temperature 0° torage temperature –20 perating humidity 209 torage humidity 5%	0 VDC A °C to 50 °C 20 °C to 70 °C
nvironmental specifications perating temperature 0° torage temperature -20 perating humidity 209 torage humidity 5%	°C to 50 °C
perating temperature0 °torage temperature-20perating humidity209torage humidity5%	
torage temperature -20 perating humidity 209 torage humidity 5%	
perating humidity 209 torage humidity 5%	20 °C to 70 °C
torage humidity 5%	20 01070 0
5 7	0% to 85% RH non-condensing
ltitude	% to 90% RH non-condensing
uuuu 0p	p to 2000 m
hysical specifications	
imensions (WxDxH) 250	50 mm × 200 mm × 120 mm
Veight 1.3	33 kg (approx.)
Varranty 3 n	months



Top view



Minimum system requirements

Hardware		
Processor	1.6 GHz Pentium IV or higher	
RAM	512 MB (1.0 GB or higher recommended)	
Hard disk space	1.0 GB free disk space at runtime	
Display resolution	1024 × 768 recommended	
Operating system and browser		
Operating system	 Windows XP Professional or Home Edition, Service Pack 1 or later; or 	
	 Windows 2000 Professional, Service Pack 4 or later 	
Browser	Microsoft Internet Explorer 5.01 (6.0 or higher recommended)	
Software		
Keysight IO Libraries Suite ¹	Version 15.0 or higher	
Keysight VEE ²	Runtime version 8.5, patch 8.5.1	
Keysight Measurement Manager ³	Version 1.6 or higher	
Microsoft .NET Framework ¹	Version 1.1 and 2.0	

1. Available on Keysight Automation-Ready CD

2. Bundled with Keysight Parametric Measurement Manager CD

3. Bundled with Keysight U2722A USB modular source measure unit or Keysight U2751A USB modular switch matrix

Ordering Information

Parametric test fixture)
U2941A	 Items shipped as standard with parametric test fixture: Assembly PTFE plate 28-pin dual-in-line package (DIP) socket module 0.1-inch universal socket module 0.075-inch universal socket module 0.05-inch universal socket module Pin plug-to-pin plug cables, black (4 pcs) Pin plug-to-pin plug cables, red (4 pcs) Pin plug-to-pin plug cables, black (4 pcs) Pin plug-to-miniature clip cables, black (4 pcs) Pin plug-to-miniature clip cables, red (4 pcs) Pin plug-to-miniature clip cables, blue (4 pcs) PCB jumper pin BNC to two-wire cable, 1 m (3 pcs) Keysight Parametric Measurement Manager CD (includes installation and operating guides)
Socket modules	
U2941A-201	 Assembly PTFE plate Insulation board with minimal leakage current: suitable for extremely low-current measurements.
U2941A-202	28-pin dual-in-line package (DIP) socket module – Lever actuated zero insertion force (ZIF) socket
U2941A-203	0.1-inch universal socket module – 0.1-inch pitch: suitable for virtually any device such as components, DIP IC, or small scale circuit
U2941A-204	 0.075-inch universal socket module 0.075-inch pitch: suitable for virtually any device such as components, DIP IC, or small scale circuit
U2941A-205	0.05-inch universal socket module – 0.05-inch pitch: suitable for virtually any device such as components, DIP IC, or small scale circuit
Cables	
U2941A-101	Pin plug-to-pin plug cable, black
U2941A-102	Pin plug-to-pin plug cable, red
U2941A-103	Pin plug-to-pin plug cable, blue
U2941A-104	Pin plug-to-miniature clip cable, black
U2941A-105	Pin plug-to-miniature clip cable, red
U2941A-106	Pin plug-to-miniature clip cable, blue
U2941A-107	BNC to two-wire cable, 1 m

myKeysight

myKeysight

えん

www.keysight.com/find/mykeysight

A personalized view into the information most relevant to you.

www.axiestandard.org

AdvancedTCA® Extensions for Instrumentation and Test (AXIe) is an open standard that extends the AdvancedTCA for general purpose and semiconductor test. Keysight is a founding member of the AXIe consortium. ATCA®, AdvancedTCA®, and the ATCA logo are registered US trademarks of the PCI Industrial Computer Manufacturers Group.

www.lxistandard.org

LAN eXtensions for Instruments puts the power of Ethernet and the Web inside your test systems. Keysight is a founding member of the LXI consortium.



www.pxisa.org

PCI eXtensions for Instrumentation (PXI) modular instrumentation delivers a rugged, PC-based high-performance measurement and automation system.



Three-Year Warranty

www.keysight.com/find/ThreeYearWarranty

Keysight's commitment to superior product quality and lower total cost of ownership. The only test and measurement company with three-year warranty standard on all instruments, worldwide.



Keysight Assurance Plans

www.keysight.com/find/AssurancePlans

Up to five years of protection and no budgetary surprises to ensure your instruments are operating to specification so you can rely on accurate measurements.



www.keysight.com/go/quality

Keysight Technologies, Inc. DEKRA Certified ISO 9001:2008 Quality Management System

Keysight Channel Partners

www.keysight.com/find/channelpartners

Get the best of both worlds: Keysight's measurement expertise and product breadth, combined with channel partner convenience.

www.keysight.com/find/u2941a

For more information on Keysight Technologies' products, applications or services, please contact your local Keysight office. The complete list is available at: www.keysight.com/find/contactus

Americas

Canada	(877) 894 4414
Brazil	55 11 3351 7010
Mexico	001 800 254 2440
United States	(800) 829 4444

Asia Pacific

1 800 629 485
800 810 0189
800 938 693
1 800 112 929
0120 (421) 345
080 769 0800
1 800 888 848
1 800 375 8100
0800 047 866
(65) 6375 8100

Europe & Middle East

Austria 0800 001122 Belgium 0800 58580 Finland 0800 523252 France 0805 980333 Germany 0800 6270999 1800 832700 Ireland 1 809 343051 Israel Italy 800 599100 Luxembourg +32 800 58580 Netherlands 0800 0233200 Russia 8800 5009286 Spain 0800 000154 Sweden 0200 882255 Switzerland 0800 805353 Opt. 1 (DE) Opt. 2 (FR) Opt. 3 (IT) United Kingdom 0800 0260637

onited Kingdoni

For other unlisted countries: www.keysight.com/find/contactus (BP-09-04-14)



This information is subject to change without notice. © Keysight Technologies, 2012 – 2014 Published in USA, August 2, 2014 5989-9741EN www.keysight.com

X-ON Electronics

Largest Supplier of Electrical and Electronic Components

Click to view similar products for keysight manufacturer:

Other Similar products are found below :

34904A 34465A U5404A U3606B U1461A U1281A U1251B U1194A U1185A E3644A E3640A E3634A DSOX3014T 10833F U1117A U1232A U1452A 82350C 34460A N6745B N2782B N6773A 10074D E3634A/0E3/902 DAQA194A 33511B/903 N2820A N6734B U1780A/903 U8001A/0EM/903 DAQM905A E3640A/0EM/903 DAQM903A N6743B E3634A/0EM/903 E3633A/0EM/903 N4837A N2891A E3648A/0E3/902 E3642A/0EM/903 U2781A 33522B U1115A U1594A E36313A E363GPBU N1294A-001 U2941A-107 DSOX1204A+D1200BW2A E36232A/903