Multi-Turn Trimmer

Model 68



Features:

- 3/8" square
- Cermet



Electrical

Standard Resistance Range	10 Ohms to 2 Megohms
Standard Resistance Tolerance	±10% (<100 Ohms = ±20%)
Input Voltage	200 Vdc Max. or rms not to exceed power rating
Slider Current	100 mA Max. or within rated power, whichever is less
Power Rating	0.5 Watts at 85°C derating to 0 at 125°C
End Resistance	2 Ohms Max.
Actual Electrical Travel	20 turns nominal
Dielectric Strength	900 Vrms
Insulation Resistance	1,000 Megohms Min.
Resolution	Essentially infinite
Contact Resistance Variation	1% or 1 Ohm Max., whichever is greater

Environmental

Seal	85°C Fluorinert® (No Leaks)
Temperature Coefficient	$\pm 100 \text{ ppm/°C} (<100 \text{ Ohms} = \pm 250 \text{ ppm/°C})$
Operating Temperature Range	-55°C to +125°C
Thermal Shock	Five cycles -55° C to $+125^{\circ}$ C (1% Δ RT, 1% Δ VR)
Moisture Resistance	Ten 24 hour cycles (1% ART, IR 1,000 Megohms Min.)
Shock	6 ms sawtooth, 100 G's (1% ΔRT, 1% ΔVR)
Vibration	20 G's, 10 to 2,000 Hz (1% ΔRT, 1% ΔVR)
High Temperature Exposure	250 hours at 125°C (2% ΔRT, 2% ΔVR)
Rotational Life	200 cycles (3% ΔRT)
Load Life	1,000 hours at 70°C & 0.5 Watts (2% ΔRT)
Resistance to Solder Heat	260°C for 10 sec. (1% ΔRT)

Multi-Turn Trimmer

Model 68



Mechanical

Mechanical Stops	Clutch action, both ends	
Torque, Starting	5 ozin. Max. (0.035 N-m)	
Welels	0.04	

Weight 0.04 oz. nominal (1.1 grams)

Packaging Information

Standard (no code): Boxes. Capacity = 100 units for 68W. 50 units for all other pin styles.

Option (TR code, available for 68W & 68X only): Tape & Reel. All units oriented with #1 pin to the right of the direction of feed.

Reel	Diameter =	14" (363 mm)
	Capacity = Seat plane to centerline of sprocket hole =	1,000 units 0.71" (18 mm)
		Single hole, 0.050" spacing
Tape	Width =	18 mm

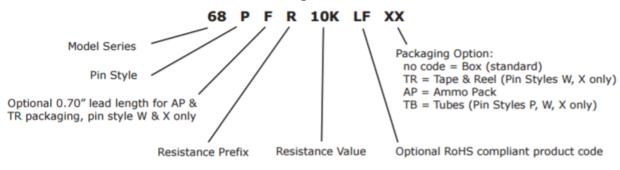
Option (AP code, available for 68W & 68X only): Ammo Pack. All units oriented with #1 pin to the right of the direction of feed.

Ammo	Tape Fold =	12	" (305 mm)
	Box =	1.8	" x 13" x 10"
		(46 mm x :	330 mm x 254 mm)

Option (TB code): Tubes. All units oriented with #1 pin to same side. Tube capacity = 50 units.

	Pin Style	P	w	X
Dimensions	Width =	0.57"	0.33"	0.33"
	Height =	0.66"	0.90"	0.90"
	Length =	20.9"	20.4"	24.4"

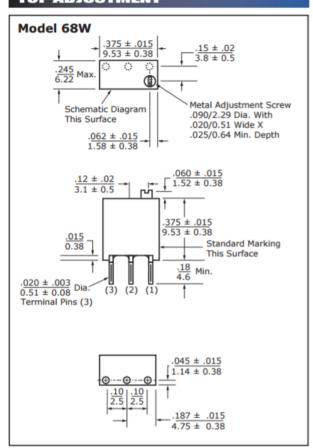
Ordering Information



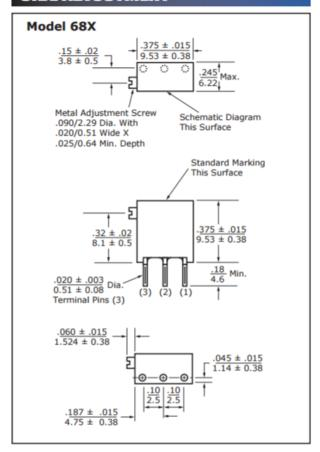


Outline Drawings

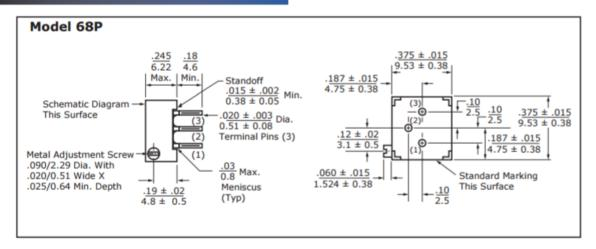
TOP ADJUSTMENT



SIDE ADJUSTMENT



SIDE ADJUSTMENT





Circuit Diagram

$$(1) \circ \longrightarrow CW$$
 (3)

Standard Resistance Values

10	200	5K	50K	500K
20	500	10K	100K	1Meg
50	1K	20K	200K	2Meg
100	2K	25K	250K	

X-ON Electronics

Largest Supplier of Electrical and Electronic Components

Click to view similar products for Trimmer Resistors - Through Hole category:

Click to view products by TT Electronics manufacturer:

Other Similar products are found below:

56PR250K M63M102KB30T607 M63M103KB40 M63M501KB40 M63P102KB30T607 M63P105KB30T607 M63P202KB40 M63P202KB40 M63P203KB30T607 M63P203KB30T607 M63P203KB30T607 M63P203KB30T607 M63P203KB30T607 M63P203KB30T607 M63P203KB40 M63P205KB30T607 M63P501KB40 M63P501KB40 M63S102KB40 M63S103KB40 M63S1