

TISP4C015L1N THRU TISP4C035L1N

LOW CAPACITANCE BIDIRECTIONAL THYRISTOR OVERVOLTAGE PROTECTOR

This series is currently available, but is not recommended for new designs. The Model TISP4P0xxL1N Series is the recommended pin-to-pin replacement.

TISP4C0xxL1N Overvoltage Protector Series

Designed for ADSL, ADSL2, VDSL, VDSL2 protection

Ion-Implanted Breakdown Region

- Precise and Stable Voltage

Low Voltage Overshoot Under Surge

Low Off-State Capacitance

Device Name	V _{DRM} V	V _(BO) V
TISP4C015L1N	8	15
TISP4C020L1N	12	20
TISP4C025L1N	16	25
TISP4C035L1N	24	35

Rated for International Surge Wave Shapes

Wave Shape	Standard	I _{PPSM} A
8/20	IEC 61000-4-5	30
10/1000	GR-1089-CORE	18

Description

This range of devices is designed to protect xDSL line-driver interfaces from overvoltages. Overvoltages are normally caused by a.c. power-system or lightning-flash disturbances which are induced or conducted onto the telephone line. These symmetrical protectors are two-terminal thyristor-crowbar devices. They can be used to protect between conductors, or a pair of devices can be deployed to protect from line to ground. When placed between the xDSL line driver IC and the transformer, this

protector will clamp and switch into a low-impedance state, safely diverting the energy transferred by the xDSL coupling transformer. The low capacitance design makes this device suitable for designs from ADSL all the way up to 30 MHz VDSL2.

Telecom ports need protection against Common Mode (Longitudinal) and Differential (Metallic) surges, to comply with international standards such as ITU-T K.20, K.21 or K.45, Telcordia GR-1089-CORE and YD/T. Common Mode surges are resisted by the galvanic isolation of the coupling transformer which is commonly rated to 2 kV or greater. Differential surges can be transmitted by the transformer, and can stress the Line Driver Interface IC. As the xDSL interface circuit is designed to operate from 3 kHz to to 30 MHz, nearby high frequency events - such as cable flashover or primary protection activation - can generate damaging conditions for the interface requiring this type of protection.

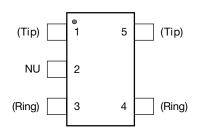
Please contact your Bourns representative if the protection voltage you require is not listed.

How to Order

Device	Package	Carrier	Order As	Marking Code	Reel Quantity
TISP4C0xxL1N	SOT23-5	Embossed Tape Reeled	TISP4C0xxL1NR-S	Cxx	10000

Insert xx corresponding to device name.

SOT23-5 Package (Top View)



Terminal typical application names shown in parenthesis. NU - Non-usable; no external electrical connection should be made to this terminal.

MD-SOT23-5-001-a

Device Symbol



JULY 2008 - REVISED NOVEMBER 2015

*RoHS Directive 2002/95/EC Jan. 27, 2003 including annex and RoHS Recast 2011/65/EU June 8, 2011.

Specifications are subject to change without notice.

The device characteristics and parameters in this data sheet can and do vary in different applications and actual device performance may vary over time. Users should verify actual device performance in their specific applications.

TISP4C0xxL1N Overvoltage Protector Series

BOURNS

Absolute Maximum Ratings, T_A = 25 °C (Unless Otherwise Noted)

Rating		Symbol	Value	Unit
	'4C015L1N	VDBM	±8	
Repetitive peak off-state voltage	'4C020L1N		±12	١,,
nepetitive peak oil-state voitage	'4C025L1N		±16	V
	'4C035L1N		±24	
Non-repetitive peak impulse current (see Notes 1, 2 and 3)				
8/20 µs (IEC 61000-4-5, 1.2/50 µs voltage, 8/20 current combination wave generator)		I_{PPSM}	±30	Α
10/1000 µs (GR-1089-CORE, 10/1000 µs voltage wave shape)			±18	
Junction temperature		T_J	-40 to +150	°C
Storage temperature range		T _{stg}	-65 to +150	°C

NOTES: 1. Initially the device must be in thermal equilibrium with T_J = 25 °C.

- 2. The surge may be repeated after the device returns to its initial conditions.
- 3. Rated currents only apply if pins 1 & 5 (Tip) are connected together and pins 3 & 4 (Ring) are connected together.

Electrical Characteristics, $T_A = 25$ °C (Unless Otherwise Noted)

	Parameter	Test Conditions		Min	Тур	Max	Unit
I _{DRM}	Repetitive peak off-state current	$V_D = V_{DRM}$				±1	μA
		'AC020	'4C015L1N			±15	
V	Breakover voltage		'4C020L1N			±20	l _v l
V _(BO)	breakover voltage	$dv/dt = \pm 250 \text{ V/ms}, R_{SOURCE} = 300 \Omega$	'4C025L1N			±25	'
			'4C035L1N			±35	
			'4C015L1N		±50		
_			'4C020L1N		±20		mA
l _H	Holding current	$I_T = \pm 5$ A, di/dt = ± 30 mA/ms	'4C025L1N		±50		
				±50			
			'4C015L1N			15	
	C _O Off-state capacitance	$f = 1 \text{ MHz}, V_d = 1 \text{ V rms}, V_D = 2 \text{ V}$ '4C02	'4C020L1N			15	_
0			'4C025L1N			15	pF
			'4C035L1N			15	
			'4C015L1N		3		
ΔC	Delta-capacitance	$f = 1 \text{ MHz}, V_d = 1 \text{ V rms}, V_D = 1 \text{ V to } V_{DRM}$ '4C025l	'4C020L1N		3.5		pF
			'4C025L1N		3.5		PI
			'4C035L1N		4.5		

Parameter Measurement Information

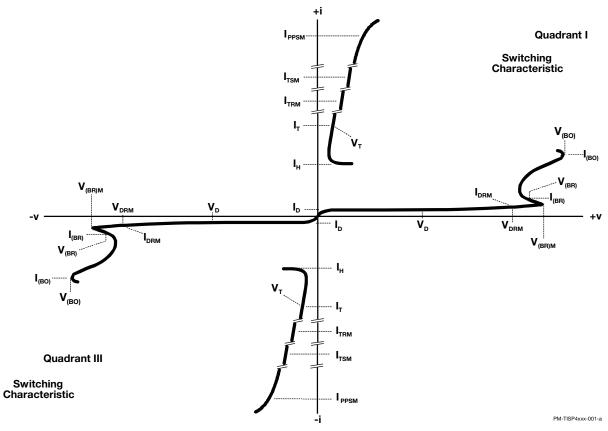
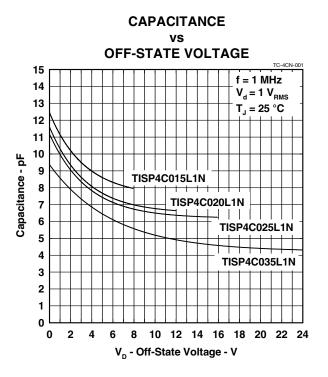
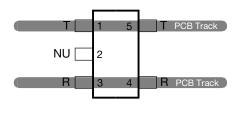


Figure 1. Voltage-Current Characteristic for Tip and Ring Terminals All Measurements are Referenced to the Ring Terminal

Typical Characteristics



Recommended PCB Layout



MD-SOT223-5-xxx

Figure 3.

Bourns Sales Offices

Region	Phone	Fax
The Americas:	+1-951-781-5500	+1-951-781-5700
Europe:	+36 88 520 390	+36 88 520 211
Asia-Pacific:	+886-2-25624117	+886-2-25624116

Technical Assistance

Region	Phone	Fax
The Americas:	+1-951-781-5500	+1-951-781-5700
Europe:	+36 88 520 390	+36 88 520 211
Asia-Pacific:	+886-2-25624117	+886-2-25624116

www.bourns.com

Bourns® products are available through an extensive global network of representatives, agents and distributors. To obtain technical applications assistance, a quotation, or to place an order, contact a Bourns representative in your area.

X-ON Electronics

Largest Supplier of Electrical and Electronic Components

Click to view similar products for Thyristor Surge Protection Devices (TSPD) category:

Click to view products by Bourns manufacturer:

Other Similar products are found below:

MHC-150-16 MHC-170-16 MHC-260-16 MHC-300-16 MHC-500-18 SKKH 57/16E SKKH 72/08E SK20NHMH10 P2600SDLRP SKKH

162/18E SKKH 27/12E SKKH 280/20E H4 SKKH 72/20E H4 TD210N16KOF TD400N26KOF TD570N16KOFHPSA2 SKKH92/16E

SKKH 92/18E SKKH 172/16E SKKH 106/16E TISP4A250H3BJR-S TISP4A270H3BJR-S TISP4350J3BJR-S TISP4200H3BJR-S

TISP4240L3AJR-S TISP7082F3DR-S B1101UALTP P1804UCMCLTP T10A240 P0080S4BLRP P0080SB P0300EALRP1

P3100Q12BLRP P2300Q22CLRP P0640SCLRP-N1 P0720SALRP P0720SCMCLRP P0900SCLRP P0900SCMCLRP A2106UC6LRP

P1104UCLRP P1100EALRP1 P1100SALRP P1100SBLRP P1100SCLRP P1100SCMCLRP P1300SALRP P1300SBLRP P1300SCMCLRP

P1301CB2LRP