
# 3M<sup>™</sup> Round Conductor Flat Cable

.025" 30 AWG Stranded, TPE

3756 Series



- .025 inch wire spacing increases signal density
- TPE insulation provides excellent transmission properties
- 30 AWG stranded conductors on .025 inch wire spacing is designed for mass termination and flexibility
- Meets the SCSI-3 characteristic impedance requirements
- See the Regulatory Information Appendix (RIA) in the "RoHS compliance" section of www.3Mconnectors.com for compliance information (RIA E1 & C1 apply)

Date Modified: November 1, 2013

TS-0508-G Sheet 1 of 3

## **Physical**

### **Insulation:**

Material: Thermoplastic Elastomer (TPE)

Color: Gray

## Marking:

Standard: None

Canadian Option: AL AWM 20297 105C 150V HB 3M NU C AL AWM IA 105C 150V FT2 EU <50V

**Conductors:** 30 AWG, 7×38 AWG [ 7 × ø 0.102 ] Tinned Stranded Copper

## **Electrical**

Voltage Rating: USA: 150V Canada: 150V EU: <50V

**Insulation Resistance:**  $> 1 \times 10^{10} \Omega/10 \text{ ft.} [3 \text{ m}]$ 

Characteristic Impedance: Unbalanced Balanced

 $82 \Omega$   $138 \Omega$ 

 Capacitance:
 17.3 pF/ft [ 56.8 pF/m ]
 10.0 pF/ft [ 32.8 pF/m ]

 Inductance:
 0.12 μH/ft [ 0.38 μH/m ]
 0.19 μH/ft [ 0.62 μH/m ]

**Propagation Delay:** 1.42 ns/ft [ 4.66 ns/m ] 1.38 ns/ft [ 4.53 ns/m ]

**Velocity of Propagation:** 72% 74%

Note: Unbalanced is measured between ground-signal-ground conductors. Balanced is measured between signal conductors within a pair.

### **Environmental**

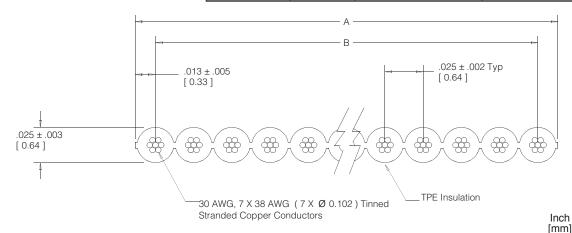
**Temperature Rating:** -40°C to +105°C

Flammability Rating: USA: UL Horizontal Canada: FT2

UL File No.: E42769, Style No: 20297



| Number of<br>Conductors | 3M Part<br>Number | Dimension A            | Dimension B            |
|-------------------------|-------------------|------------------------|------------------------|
| 10                      | 3756/10           | 0.250 ± .006 [6.35]    | 0.225 ± .004 [5.72]    |
| 12                      | 3756/12           | 0.300 ± .006 [7.62]    | 0.275 ± .004 [6.99]    |
| 14                      | 3756/14           | 0.350 ± .006 [8.89]    | 0.325 ± .004 [8.26]    |
| 16                      | 3756/16           | 0.400 ± .006 [10.16]   | 0.375 ± .004 [9.53]    |
| 20                      | 3756/20           | 0.500 ± .006 [ 12.70 ] | 0.475 ± .004 [ 12.07 ] |
| 26                      | 3756/26           | 0.650 ± .006 [ 16.51 ] | 0.625 ± .004 [ 15.88 ] |
| 30                      | 3756/30           | 0.750 ± .009 [19.05]   | 0.725 ± .006 [18.42]   |
| 34                      | 3756/34           | 0.850 ± .009 [ 21.59 ] | 0.825 ± .006 [ 20.96 ] |
| 36                      | 3756/36           | 0.900 ± .009 [ 22.86 ] | 0.875 ± .006 [ 22.23 ] |
| 40                      | 3756/40           | 1.000 ± .009 [ 25.40 ] | 0.975 ± .006 [ 24.77 ] |
| 50                      | 3756/50           | 1.250 ± .009 [ 31.75 ] | 1.225 ± .006 [ 31.12 ] |
| 60                      | 3756/60           | 1.500 ± .012 [ 38.10 ] | 1.475 ± .009 [ 37.47 ] |
| 68                      | 3756/68           | 1.700 ± .012 [ 43.18 ] | 1.675 ± .009 [ 42.55 ] |
| 80                      | 3756/80           | 2.000 ± .015 [ 50.80 ] | 1.975 ± .011 [ 50.17 ] |
| 100                     | 3756/100          | 2.500 ± .015 [ 63.50 ] | 2.475 ± .012 [ 62.87 ] |



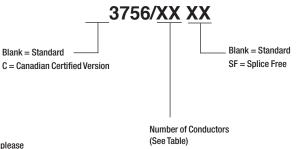
Note:

1. Blue marking on one edge of cable designates wire #1.

#### 

[] Dimensions for Reference Only

# Ordering Information



Note: Available in standard 100 ft or 300 ft rolls, please specify when ordering. Contact 3M for availability of additional conductor counts and/or custom roll lengths.

TS-0508-G Sheet 2 of 3

## **Important Notice**

All statements, technical information, and recommendations related to 3M's products are based on information believed to be reliable, but the accuracy or completeness is not guaranteed. Before using this product, you must evaluate it and determine if it is suitable for your intended application. You assume all risks and liability associated with such use. Any statements related to the product which are not contained in 3M's current publications, or any contrary statements contained on your purchase order shall have no force or effect unless expressly agreed upon, in writing, by an authorized officer of 3M.

### Warranty; Limited Remedy; Limited Liability.

This product will be free from defects in material and manufacture for a period of one (1) year from the time of purchase. **3M MAKES NO OTHER WARRANTIES INCLUDING, BUT NOT LIMITED TO, ANY IMPLIED WARRANTY OF MERCHANTABILITY OR FITNESS FOR A PARTICULAR PURPOSE.** If this product is defective within the warranty period stated above, your exclusive remedy shall be, at 3M's option, to replace or repair the 3M product or refund the purchase price of the 3M product. Except where prohibited by law, 3M will not be liable for any indirect, special, incidental or consequential loss or damage arising from this 3M product, regardless of the legal theory asserted.



**Electronic Solutions Division** 

6801 River Place Blvd. Austin, TX 78726-9000 U.S. A. 800-225-5373 www.3Mconnectors.com

## **X-ON Electronics**

Largest Supplier of Electrical and Electronic Components

Click to view similar products for Flat Cables category:

Click to view products by 3M manufacturer:

Other Similar products are found below:

F28-A25G F28-A34G F28-A36G FST-23A-15 AYT1510-US 171-37G C336514-500 902220736002000 902220736006000 28100-0614 9L28010-008-H300 9L28014-008-H300 F28-A24G F28-A60G 25WDY00002 28100-0571 28100-0602 28100-0650 28100-0664 336506-100SF 336512-300 336518 336537-CUT-LENGTH 3447/10-100 362514100MSF 40WDY00005 AYT51163 336506-300 C3302/16 C374910 3749/10-100 375630 3-971111-6 1-1437356-3 812504 20WDY00001 5-1437214-8 3355/15 40WBY00007 3609/12 5111196336 607.5689.087 607.5689.091 3801/04 3754/12 3625/22100MSF 902220736005000 902220736004000 C3811/10-100 3625/22-30M