

CC/CV Mode Synchronous Step-Down Converter

DESCRIPTION

The EUP3268A is a synchronous step-down converter capable of driving 4A continuous load with excellent line and load regulation. The EUP3268A operates in either CC (Constant Current) mode or CV (Constant Voltage) mode with an input voltage range from 8V to 36V. The EUP3268A provides programmable cable compensation by adjusting external resistor divider. External shutdown function can be controlled by pulling COMP pin to a level below 0.14V.

Fault protection includes secondary cycle-by-cycle current limit, short circuit protection and thermal shutdown. Internal soft-start minimizes the inrush supply current and the output overshoot at initial startup.

The EUP3268A is available in SOP-8 (EP) package.

FEATURES

- 8V to 36V Wide Input Operating Range
- 80kHz~800kHz Switching Frequency Selection
- CC/CV Mode Control
- Up to 4A Output Current
- High Accurate Voltage Reference
- +/- 6% Constant Current Accuracy
- Programmable Cable Compensation
- Internal Soft Start
- Single Pin to External Compensation and Shutdown Control
- Hiccup Short Circuit Protection
- Secondary Cycle-by-Cycle Current Limit
- Thermal Shutdown
- Available in SOP-8 (EP) Package
- RoHS Compliant and 100% Lead(Pb)-Free Halogen-Free

APPLICATIONS

- Car Charger
- Portable charger applications
- DC/DC converters with current limited

Typical Application Circuit

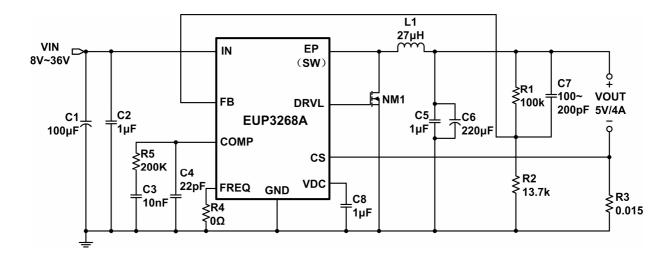


Figure 1. Application Circuit



Block Diagram

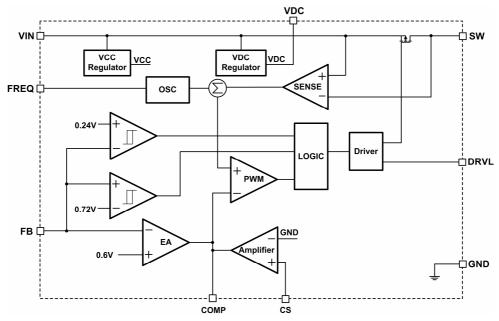


Figure 2. Functional Block Diagram

Pin Configurations

Package Type	Pin Configurations				
SOP-8 (EP)	(Top View) VIN 1				

Pin Description

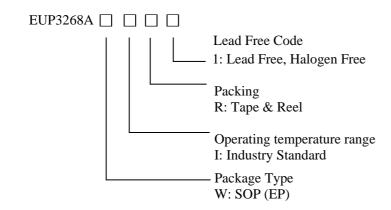
Pin Name	SOP-8 (EP)	DESCRIPTION			
VIN	1	Input Supply Pin.			
GND	2	Ground.			
COMP	3	Loop compensation pin. Drive COMP voltage logic low to turn off the converter.			
FB	4	Output Feedback Input.			
VDC	5	Internal VDC regulator output. Bypass VDC to ground with a ceramic capacitor.			
CS	6	Current sense input pin.			
FREQ	7	Frequency select pin.			
DRVL	8	Low-side switch drive pin.			
SW	EP	Power switch pin.			



DS3268A Ver1.1 July 2016

Ordering Information

Order Number	Package Type	Marking	Quantity per Reel	Operating Temperature Range
EUP3268AWIR1	SOP-8 (EP)	3268A	2500	-40°C to +85°C





Absolute Maximum Ratings (1)

	Input Voltage (V _{IN})	-0.3V to 40V
•	Switch Voltage (V _{SW})	-1V to V_{IN} +0.3V
•	CS	-0.3V to 13V
•	All Other Pins	-0.3V to 6V
•	Junction Temperature	150°C
•	Storage Temperature	-65°C to +150°C
•	Lead Temp(Soldering, 10sec)	260°C
•	Thermal Resistance θ_{JA} (SOP-8_EP)	60°C /W

Recommend Operating Conditions (2)

- Supply Voltage (V_{IN}) ------ 8V to 36V

Note (1): Stress beyond those listed under "Absolute Maximum Ratings" may damage the device.

Note (2): The device is not guaranteed to function outside the recommended operating conditions.

Electrical Characteristics

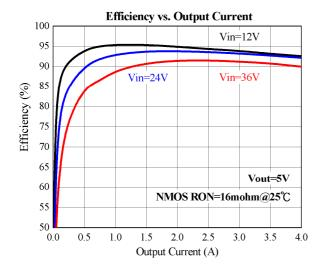
 $(V_{IN}=12V, T_A=+25$ °C, $I_{OUT}=2.0A$, unless otherwise specified)

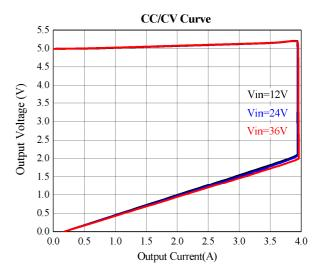
Parameter		Conditions	EUP3268A			Unit
		Conditions	Min.	Typ.	Max.	Unit
Input voltage		8		36	V	
Input No Load Current		I _{OUT} =0A			10	mA
Quiescent Current		$V_{FB}=0.8V$		1		mA
Shutdown Current		V _{COMP} =0V		380		μΑ
Input Under Voltage Lockout Three	eshold Rising		6.2	6.7	7.2	V
Input Under Voltage Lockout Three	eshold Hysteresis			1		V
Current Limit				7.5		A
Operating frequency	R6=0Ω		132	150	168	kHz
Maximum Duty Cycle					100	%
Minimum On-Time				150		ns
Reference Voltage of the Voltage Error Amplifier			0.588	0.6	0.612	V
CS1/CS2 Reference Voltage			56.4	60	63.6	mV
Transconductance of Error Ampli			75		μA/V	
Reference Voltage of the Short Ci			0.24		V	
Comparator			0.24		V	
COMP Enable Threshold Rising			0.14		V	
COMP Enable Threshold Hysteresis				40		mV
Thermal Shut-down Temperature		Temperature Rising		150		°C
Thermal Shut-down Temperature		Temperature Falling	100		°C	
PMOS Drain-Source On-State Resistance		I _{OUT} =1A			90	m Ω

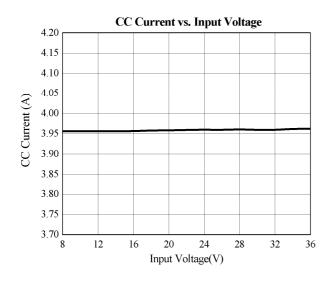


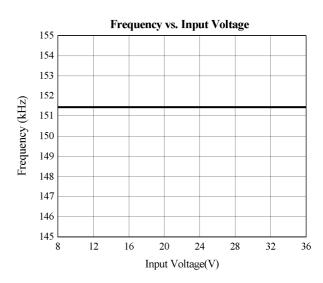
Typical Operating Characteristics

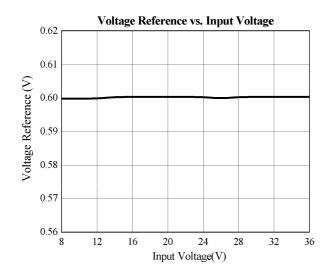
 V_{IN} =12V, V_{OUT} =5V, T_A =25°C, unless otherwise noted.

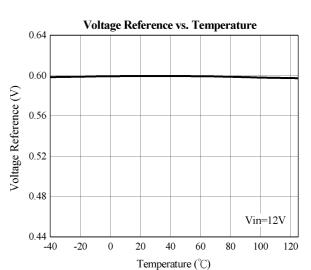








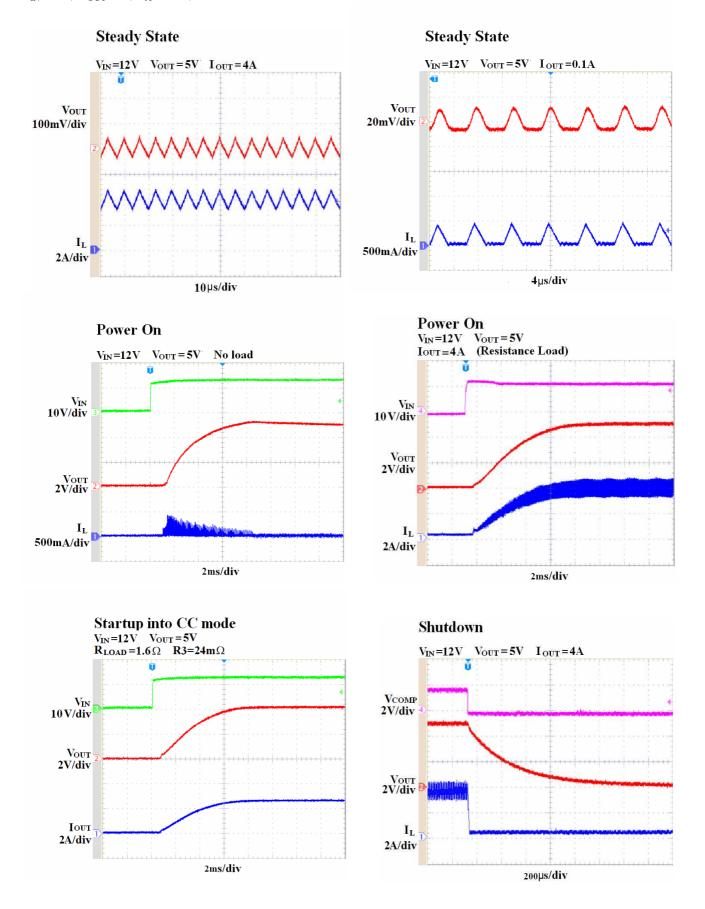




EUTECH MCROELECTRONICS

Typical Operating Characteristics (continued)

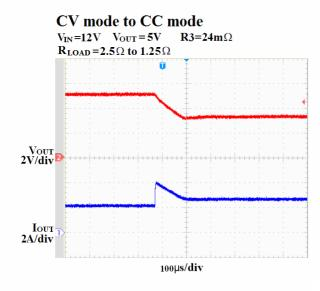
 V_{IN} =12V, V_{OUT} =5V, T_A =25°C, unless otherwise noted.

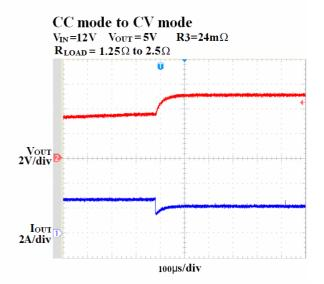


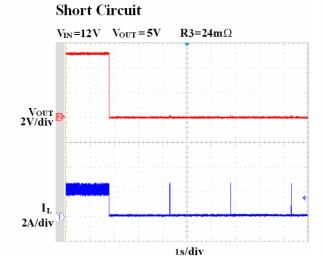


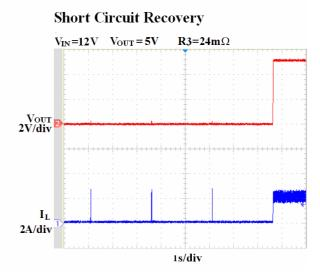
Typical Operating Characteristics (continued)

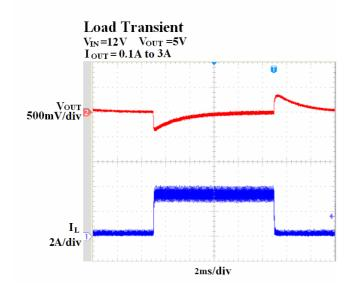
 $V_{IN}=12V$, $V_{OUT}=5V$, $T_A=25$ °C, unless otherwise noted.













Functional Description

The EUP3268A is a current-mode synchronous step-down converter with 8V to 36V input power supply. The device can provide up to 4A continuous current to the output. The EUP3268A uses current-mode architecture to control the regulator loop. The output voltage is measured at FB through a resistive voltage divider and amplified through the internal error amplifier. The output current of the transconductance error amplifier is presented at COMP pin where a RC network compensates the regulator loop. Slope compensation is internally added to eliminate subharmonic oscillation at high duty cycle. The slope compensation adds voltage ramp to the inductor current signal which reduces maximum inductor peak current at high duty cycles.

CC/CV mode control

The EUP3268A operates in either CC mode or CV mode. The CV mode regulates the output voltage. When output current reaches the CC threshold, the device enters CC mode to limit the output current.

Programmable cable compensation

The EUP3268A provides programmable cable compensation by adjusting the external resistor divider to compensate resistive voltage drop across the charger's output cable.

Internal soft-start

Internal soft-start minimizes the inrush supply current and the output overshoot at initial startup.

Short circuit protection

The EUP3268A provides the output short circuit protection function to prevent large output short circuit current from damaging the device. When output short happens, the device shuts down and returns to normal operation automatically when the short circuit condition is released.

Thermal Shutdown

The EUP3268A stops switching when its junction temperature exceeds 150°C and resumes when the temperature has dropped by 50°C to protect the device.

Application Information

The output voltage is set through a resistive voltage divider and can be expressed by the equation as follows

$$V_{OUT} = 0.6V \times (R1 + R2) / R2$$

Setting the CC current

EUP3268A constant current value is set by the resistor R3 connected between the CS and GND pins. The CC current is determined by the equation as follows

$$I_{CS} = 0.06 V / R3$$

Setting the switching frequency

The switching frequency is set by the resistor R4 connected between the FREQ and GND pins and can be expressed by the equation as follows

$$f_{sw} = 10^{11} / R4$$

The switching frequency is 150kHz when R4= 0Ω .

Setting the cable compensation

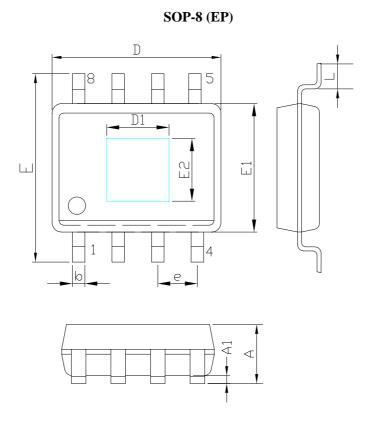
The EUP3428A provides programmable cable voltage drop compensation using the impedance at the FB pin to compensate voltage drop across the charger's output cable. The cable compensation voltage can be expressed as

$$\Delta V_{OUT} = 38\mu \times (I_{OUT} \times R3) \times R1$$

By adjust the value of R1, the cable compensation voltage can be programmed.



Packaging Information



Remark: Exposed pad outline drawing is for reference only.

SYMBOLS	MILLIMETERS			INCHES		
SIMBOLS	MIN.	Normal	MAX.	MIN.	Normal	MAX.
A	1.35	-	1.75	0.053	-	0.069
A1	0.00	-	0.25	0.000	-	0.010
D	4.80	4.90	5.00	0.189	0.193	0.197
E1	3.70	3.90	4.00	0.146	0.154	0.157
D1	2.67	2.97	3.50	0.105	0.117	0.138
E2	1.78	2.18	2.60	0.070	0.086	0.102
Е	5.80	6.00	6.20	0.228	0.236	0.244
L	0.40	-	1.27	0.016	-	0.050
b	0.31	-	0.51	0.012	-	0.020
e	1.27 REF			0.050 REF		

X-ON Electronics

Largest Supplier of Electrical and Electronic Components

Click to view similar products for Isolated DC/DC Converters category:

Click to view products by Eutech manufacturer:

Other Similar products are found below:

ESM6D044440C05AAQ FMD15.24G PSL486-7LR PSR152.5-7IR Q48T30020-NBB0 AVO240-48S12B-6L AVO250-48S28B-6L NAN-0505 HW-L16D JAHW100Y1 217-1617-001 22827 SPB05C-12 SQ24S15033-PS0S 18952 19-130041 CE-1003 CE-1004 GQ2541-7R PSE1000DCDC-12V RDS180245 MAU228 419-2065-201 449-2075-101 TME 0303S TME 0505S TME 1205S TME 1212S TME 2405S TME 2412S J80-0041NL V300C24C150BG 419-2062-200 419-2063-401 419-2067-101 419-2067-501 419-2068-001 DCG40-5G DFC15U48D15 449-2067-000 XGS-0512 XGS-1205 XGS-1212 XGS-2412 XGS-2415 XKS-1215 033456 NCT1000N040R050B SPB05B-15 SPB05C-15