



Glass Passivated Bridge Rectifiers

VOLTAGE 400 to 1000 Volt C

CURRENT

25 Ampere

KBJ Unit: Inch(mm)

FEATURES

- UL Recognized File #E228882
- Plastic material has Underwriters Laboratory Flammability Classification 94V-O
- · Ideal for printed circuit board
- Reliable low cost construction utilizing molded plastic technique.
- Lead free in compliance with EU RoHS 2.0
- · Glass passivated chip junction

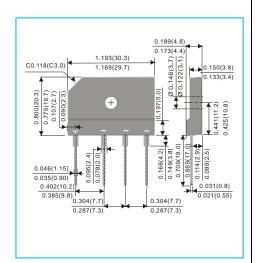
MECHANICAL DATA

· Case: KBJ

• Terminals: Leads solderable per MIL-STD-750, Method 2026

Polarity: As marked on bodyMounting torque: 8.5 inch-lbs. Max.

• Weight: 6.96g



MAXIMUM RATINGS AND ELECTRICAL CHARACTERISTICS

Rating at 25°Cambient temperature unless otherwise specified.

PARAMETER		SYMBOL	KBJ 2504	KBJ 2506	KBJ 2508	KBJ 2510	UNIT
Maximum repetitive peak reverse voltage		VRRM	400	600	800	1000	V
Maximum RMS voltage		V _{RMS}	280	420	560	700	V
Maximum DC blocking voltage		VDC	400	600	800	1000	V
Maximum average forward rectified current		I _{F(AV)}		Α			
Peak forward surge current, 8.3 ms single half sine-wave		FSM		А			
Rating of fusing (t<8.3ms)(Note 1)		l ² t	508				A ² s
Maximum instantaneous forv voltage per diode	vard I _F = 12.5 A I _F = 25 A	VF			1 .1		V
Maximum reverse current @ rated V _R	T _J =25°C T _J =125°C	I R	5 500				μA
Typical junction capacitance (Note 2)		Сı		pF			
Typical thermal resistance	(Note 3) (Note 4)	Re ja Re jc			.0		°C/W
Operating junction temperature range		TJ		°C			
Storage temperature range		Тѕтс		°C			

Note 1: Non-repetitive, for t > 1 ms and < 8.3 ms.

Note 2: Measured at 1MHz and applied Reverse bias of 4V DC

Note 3: Products installed on the PCB, Without heatsink ${\scriptstyle \circ}$

Note 4: Products installed on aluminum plate heatsink •





TYPICAL CHARACTERISTIC CURVES

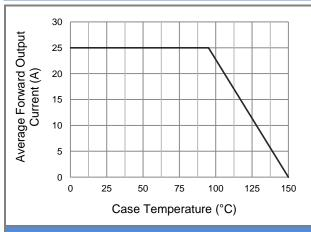


Fig.1 Forward Current Derating Curve

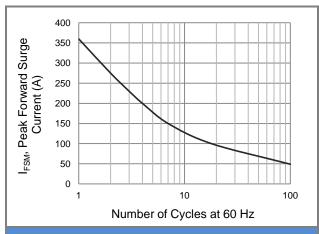


Fig.2 Maximum Forward Surge Current

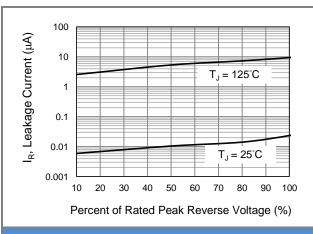


Fig.3 Typical Reverse Characteristics

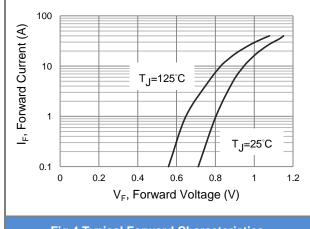


Fig.4 Typical Forward Characteristics

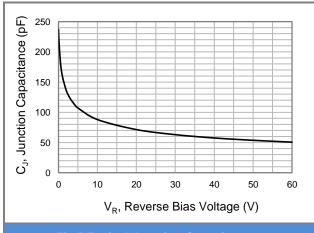


Fig.5 Typical Junction Capacitance

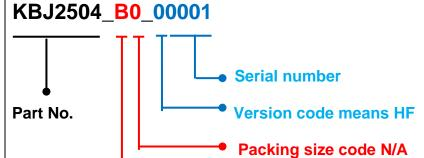




Part No_packing code_Version

KBJ2504_B0_00001 KBJ2504_B0_10001

For example:



	Version Code XXXXX					
Packing type	I st Code	Packing size code	2 st Code	HF or RoHS	I st Code	2 st ~5 st Code
Tape and Ammunition Box (T/B)	Α	N/A	0	HF	0	serial number
Tape and Reel (T/R)	R	7"	1	RoHS	1	serial number
Bulk Packing (B/P)	В	13"	2			
Tube Packing (T/P)	Т	26mm	X			
Tape and Reel (Right Oriented) (TRR)	S	52mm	Y			
Tape and Reel (Left Oriented) (TRL)	L	PANASERT T/B CATHODE UP (PBCU)	U			
FORMING	F	PANASERT T/B CATHODE DOWN (PBCD)	D			

Packing type means B/P





Disclaimer

- Reproducing and modifying information of the document is prohibited without permission from Panjit International Inc..
- Panjit International Inc. reserves the rights to make changes of the content herein the document anytime without notification. Please refer to our website for the latest document.
- Panjit International Inc. disclaims any and all liability arising out of the application or use of any product including damages incidentally and consequentially occurred.
- Panjit International Inc. does not assume any and all implied warranties, including warranties of fitness for particular purpose, non-infringement and merchantability.
- Applications shown on the herein document are examples of standard use and operation. Customers are
 responsible in comprehending the suitable use in particular applications. Panjit International Inc. makes no
 representation or warranty that such applications will be suitable for the specified use without further testing or
 modification.
- The products shown herein are not designed and authorized for equipments requiring high level of reliability or relating to human life and for any applications concerning life-saving or life-sustaining, such as medical instruments, transportation equipment, aerospace machinery et cetera. Customers using or selling these products for use in such applications do so at their own risk and agree to fully indemnify Panjit International Inc. for any damages resulting from such improper use or sale.
- Since Panjit uses lot number as the tracking base, please provide the lot number for tracking when complaining.

December 14,2017-REV.09

X-ON Electronics

Largest Supplier of Electrical and Electronic Components

Click to view similar products for Bridge Rectifiers category:

Click to view products by Panjit manufacturer:

Other Similar products are found below:

G3SBA60-E351 GBJ1504-BP GBU10B-BP GBU15J-BP GBU15K-BP GBU4A-BP GBU4D-BP GBU6B-E3/45 GSIB680-E3/45 DB101-BP DF10SA-E345 RMB2S RCG APT30DF100HJ APT60DF20HJ B2S-E3/80 BU1506-E351 BU15085S-E345 BU1508-E3/45 BU1510-E3/45 RS404GL-BP RS405GL-BP G3SBA20-E3/51 G5SBA20-E3/51 G5SBA60-E3/51 GBJ1502-BP GBL02-E351 GBL10-E3/45 GBU10J-BP GBU4J-BP GBU4K-BP GBU8B-E3/45 GBU8D-BP GBU8J-BP GSIB1520-E3/45 MB1510 MB352W MB6M-G B2M-E3/45 B40C7000A B500C7000A MP5010W-BP MP501W-BP MP502-BP BR1005-BP BR101-BP BU1006-E3/45 BU12065S-E3/45 BU1508-E3/51 BU2006-E3/45 BU2008-E3/45