

COMPOSITE FORMING SMD INDUCTORS

CETC0530B TYPE

■Features

- RoHS compliant* and halogen free**
- Iowest DCR/uH,in this package size.
- High saturation current
- Frequency range up to 3.0MHZ.
- Ultra low buzz noise,due to composite construction.



■ Applications

- Notebook/Desktop/Server applications.
- low profile,high current power supplies.
- Battery powered devices.
- DC/DC converters.

■Product identification

① Product Code

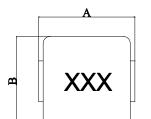
② Size: L×W (mm)

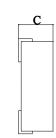
③ Inductance Value

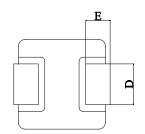
4 Tolerance: J±5%, K±10%, L±15%, M±20%, P± 25%, N±30%

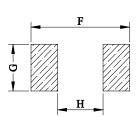
(5) Category

■ Product Dimensions [unit: mn









■ Recommended Layout [unit: mm]

型号	A	В	С	D	E	F	G	Н
CETC 0530	5.45 ± 0.35	5.18± 0.25	3.0Max	2.2 ± 0.3	1.2 ± 0.3	5.99	2.5	2.5

■ Specification table

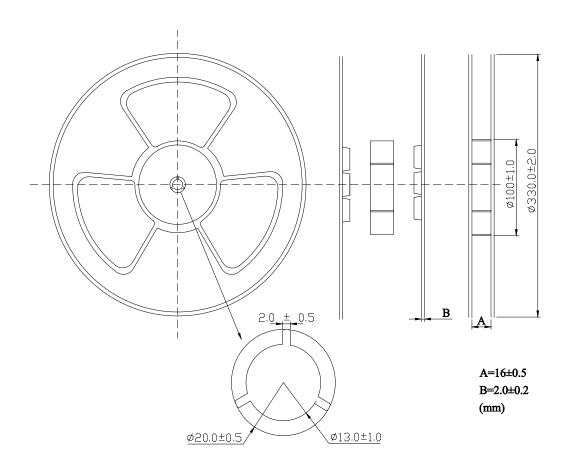
CETC0530-B series

DAI	100KHz 0.25V	D.C.R (mΩ)		Heat Rating Current	Saturation Current	
P/N	L0(μH) ±20% '@0A	Typical	Max	ldc (Amp) Typical	Isat (Amp) Typical	
CETC 0530-R20 M-B	0.2	3.7	4.10	15	30	
CETC 0530-R47 M-B	0.47	6.7	7.1	12	18	
CETC 0530-R68 M-B	0.68	8	8.8	10	15	
CETC 0530-1R0 M-B	1.0	11.5	12.65	10	12	
CETC 0530-1R5 M-B	1.5	20	25	8	10	
CETC 0530-2R2 M-B	2.2	25	29	6	9	
CETC 0530-3R3 M-B	3.3	32	38	5	7	
CETC 0530-4R7 M-B	4.7	49	54	4.5	6	
CETC 0530-6R8 M-B	6.8	60	70	3.5	5	
CETC 0530-100 M-B	10	110	121	3	4.5	
CETC 0530-150 M-B	15	140	154	2.5	3	

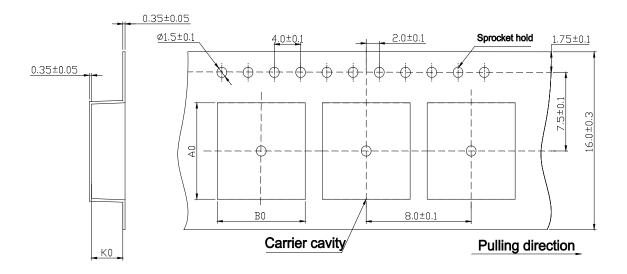
- All test data is referenced to 25°C ambient
- DC current (Isat) that will cause Lo to drop approximately 20%
- Operating temperature Range: -40°C to +125°C
- The part temperature (ambient + temp rise) should not exceed 125°C under the worst operating conditions. Circuit design, component placement, PWB trace size and thickness, airflow and other cooling provisions all affect the part temperature. Part temperature should be verified in the end application.

■Packaging

1) Reel dimensions

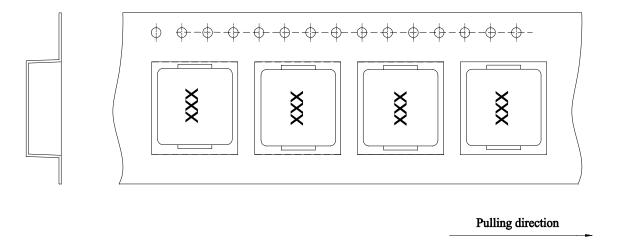


2) Tape packaging dimensions



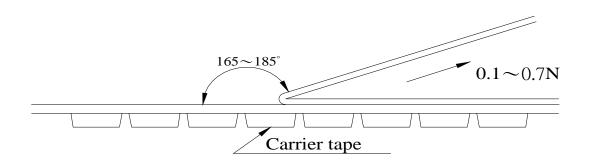
Di	Dimensions Code (mm)					
A0	В0	K0				
5.8±0.1	5.58±0.1	3.2±0.1				

3) Tape Direction



4) Peel force of top cover tape

The peel speed shall be about 300 mm/minute
The peel force of top cover tape shall be between 0.1 to 1.3N



Numbers of taping: 1500 pieces / reel.

Reminders

Please pay sufficient attention to the warnings for safe designing when using these products.

- The storage period is less than 12 months. Be sure to follow the storage conditions (Temperature: 5 to 40°C, Humidity:10 to 75% RHor less).
 - If the storage period elapses, the soldering of the terminal electrodes may deteriorate.
- * Do not use or store in locations where there are conditions such as gas corrosion (salt, acid, alkali, etc.).
- Before soldering, be sure to preheat components.
 The preheating temperature should be set so that the temperature difference between the solder temperature and chip temperaturedoes not exceed 150°C.
- Soldering corrections after mounting should be within the range of the conditions determined in the specifications.
 - If overheated, a short circuit, performance deterioration, or lifespan shortening may occur.
- * Self heating (temperature increase) occurs when the power is turned ON, so the tolerance should be sufficient for the set thermaldesign.
- ※ Do not expose the products to magnets or magnetic fields.
- ※ Do not use for a purpose outside of the contents regulated in the delivery specifications.

X-ON Electronics

Largest Supplier of Electrical and Electronic Components

Click to view similar products for Fixed Inductors category:

Click to view products by CETC manufacturer:

Other Similar products are found below:

MLZ1608M6R8WTD25 MLZ1608N6R8LT000 MLZ1608N3R3LTD25 MLZ1608N3R3LTD00 MLZ1608N150LT000 MLZ1608N150WTD05 MLZ1608M3R3WTD25 MLZ1608M3R3WT000 MLZ1608M150WT000 MLZ1608A1R5WT000 MLZ1608N1R5LT000 B82432C1333K000 PCMB053T-1R0MS PCMB053T-1R5MS PCMB104T-1R5MS CR32NP-100KC CR32NP-151KC CR32NP-180KC CR32NP-181KC CR32NP-1R5MC CR32NP-390KC CR32NP-390KC CR32NP-389MC CR32NP-680KC CR32NP-820KC CR32NP-8R2MC CR43NP-390KC CR43NP-560KC CR43NP-680KC CR54NP-181KC CR54NP-470LC CR54NP-820KC CR54NP-8R5MC MGDQ4-00004-P MGDU1-00016-P MHL1ECTTP18NJ MHL1JCTTD12NJ PE-51506NL PE-53601NL PE-53630NL PE-53824SNLT PE-62892NL PE-92100NL PG0434.801NLT PG0936.113NLT PM06-2N7 PM06-39NJ HC2LP-R47-R HC2-R47-R HC3-2R2-R HC8-1R2-R