

Accessories Multimode Relay MT

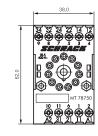
- Snap-on mounting on DIN-rail
- Screw mounting
- **■** Pozidrive screws with rising clamp terminals
- Logical layout of input-/output connections
- **■** White marking area

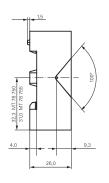


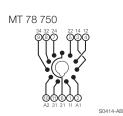
MT DIN-rail sockets with screw-type terminals

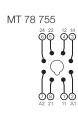
MT 78 750 MT3 DIN-rail socket with screw-type terminals, 11-pin MT 78 755 MT2 DIN-rail socket with screw-type terminals, 8-pin











S0414-AC


o¥ c**¶**us

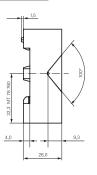
MT78 760

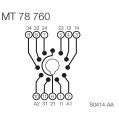
MT3 DIN-rail socket with screw-type terminals, 11-pin

S0311-BA










MT 78 740 MT 78 745

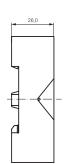
c**Al**us

MT3 DIN-rail socket with screw-type terminals, 11-pin MT2 DIN-rail socket with screw-type terminals, 8-pin









S0366-A

Socket system MT 78 740 and MT 78 745

- 8/11 pin socket for MT2 / MT3
- Double A2 screw for simple further connection of coil supply



Accessories Multimode Relay MT (Continued)

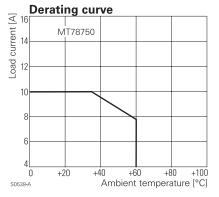
Approvals	
VDE Cert. No. 40009096, cULus E135149	

Technical data M	T78 750/755/760/740/745
Rated voltage/Max. switching voltage A	C 240/400 VAC
Rated current	10 A
Dielectric strength	
coil-contact circuit	2500 V _{rms}
open contact circuit	1500 V _{rms}
adjacent contact circuit	2500 V _{rms}
Clearance / creepage coil-contact circui	t ≥ 2.8/4 mm
Material group of insulation parts	Illa
Insulation to IEC 60664-1	
Type of insulation coil-contact circuit	basic
open contact circu	it functional
adjacent contact c	ircuits basic
Rated insulation voltage	250 V
Pollution degree	2
Rated voltage system	230/400 V
Overvoltage category	III

Material compliance: EU RoHS/ELV, China RoHS, REACH, Halogen content refer to the Product Compliance Support Center at

www.te.com/c	www.te.com/customersupport/rohssupportcenter		
Ambient temperature range	-20+80°C		
Terminals	screw		
Terminal screw torque acc. IEC 61984	0.5 Nm		
max.	0.7 Nm		
Wire strip length	9 mm		
Wire cross section			
single wire	2 x 2.5 mm ²		
fine wire	2 x 2.5 mm ²		
with bootlace crimp (DIN 46228/1)	DIN 46228/1) 2 x 1.5 mm ²		
Insertion cycles	A (10)		
Max. Insertion Force total	100 N		
Mounting distance	≥ 0 mm, dense packing		
Weight			
MT 78 750/760	54 g		
MT 78 755	47 g		
MT 78 740	62 g		
MT 78 745	56 g		
Packaging unit	25 pcs		

DIN-rail sockets with screw-type terminals		
Type		Part Number
MT 78 750	DIN-rail socket with screw-type	1415035-1
	terminals, 11-pin	
MT 78 755	DIN-rail socket with screw-type	3-1415035-1
	terminals, 8-pin	
MT 78 760	DIN-rail socket with screw-type	8-1415034-1
	terminals, 11-pin	
MT 78 740	DIN-rail socket with screw-type	8-1393163-3
	terminals, 11-pin	
MT 78 745	DIN-rail socket with screw-type	8-1393163-4



Accessories for MT 78 750, MT 78 755, MT 78 760, MT 78 740, MT 78 745

Type		Part Number
MT 28 800	Metal retaining clip MT	8-1393163-0

LED and Protection modules for MT 78 740, MT 78 745		
Type		Part Number
MTM TO 0A0	Protection diode 1N4007 (A1+, A2-)	7-1393163-6
MTM U0 730	RC-network 110230 VAC	7-1393163-8
MTM L0 024	red LED 24 VAC / VDC	7-1393163-4



Function modules for MT 78 740, MT 78 745		
Type	Part Number	
MTM Z0 W00 Delay ON	7-1393163-9	
MTM F0 W00 Multifunction	7-1393163-3	






Technical data - Fu	nction modules
Nominal voltage	24240 VDC / VAC
Mains frequency	4863 Hz
Precision of time setting	+ 0.5 %
Readiness for repetition	≤ 0.5 % or 5 ms
Influence of temperature	≤ 0.1 %/°C
Time range switchable	0.05s240h in 8 ranges
Material compliance: EU	RoHS/ELV, China RoHS, REACH, Halogen content
	refer to the Product Compliance Support Center at
	www.te.com/customersupport/rohssupportcenter
Ambient temperature ran	ige -25+55°C

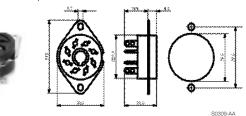


Accessories Multimode Relay MT (Continued)

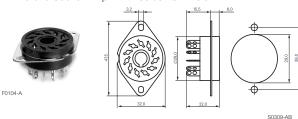


MT Sockets for PCB and with solder terminals MT 78 602/603/612/613

MT 78 612 Socket 8-pin with solder terminals

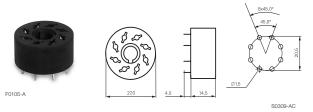


MT 78 613 Socket 11-pin with solder terminals

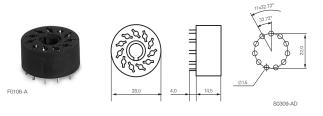


MT Sockets for PCB and with solder terminals MT 78 602/603/612/613 (continued)

MT 78 602 Socket 8-pin with PCB terminals



MT 78 603 Socket 11-pin with PCB terminals



Technical data MT7	78 602/603/612/613
Rated voltage/Max. switching voltage AC	240/400 VAC
Rated current	10 A
Dielectric strength	
coil-contact circuit	2500 V _{rms}
open contact circuit	1500 V _{rms}
adjacent contact circuits	2500 V _{rms}
Clearance / creepage coil-contact circuit	≥ 2.8/4 mm
Material group of insulation parts	Illa
Insulation to IEC 60664-1	
Type of insulation coil-contact circuit	basic
open contact circuit	functional
adjacent contact circuits	s basic
Rated insulation voltage	250 V
Pollution degree	2
Rated voltage system	230/400 V
Overvoltage category	III
Material compliance: EU RoHS/ELV, China Re	oHS, REACH, Halogen content

Material compliance: EU RoHS/ELV, China RoHS, REACH, Halogen content refer to the Product Compliance Support Center at www.te.com/customersupport/rohssupportcenter

www.tc.com/castomersapport/remssapported		
Ambient temperature range	-40+70°C	
Terminals	pcb, solder terminals	
Insertion cycles	A (10)	
Max. Insertion Force total	100 N	
Mounting distance	≥ 0 mm, dense packing	
Resistance to soldering heat	270°C/10s	
Weight	7 g	
Packaging unit	25 pcs	

Sockets with solder and PCB terminals		
Туре		Part Number
MT 78 612	Socket 8-pin with solder terminals	7-1415043-1
MT 78 613	Socket 11-pin with solder terminals	8-1415043-1
MT 78 602	Socket 8-pin with PCB terminals	9-1415043-1
MT 78 603	Socket 11-pin with PCB terminals	1415044-1

X-ON Electronics

Largest Supplier of Electrical and Electronic Components

Click to view similar products for Relay Sockets & Hardware category:

Click to view products by TE Connectivity manufacturer:

Other Similar products are found below:

7-1393143-3 7-1616347-8 7-1616350-5 8-1616360-0 8-1616360-6 9-1616339-5 9-1616358-1 9-1616359-7 9-1616360-2 PLC-10 PT08QN PT 1/8 D = 3.2 12082001 R99-11 FOR MY(NAMEPLATE) RES100K 1393824-3 13900001 1415526-1 1419106-5 1423683-1 1415037-1 14486001 1423685-1 MS-24H 16-1328 1616339-8 MT78N60 17540001 20584002 20C419 2-1393102-4 2-1419106-9 2-1608090-1 P70A AC100/110 PB-4H 21B212 RSE120027 9-1616337-0 9-1616337-6 9-1616358-3 27E1038 27E448 S82Y-RN 2944533 LMC-1 16-1340 16154040 9P40X1 17891020 17892040