Panel Pilot Compatible Multifunction Graphics Display

FEATURES

- 2.4" colour TFT screen
- · Use Panel Pilot software, to setup and customise the display. Compatible with Windows XP, 2000, Vista and Windows 7 (32-bit)
- · 6 types of meter included free
- · Option to download other types of meter from the Lascar website
- · Programmable with the USB interface
- · Simple panel mounting solution
- Wide operating voltage of 4V 30V d.c.
- Measures voltage from 0 40V d.c.

The SGD 24-M is Panel Pilot compatible graphics display with a 320 x 240 pixel colour display and USB programming interface. Using Panel Pilot for Windows software users are able to choose from an ever increasing number of configurations which can then be customised for their needs. Types of meters available include 4 digit voltmeters, bar-graphs and analogue style meters. Colours, text labels and scaling can be customised by the user using the software.

ORDERING INFORMATION

Standard Display Module

SGD 24-M



Panel or enclosure installation of the display is simple using 4-screw terminals and a panel fixing clip.

SPECIFICATIONS

	Minimum	Typical	Maximum	Unit
Linearity			±1	Count
Sample rate		3		Samples / second
Operating temperature range	0 (+32)		+40 (+104)	°C(°F)
Supply voltage	4		30	V d.c.
Measurement voltage (single ended only)*	0		40	V d.c.
Supply current @ 5V			95	mA

^{*} The SGD 24-M uses a programmable gain amplifier. The maximum signal voltage is defined in the software at the time of setup up to an absolute maximum of 40V d.c. Exceeding the maximum voltage specified in the software may result in permanent damage to the meter.

SCREW TERMINAL FUNCTIONS

V+ Positive power supply input (4V - 30V d.c.)

0٧ OV power supply input

IN1 Analogue voltage input 1 (maximum of 40V d.c.) IN2 Analogue voltage input 2 (maximum of 40V d.c.)

Panel Pilot Compatible Multifunction Graphics Display

HARDWARE

Voltage Input

The SGD 24-M features 2 voltage inputs. Both inputs are fitted with a Programmable Gain Amplifier (PGA), which automatically selects the best input voltage range to give the highest resolution. The voltage range is extrapolated from the values entered in the Panel Pilot software. The maximum voltage input is 40V d.c.

Display

The display is a 2.4" TFT panel, with a resolution of 320 x 240 pixels and a 16-bit colour depth. Any graphics that are uploaded to the meter are automatically converted to this specification.

Panel Mounting

The SGD 24-M can be fitted into panels of up to 3mm deep. A silicone seal is included, to improve fitting on thin panels, however the maximum panel thinkness is reduced to 2mm when fitted. Panel cut-out is 74 x 46mm.

NOTE: When correctly mounted the display is NOT protected against moisture or dust.

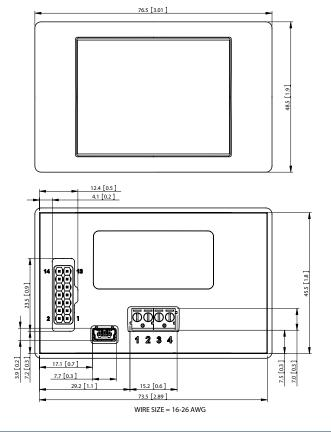
Advanced Connector

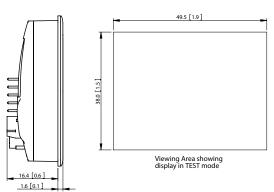
A 16-way pin header is fitted to the rear of the SGD 24-M for expansion and advanced interface options. These include alarm outputs, I2C and SPI inputs, that will be implemented in future applications.

DIMENSIONS

All dimensions in mm (inches)

DIMENSIONS All dimensions in mm (inches)



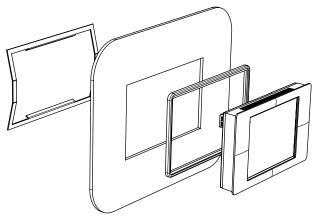


Panel Cut-out: 74 x 46mm

www.lascarelectronics.com

Panel Pilot Compatible Multifunction Graphics Display

MOUNTING METHOD



PANEL PILOT SOFTWARE

Lascar's Panel Pilot software is available free of charge with each display. Easy to install and use, the control software runs under Windows 2000, XP (Home and Professional Editions), Vista (32-bit) and Windows 7. The software is used to setup the appearance and operation of the meter and then upload these settings to the meter.

6 types of meter are supplied with the software. Additional meters will be made available via the Lascar Electronics website, in the future.

The software allows the following parameters to be configured:

- · Meter type
- Text labels (including units and graph labels)
- Background, graph segment and text colours
- Input scaling / calibration (at two points)
- Splashscreen image selection (to display a user image, such as a logo, when the meter is powered up)

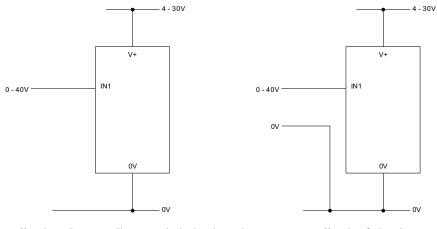


www.lascarelectronics.com



Panel Pilot Compatible Multifunction Graphics Display

VARIOUS OPERATING MODES



Measuring a voltage source with a common signal and supply ground

Measuring a floating voltage source



X-ON Electronics

Largest Supplier of Electrical and Electronic Components

Click to view similar products for Digital Panel Meters category:

Click to view products by Lascar manufacturer:

Other Similar products are found below:

M00558-00 01.098.1658.1 70.360.4828.0 72331-00 85310-25 86427-26 86642-00 87268-13 87316-00 87719-26 98107-56 HB8260-R36-90 DMS-20ACV-3-R-C EM11DINAV81XR1X 25.325.3253.1 25.325.4253.1 25.330.0453.1 25.350.0553.0 20046-20 20182-23 AP1020 AP1021 25.320.5053.0 25.350.3453.1 25.394.3653.1 25.521.3253.0 28006-01 04.630.1080.0 20078-20 EM11DINAV81XO1X 85874-26 87166-00 87895-00 28000-03 K3GN-NDT1-FLK 24VDC 82322K-11 86641-00 87004-00 MV15-DC-20V-110V-CU HB8260R4890 20125-21 86640-00 2CMA100166R1000 N27D 00M0 DMG 100 DMG 110 DMG 800 L01 DMK 01 DMK 01 R1 DMK 11