

## **INNOVATION SERIES** Linear LED Light Modules

# 





#### **Overview**

Heatron's Innovation Series LED Modules provide luminaire manufacturers with the key components needed to move LED lighting projects from concept to production. The LED modules were built for design engineers looking for an easy way to prototype new fixture designs. An off-the-shelf platform, these modules move seamlessly from prototype to final design. Innovation Modules are centered on Cree XPG and XTE LEDs. Custom configurations are available for OEM's who prefer other LED packages, flux bins, color temperatures or CRI.

H5623.3 Rev

Linear Innovation Series LED Modules are available in three sizes with two, three, or six LED arrays.

Also see our Round Innovation Series LED Modules, available in three versions with three or seven LED arrays.

Innovation Series modules come with easy-to-use connectors, enabling quick prototyping of various light engines.

#### Transforming Your Vision into Higher Performance Solutions





## **Linear LED Light Modules**

#### **Key Features**

- Luminous efficacy of up to 78 lm/W
- Available in 3000 K
- CRI 80
- Peel and stick thermal interface for easy integration into OEM light fixtures
- Environmentally green: Mercury and UV Free
- 5 year warranty

#### **Fixture Types**

- Sconce
- Linear
- Accent
- Step
- Cove
- Under cabinet task

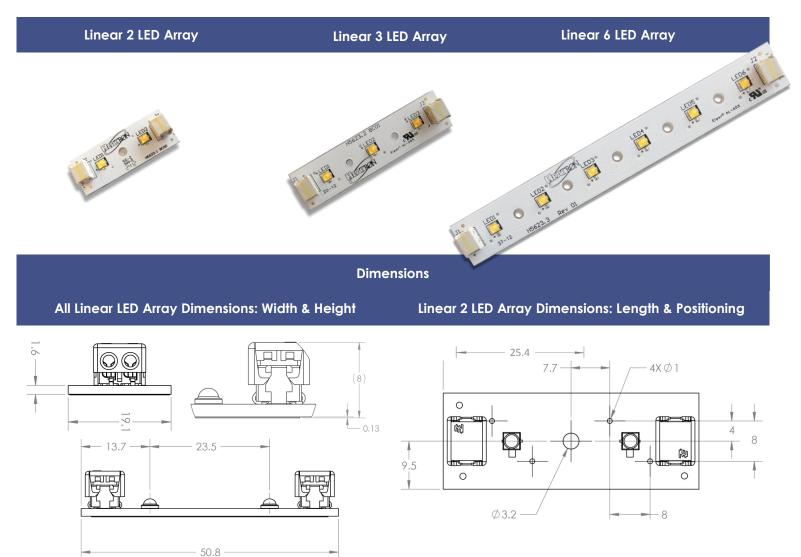
|                       | Optical Charact                            | teristics Tj = 85°C                     |                               |             |
|-----------------------|--|---|-------------------------------|-------------|
| Part Number           | Lumen <sup>(1)</sup> Values<br>If @ 700 mA | Lumen <sup>(1)</sup> Values<br>If @1.5A | Color Temperature<br>(Kelvin) | CRI Minimum |
| JDHT-LMC02-XPG-WW-094 | 300  | 530                                     | 3000                          | 80          |
| JDHT-LMC03-XPG-WW-094 | 450  | 810                                     | 3000                          | 80          |
| JDHT-LMC06-XPG-WW-094 | 900  | 1600                                    | 3000                          | 80          |
| JDHT-LMC02-XTE-WW-094 | 320  | 550                                     | 3000                          | 80          |
| JDHT-LMC03-XTE-WW-094 | 500  | 860                                     | 3000                          | 80          |
| JDHT-LMC06-XTE-WW-094 | 1000                                       | 1700                                    | 3000                          | 80          |
|                       |  |   |                               |             |

<sup>1</sup>Values are nominal. Flux values measured without optics.

|                       |        |                | Electrica  | ıl Cha | racterist            | ics Tj = 85°( | C             |                  |   |  |
|-----------------------|--------|----------------|------------|--------|----------------------|---------------|---------------|------------------|---|--|
| Part Number           |        |                | Vf         |        | Forward Current      |               | Input Power   |                  |   |  |
|                       |        |                | Nominal    | ľ      | Max                  | Nominal       | Max           | Nominal          | Max   |  |
| JDHT-LMC02-XPG-WW-094 |        | -094           | 5.8 V      | 6      | 5.2 V                | 700 mA        | 1.5 A         | 4.0 W            | 9.2 W   |  |
| JDHT-LMC03-XPG-WW-094 |        | -094           | 8.65 V     | 9.     | 9.24 V 700 mA        |               | 1.5 A         | 6.0 W            | 13.9 W  |  |
| JDHT-LMC06-XPG-WW-094 |        | -094           | 17.3 V     | 18     | 8.5 V                | 700 mA        | 1.5 A         | 12.1 W           | 27.7 W  |  |
| JDHT-LMC02-XTE-WW-094 |        | -094           | 6.1 V      | 6      | .8 V                 | 700 mA        | 1.5 A         | 4.3 W            | 10.1 W  |  |
| JDHT-LMC03-XTE-WW-094 |        | -094           | 9.14 V     | 10     | ).12 V               | 700 mA        | 1.5 A         | 6.4 W            | 15.2 W  |  |
| JDHT-LMC06-XTE-WW-094 |        | -094           | 18.3 V     | 20     | 0.3 V                | 700 mA        | 1.5 A         | 12.8 W           | 30.4 W  |  |
|                       |        |                | O          | rderin | g Inform             | ation         |               |                  |   |  |
|                       |        |                | Example:   | JDHT-  | -LMC02-X             | XPG-WW-0      | 94            |                  |   |  |
| Internal              | Series | LED Quantity   | ntity LED  |        | Color<br>Temperature |               | Min. Flux Bin |                  | Optics<br>C_B   |  |
| JDHT                  | LMC    | 02<br>03<br>06 | XTE<br>XPG |        | ww                   | = 3000        | 094           | N = Nc<br>M = Mc | Blank = no optics<br>N = Narrow 10°<br>M = Medium 30°<br>W = Wide 40° |  |

Contact Heatron LED Integration for alternative Innovations Series product configurations in LEDs, flux, CCT and CRI

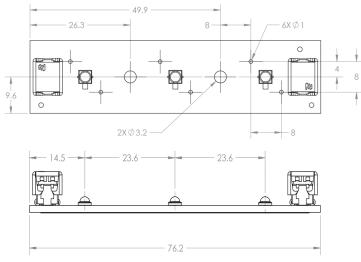
### **Linear LED Light Modules**

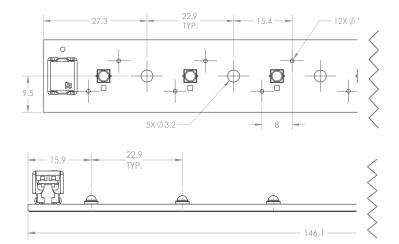


Dimensions

#### Linear 3 LED Array Dimensions: Length & Positioning


Linear 6 LED Array Dimensions: Length & Positioning





All dimensions are in millimeters.

Innovation Series LED Modules are high output arrays; use with constant current driver and heat sink capable of dissipating 10 Watts for Linear 2 LED Arrays, 15 Watts for Linear 3 LED Array and 30 Watts for Linear 6 LED Array. Contact Heatron for list of compatible LED drivers.





#### **About Heatron LED Integration**

Heatron LED Integration helps OEMs reduce costs, speed time to market and ensure superior quality and performance. Heatron LED Integration leverages the engineering disciplines of optical, electrical and mechanical design, with expertise in thermal management.

Offering various levels of integration ranging from design and manufacture of component level LED light engines to turnkey lighting solutions, Heatron designs for a broad range of uses, including indoor, outdoor, commercial, industrial, healthcare and transportation lighting applications.

Heatron, Inc. – Transforming Your Vision into Higher Performance Solutions. For more information about Heatron LED Integration, its products, services and manufacturing, visit www.heatron.com

3000 Wilson Avenue Leavenworth, KS 66048-4637 USA 877.553.9070 P: 1.913.651.4420 • F: 1.913.651.5352 www.heatron.com • heatron1@heatron.com ISO 9001 • Registered by Underwriters Laboratories, Inc.

