

# Vishay Semiconductors

# **Small Signal Schottky Diode**



### **MECHANICAL DATA**

Case: SOD-323

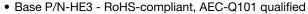
Weight: approx. 4.3 mg
Packaging codes/options:

18/10K per 13" reel (8 mm tape), 10K/box 08/3K per 7" reel (8 mm tape), 15K/box

#### **FEATURES**

- Schottky diode for high-speed switching
- Circuit protection
- Voltage clamping
- · High-level detecting and mixing
- AEC-Q101 qualified available





 Material categorization: for definitions of compliance please see <a href="https://www.vishav.com/doc?99912">www.vishav.com/doc?99912</a>





ROHS

PARTS TABLE					
PART	PART ORDERING CODE		TYPE MARKING	REMARKS	
BAS170WS	BAS170WS-E3-08 or BAS170WS-E3-18	Single diode	73	Tape and reel	
BASTTOWS	BAS170WS-HE3-08 or BAS170WS-HE3-18	Sirigle diode	73		

<b>ABSOLUTE MAXIMUM RATINGS</b> (T <sub>amb</sub> = 25 °C, unless otherwise specified)					
PARAMETER	TEST CONDITION	SYMBOL	VALUE	UNIT	
Repetitive peak reverse voltage		V <sub>RRM</sub>	70	V	
Forward continuous current		I <sub>F</sub>	70	mA	
Surge forward current	t <sub>p</sub> < 1 s	I <sub>FSM</sub>	600	mA	
Power dissipation (1)		P <sub>tot</sub>	200	mW	

#### Note

<sup>(1)</sup> Valid provided that electrodes are kept at ambient temperature

THERMAL CHARACTERISTICS (T <sub>amb</sub> = 25 °C, unless otherwise specified)					
PARAMETER	TEST CONDITION	SYMBOL	VALUE	UNIT	
Thermal resistance junction to ambient air (1)		R <sub>thJA</sub>	650	K/W	
Junction temperature		Tj	125	°C	
Operating temperature range		T <sub>op</sub>	-55 to +125	°C	
Storage temperature range		T <sub>stg</sub>	-65 to +150	°C	

### Note

<sup>(1)</sup> Valid provided that electrodes are kept at ambient temperature

<b>ELECTRICAL CHARACTERISTICS</b> (T <sub>amb</sub> = 25 °C, unless otherwise specified)						
PARAMETER	TEST CONDITION	SYMBOL	MIN.	TYP.	MAX.	UNIT
Reverse breakdown voltage	I <sub>R</sub> = 10 μA (pulsed)	V <sub>(BR)</sub>	70			V
Laslana aumant	V <sub>R</sub> = 50 V	I <sub>R</sub>			0.1	μA
Leakage current	V <sub>R</sub> = 70 V	I <sub>R</sub>			10	μΑ
Famous vallesse	I <sub>F</sub> = 1 mA	V <sub>F</sub>		375	410	mV
Forward voltage	I <sub>F</sub> = 10 mA	V <sub>F</sub>		705	750	mV
Forward voltage (1)	I <sub>F</sub> = 15 mA	V <sub>F</sub>		880	1000	mV
Diode capacitance	$V_R = 0 V, f = 1 MHz$	C <sub>D</sub>		1.5	2	pF
Differential forward resistance	$I_F = 5 \text{ mA}, f = 10 \text{ kHz}$	r <sub>f</sub>		34		Ω

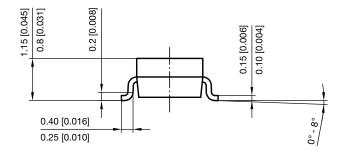
#### Note

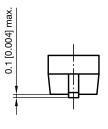
 $^{(1)} \quad \text{Pulse test; } t_p \leq 300 \; \mu\text{s}$ 

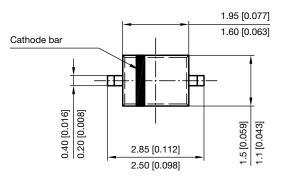
ARE SUBJECT TO SPECIFIC DISCLAIMERS, SET FORTH AT www.vishav.com/doc?91000

# Vishay Semiconductors

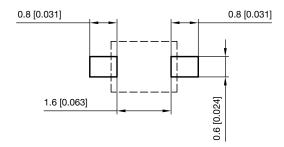
## PACKAGE DIMENSIONS in millimeters (inches): SOD-323







#### Footprint recommendation:



Document no.: S8-V-3910.02-001 (4) Created - Date: 24.August.2004 Rev. 6 - Date: 23.Sept.2016



## **Legal Disclaimer Notice**

Vishay

## **Disclaimer**

ALL PRODUCT, PRODUCT SPECIFICATIONS AND DATA ARE SUBJECT TO CHANGE WITHOUT NOTICE TO IMPROVE RELIABILITY, FUNCTION OR DESIGN OR OTHERWISE.

Vishay Intertechnology, Inc., its affiliates, agents, and employees, and all persons acting on its or their behalf (collectively, "Vishay"), disclaim any and all liability for any errors, inaccuracies or incompleteness contained in any datasheet or in any other disclosure relating to any product.

Vishay makes no warranty, representation or guarantee regarding the suitability of the products for any particular purpose or the continuing production of any product. To the maximum extent permitted by applicable law, Vishay disclaims (i) any and all liability arising out of the application or use of any product, (ii) any and all liability, including without limitation special, consequential or incidental damages, and (iii) any and all implied warranties, including warranties of fitness for particular purpose, non-infringement and merchantability.

Statements regarding the suitability of products for certain types of applications are based on Vishay's knowledge of typical requirements that are often placed on Vishay products in generic applications. Such statements are not binding statements about the suitability of products for a particular application. It is the customer's responsibility to validate that a particular product with the properties described in the product specification is suitable for use in a particular application. Parameters provided in datasheets and / or specifications may vary in different applications and performance may vary over time. All operating parameters, including typical parameters, must be validated for each customer application by the customer's technical experts. Product specifications do not expand or otherwise modify Vishay's terms and conditions of purchase, including but not limited to the warranty expressed therein.

Except as expressly indicated in writing, Vishay products are not designed for use in medical, life-saving, or life-sustaining applications or for any other application in which the failure of the Vishay product could result in personal injury or death. Customers using or selling Vishay products not expressly indicated for use in such applications do so at their own risk. Please contact authorized Vishay personnel to obtain written terms and conditions regarding products designed for such applications.

No license, express or implied, by estoppel or otherwise, to any intellectual property rights is granted by this document or by any conduct of Vishay. Product names and markings noted herein may be trademarks of their respective owners.