## **Oven Controlled Crystal Oscillators**

AOCTQ5







### **FEATURES:**

- 36.1x 27.1 x 12.1mm Leaded- RoHS Compliant Package
- SC-Cut, High "Q" resonator based design
- Either CMOS or Sinewave output
- Tight frequency stability:
  - ± 3 ppb accuracy over -40°C to +85°C temperature range
  - ± 5 ppb accuracy over -55°C to +85°C temperature range
- Excellent close-in phase noise (-145 dBc/Hz max. @1kHz offset; 10MHz carrier)
- Ideal for Low-g-Sensitivity Designs (0.3 ppb/g maximum)

## **APPLICATIONS:**

- COTS Military & Industrial Radios & Timing Circuits
- Cellular Infrastructure
- Radar Systems
- Test & Measurement Equipment
- GPS Tracking with precision hold-over accuracy
- WiMax / WLAN

## STANDARD SPECIFICATIONS:

Parameters	Min.	Typ.	Max.	Units	Notes
RF Output					
Frequency		10.00		MHz	
Supply Voltage (Vdd)		5		Vdc	
			5	W	During Warming-up
Power Consumption			1.6	W	Steady-State @ +25°C & under still air
Waveform		Sinewave			
Output Level	+7		+14	dBm	
Harmonics			-35	dBc	
Spurious			-70	dBc	
Output Load		50		Ω	
Waveform		HCMOS			
$ m V_{OH}$	2.4			V	With Load -15nE
$ m V_{OL}$			0.4	V	With Load =15pF
Duty Cycle	45		55	%	$@(V_{OH}-V_{OL})/2$
Rise/Fall Time			6	ns	With Load =15pF
Output Load			15	pF	
Storage Temperature Range	-55		+125	°C	
<b>Initial Frequency Tolerance</b>			±10	ppb	At shipment, nominal EFC
Short-term Stability (1 sec)			5 x 10 <sup>-11</sup>		Test after 15 minutes
Warm-up Time			10	Minutes	@+25°C, with-in ±5ppb of final frequency
G-Sensitivity			0.3	ppb/g	
Frequency Stability vs. Temp.					Available Options
-40° C to +85°C			±3	ppb	Option "I3"
-40° C to +83°C			±5	ppb	Option "I5"
-55° C to +85°C			±5	ppb	Option "M5"
			±10	ppb	Option "M10"
Frequency Stability vs. Supply Voltage (Vdd ± 5%)			±3	ppb	
Frequency Stability vs. Load Variation (Load ± 5%)			±3	ppb	
Aging					
Per Day			±0.5	ppb	After 30 days in operation
Per Year			±50	ppb	



# **Oven Controlled Crystal Oscillators**










## > STANDARD SPECIFICATIONS:

Parameters	Min.	Тур.	Max.	Units	Notes
Phase Noise (10MHz Carrier) @ +25°C					
@ 10 Hz offset		-120		dBc/Hz	
@ 100 Hz offset		-140		dBc/Hz	
@ 1,000 Hz offset		-145		dBc/Hz	
@ 10,000 Hz offset		-155		dBc/Hz	
@ 100,000 Hz offset		-160		dBc/Hz	
Electrical Frequency Adjustment					For Voltage Control Option only
Control Voltage Range (Vc)	0		5	Vdc	
Center Control Voltage (Vc)	2.30	2.50	2.70	Vdc	To be with-in ±10 ppb from 10.000MHz (as received)
Frequency Pull Range	±500			ppb	
Frequency Pull Slope	Positive				

#### **Maximum Ratings**

Parameters	Min.	Тур.	Max.	Units	Notes
Supply Voltage (Vdd)	-0.3		15	V	
Control Voltage (Vc)	0		5	V	
ESD, HBM/CDM/MM	3kV/1kV/200V				

## > PART IDENTIFICATION:





## **Oven Controlled Crystal Oscillators**

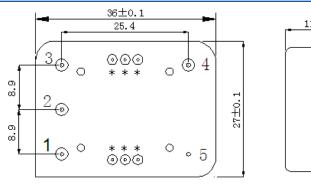
**AOCTQ5** 

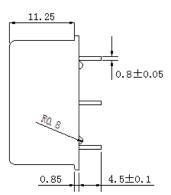






## **OUTLINE DIMENSION:**

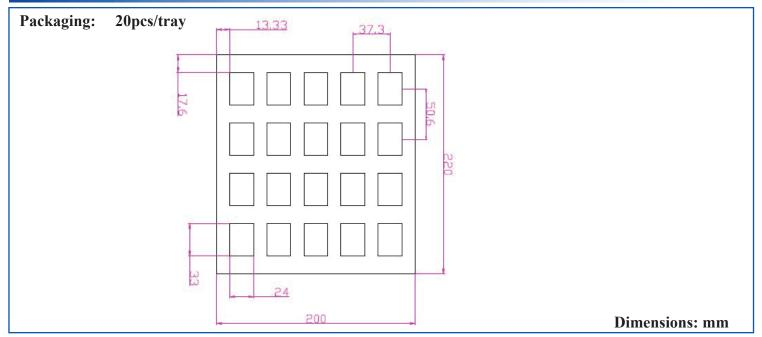




Pin No.		Function			
riii ivo.	Fixed	Voltage Controlled			
1	NC	Control Voltage (Vc)			
2		NC			
3	Po	Power Supply (Vdd)			
4	Output (Fout)				
5	Ground, Case (GND)				
*	For factory test only				

**Dimensions: mm** 

## > TAPE & REEL:



ATTENTION: Abracon Corporation's products are COTS – Commercial-Off-The-Shelf products; suitable for Commercial, Industrial and, where designated, Automotive Applications. Abracon's products are not specifically designed for Military, Aviation, Aerospace, Life-dependant Medical applications or any application requiring high reliability where component failure could result in loss of life and/or property. For applications requiring high reliability and/or presenting an extreme operating environment, written consent and authorization from Abracon Corporation is required. Please contact Abracon Corporation for more information.





## **X-ON Electronics**

Largest Supplier of Electrical and Electronic Components

Click to view similar products for OCXO Oscillators category:

Click to view products by ABRACON manufacturer:

Other Similar products are found below:

AOCTQ5-X-10.000MHz-I5-SW AOCTQ5-V-10.000MHz-I3-SW AOCTQ5-X-10.000MHz-I15-SW AOCTQ5-V-10.000MHz-I5 AOCTQ5-X-10.000MHz-I3-SW AOCTQ5-V-10.000MHz-I5 AOCTQ5-X-10.000MHz-I3-SW AOCTQ5-V-10.000MHz-I15 AOCTQ5-X-10.000MHz-I3-SW AOCTQ5-V-10.000MHz-M10 SIT8102AC12-33E-98.30400Y 8208AI23-33E26.000 ECOC-2522-40.000-3GS AOCJY-12.8000MHZ AOCJY2A-10.000MHz-F-SW AOCJY3B-10.000MHz-E-SW AOCJY4A-10.000MHz-SW AOCJY2A-100.000MHz-E AOCJY3-10.000MHz-E-SW AOCJ409VAUC-20.0000C AOC2012VAJC-12.8000C AOC2012VAJC-25.0000C AOC2012XAJC-10.0000C AOC2012XAJC-12.8000C AOC2012XAJC-19.4400C AOC2012XAJC-25.0000C AOC2522BVAUC-20.0000 AOC2522BVAUC-12.8000 AOCJY-100.000MHZ AOCJY-100.000MHz-E AOCJY-100.000MHz-F AOCJY1-100.000MHz AOCJY1-100.000MHz AOCJY1-100.000MHz AOCJY1-100.000MHz AOCJY-20.000MHz-F AOCJY2-100.000MHz-E-SW AOCJY2-100.000MHz-E-SW AOCJY3B-10.000MHZ-E AOCJY3-100.000MHz-E-SW AOCJY3B-10.000MHz-E AOCJY3B-10.000MHz-E AOCJY3B-10.000MHz-SW AOCJY5-100.000MHz-AOCJY6-10.000MHz-1 AOCJY7TQ-X-100.000MHz-1 AOCJY7TQ-X-100.000MHz-5 AOCJYR-10.000MHz-5 AOCJYR-10.000MHz-M5625LF