

RoHS/RoHS II Compliant

ASVMB

7.0 x 5.0 x 0.85 mm

Moisture Sensitivity Level – MSL 1

FEATURES:

- Low Power Consumption <10mA
- Exceptional Stability +/- 10ppm Over Temp. at -40 to +105°C
- Compact QFN Plastic Packaging

> APPLICATIONS:

- CCD Clock for VTR Camera
- Equipment Connected to PCs
- Low Profile Equipment
- Computers and Peripherals
- Lower Cost Crystal Oscillator Replacement
- Portable Electronics (MP3 Players, Games)
- Consumer Electronics such as TV's, DVR's, etc.
- Vibrant, Shock-Prone & Humid Environments for Industrial Equipment
- Demanding Military & Automotive Electronics

► STANDARD SPECIFICATIONS:

Common Key Electrical Specifications

Parameters	Minimum	Typical	Maximum	Units	Notes
Frequency Range:	1.0		150	MHz	
Operating Temperature:	0		+70	°C	See options
Storage Temperature:	-55		+150	°C	
Overall Frequency Stability*:	-50		+50	ppm	See options
Supply Voltage (Vdd):		$+1.8 \sim +3.3$		V	
Output Load:			15, 25, or 40	pF	Sac antions
Output Load.	10			kΩ	See options
Symmetry:	45		55	%	@1/2Vdd
Startup Time:		1.5	3.0	ms	
Disable Time:		20	100	ns	
Disable Stand-by Current:			15	uA	
Tri-state Function (Stand-by):		"1" (VIH≥0.75*Vdd) or Open: Oscillation			
TH-state Function (Stand-by).	"0" (7	"0" (VIL<0.25*Vdd) : Hi Z			
Aging:	-5.0		+5.0	ppm	First year

Key Electrical Specifications – $V_{dd} = 1.8V$

Parameters			Minimum	Typical	Maximum	Units	Notes
	1.0 to 39.9999MHz			5	15	mA	CL=0p
	40.0 to 79.999	40.0 to 79.9999MHz		6	15	mА	RL=∞
	80.0 to 124.99	99MHz		7	15	mA	T=25°C
	125.0 to 150M	Hz		8	15	mΑ	(Standard CL: 15pF)
	1.0 to 39.9999	MHz		6	15	mA	CL=0p
Supply Current	40.0 to 79.999	40.0 to 79.9999MHz		7	15	mA	RL=∞
(no load):	80.0 to 124.99	99MHz		8	15	mА	T=25°C
	125.0 to 150M	Hz		9	15	mA	(CL option: 25pF)
	1.0 to 39.9999MHz			7	15	mA	CL=0p
	40.0 to 79.9999MHz			8	15	mΑ	RL=∞
	80.0 to 124.9999MHz			9	15	mΑ	T=25°C
	125.0 to 150M	Hz		10	15	mА	(CL option: 40pF)
O		V_{OH}	$0.8*V_{dd}$			V	
Output voitage:	Output Voltage:				$0.2*V_{dd}$	V	CL=15, 25, 40pF
		Tr		1.8	3.0	ns	CL=15pF; T=25°C
		Tf		1.0	3.0	ns	20%/80%*VDD
Fall Time:		Tr		1.5	3.0	ns	CL=25pF; T=25°C
		Tf		1.2	3.0	ns	20%/80%*VDD
		Tr		1.4	3.0	ns	CL=40pF; T=25°C
		Tf		1.1	3.0	ns	20%/80%*VDD
Cycle to Cycle Jitter:				60		ps	F=100MHz
Period Jitter RMS:			10		ps	F=100MHz	



ISO9001-2015 CERTIFIED

REVISED: 11.30.2018







7.0 x 5.0 x 0.85 mm

$Key\ Electrical\ Specifications - V_{dd} = 2.5V$

Parameters		Minimum	Typical	Maximum	Units	Notes	
	1.0 to 39.9999MHz			6	15	mA	CL=0p
	40.0 to 79.9999MHz			7	15	mA	RL=∞
	80.0 to 124.9999MHz			8	15	mA	T=25°C
	125.0 to 150	0MHz		9	15	mA	(Standard CL: 15pF)
	1.0 to 39.99	1.0 to 39.9999MHz		7	15	mA	CL=0p
Supply Current	40.0 to 79.9	999MHz		8	15	mA	RL=∞
(no load):	80.0 to 124.	9999MHz		9	15	mA	T=25°C
	125.0 to 150	0MHz		10	15	mA	(CL option: 25pF)
	1.0 to 39.9999MHz			8	16	mA	CL=0p
	40.0 to 79.9999MHz			9	16	mA	RL=∞
	80.0 to 124.9999MHz			10	16	mA	T=25°C
	125.0 to 150	0MHz		11	16	mA	(CL option: 40pF)
		V_{OH}	$0.8*V_{dd}$			V	
Output Voltage:		V_{OL}			$0.2*V_{dd}$	V	CL=15, 25pF
Output voltage.		V_{OH}	$0.9*V_{dd}$			V	
		V_{OL}			$0.1*V_{dd}$	V	CL=40pF
		Tr		1.0	2.0	ns	CL=15pF; T=25°C
		Tf		0.9	2.0	ns	20%/80%*VDD
Rise Time: Fall Time:		Tr		1.1	2.0	ns	CL=25pF; T=25°C
		Tf		0.9	2.0	ns	20%/80%*VDD
		Tr		1.0	2.0	ns	CL=40pF; T=25°C
		Tf		0.9	2.0	ns	20%/80%*VDD
Cycle to Cycle Jitter:			50		ps	F=100MHz	
Period Jitter RMS:			5		ps	F=100MHz	

$Key\ Electrical\ Specifications - V_{dd} = 3.3V$

Parameters		Minimum	Typical	Maximum	Units	Notes	
	1.0 to 39.9999MHz			7	15	mA	CL=0p
	40.0 to 79.9999MHz			8	15	mA	RL=∞
	80.0 to 124.9	80.0 to 124.9999MHz		9	15	mA	T=25°C
	125.0 to 150	125.0 to 150MHz		10	15	mΑ	(Standard CL: 15pF)
	1.0 to 39.999	1.0 to 39.9999MHz		8	16	mA	CL=0p
Supply Current	40.0 to 79.99	999MHz		9	16	mА	RL=∞
(no load):	80.0 to 124.9	9999MHz		10	16	mА	T=25°C
	125.0 to 150)MHz		11	16	mA	(CL option: 25pF)
	1.0 to 39.999	99MHz		8	16	mA	CL=0p
	40.0 to 79.9999MHz			9	16	mΑ	RL=∞
	80.0 to 124.9999MHz			10	16	mΑ	T=25°C
125.0 to 15)MHz		11	16	mA	(CL option: 40pF)
		V_{OH}	$0.8*V_{dd}$			V	
Output Voltage:		V_{OL}			0.2*V _{dd}	V	CL=15pF
Output voltage.		V_{OH}	0.9*V _{dd}			V	
		V_{OL}			$0.1*V_{dd}$	V	CL=25, 40pF
		Tr		1.0	2.0	ns	CL=15pF; T=25°C
		Tf		0.9	2.0	ns	20%/80%*VDD
Rise Time:		Tr		1.0	2.0	ns	CL=25pF; T=25°C
Fall Time:		Tf		0.9	2.0	ns	20%/80%*VDD
		Tr		0.8	2.0	ns	CL=40pF; T=25°C
		Tf		0.8	2.0	ns	20%/80%*VDD
Cycle to Cycle Jitter:			50		ps	F=100MHz	
Period Jitter RMS:			5		ps	F=100MHz	







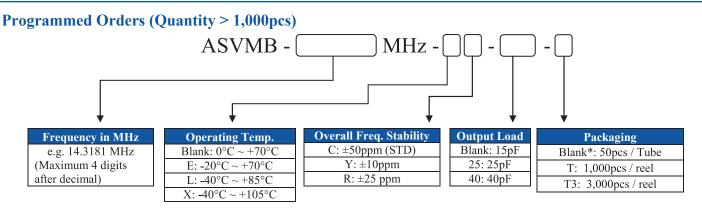


7.0 x 5.0 x 0.85 mm

Absolute Maximum Ratings

Item	Minimum	Maximum	Unit	Condition
Supply Voltage	-0.3	+4.0	V	
Input Voltage	-0.3	Vdd+0.3	V	
Junction Temp.		+150	°C	
Storage Temp.	-55	+150	°C	
Soldering Temp.		+260	°C	40sec max
ESD			V	
HBM		4,000		
MM		200		
CDM		1,500		

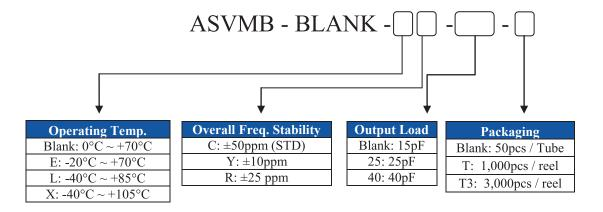
OPTIONS AND PART IDENTIFICATION: (Left Blank if Standard)



^{*} For Quick turn-around programmable orders < 1000pcs: Due to the immediate availability of stock and the qty of the order, the parts may be delivered as BULK: Cut Tape, Loose parts in Antistatic Bag or in Tube(s). The MOQ per the series will still apply for Tube packaging.

Un-Programmed Orders

Blank un-programmed oscillators are available for quick turn engineering requirements. Please call ABRACON for more information





REVISED: 11.30.2018

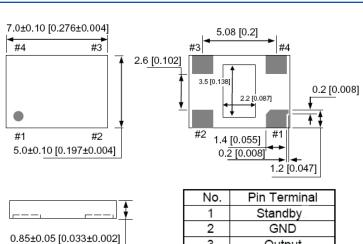
ASVMB





7.0 x 5.0 x 0.85 mm

OUTLINE DIMENSIONS:

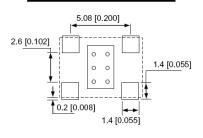


Center Pad: NC/GND

3

4

Recommended Land Pattern



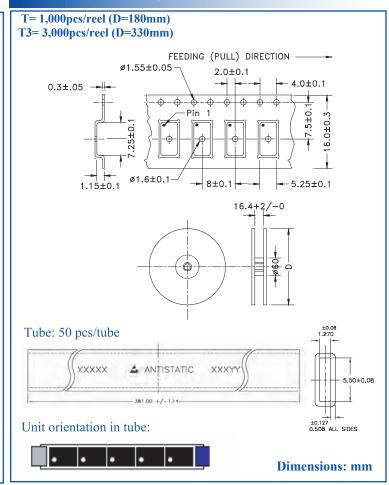
Note: Recommend using an approximately 0.01uF bypass capacitor between PIN 2 and 4.

Output

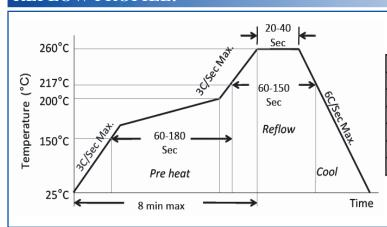
VDD

Dimensions: mm (inches)

TAPE AND REEL:



REFLOW PROFILE:



Ramp-Up Rate (200°C to Peak Temp)	3°C/Sec Max.
Preheat Time 150°C to 200°C	60-180 Sec
Time maintained above 217°C	60-150 Sec
Peak Temperature	255-260°C
Time within 5°C of actual Peak	20-40 Sec
Ramp-Down Rate	6°C/Sec Max.
Time 25°C to Peak Temperature	8 min Max.

ATTENTION: Abracon LLC's products are COTS - Commercial-Off-The-Shelf products; suitable for Commercial, Industrial and, where designated, Automotive Applications. Abracon's products are not specifically designed for Military, Aviation, Aerospace, Life-dependent Medical applications or any application requiring high reliability where component failure could result in loss of life and/or property. For applications requiring high reliability and/or presenting an extreme operating environment, written consent and authorization from Abracon LLC is required. Please contact Abracon LLC for more information.



X-ON Electronics

Largest Supplier of Electrical and Electronic Components

Click to view similar products for Standard Clock Oscillators category:

Click to view products by Abracon manufacturer:

Other Similar products are found below:

601252 F335-12 F335-25 F535L-33.333 F535L-50 ASV-20.000MHZ-LR-T ECS-2018-160-BN-TR MXO45HS-2C-66.6666MHZ

SiT8209AI-32-33E-125.000000 SIT8918AA-11-33S-50.000000G SM4420TEV-40.0M-T1K F335-24 F335-40 F535L-10 F535L-12 F535L
16 F535L-24 F535L-27 F535L-48 PE7744DW-100.0M CSX-750FCC14745600T ASF1-3.686MHZ-N-K-S XO57CTECNA3M6864 ECS
2100A-147.4 601251 EP16E7E2H26.000MTR SIT8918AA-11-33S-16.000000G XO3003 9120AC-2D2-33E212.500000 9102AI
243N25E100.00000 8208AC-82-18E-25.00000 8008AI-72-XXE-24.545454E 8004AC-13-33E-133.33000X AS-4.9152-16-SMD-TR ASFL1
48.000MHZ-LC-T SIT8920AM-31-33E-25.0000 DSC1028DI2-019.2000 9121AC-2C3-25E100.00000 9102AI-233N33E100.00000X

9102AI-233N25E200.00000 9102AI-232H25S125.00000 9102AI-133N25E200.00000 9102AC-283N25E200.00000 9001AC-33-33E1-30.000

XLH536125.000JS4I 3921AI-2CF-33NZ125.000000 5730-1SF PXA000010 SIT1602BC-83-33E-10.0000000Y 8003AI-12-33S-40.000000Y