



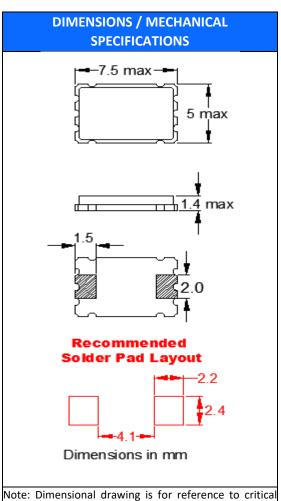


Features

- Tolerances down to ±30 PPM
- Stabilities down to ±15 PPM
- Temperature Ranges as wide as -40°C to +85°C
- Available above 28MHz (3rd & 5th Overtone Modes)

STANDARD SPECIFICATIONS							
PARAMETERS	MAX (Unless otherwise noted)						
Frequency Range	6.000 ~ 160.000 MHz						
Frequency Tolerance @ 25°C	(See options below)						
Frequency Stability, ref 25°C	(See options below)						
Temperature Range							
Operating (TOPR)	(See options below)						
Storage (T _{STG})	-40°C ~ +85°C						
Shunt Capacitance (C ₀)	5 pF						
Load Capacitance (C∟)	(See options below)						
Drive Level	0.5 mW						
Aging per year (@ 25°C)	±5 PPM						
Maximum Soldering Temp / Time	260°C / 10 Seconds x 2						
Moisture Sensitivity Level (MSL) per	1						
J-STD-033							
Termination Finish	Au over Ni						
Seal Method	Resin						
Lead (Pb) Free	Yes						
RoHS Compliant	Yes						

Frequency Range (MHz)	Operating Mode	$\textbf{Max ESR}\Omega$		
6.000 ~ 7.999	Fundamental	80		
8.000 ~ 9.999	Fundamental	60		
10.000 ~ 15.999	Fundamental	50		
16.000 ~ 50.000	Fundamental	40		
28.000 ~ 84.000	3 rd Overtone	60		
>84.000 ~ 160.000	5 th Overtone	80		



Note: Dimensional drawing is for reference to critical specifications defined by size measurements. Certain non-critical visual attributes, such as side castellations, etc. may vary.

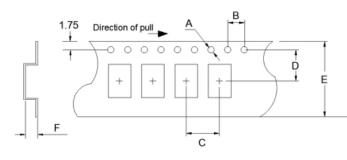
AVAILABLE OPERATING TEMPERATURES AND STABILITIES*								
Operating Temperature	±15 PPM	±20 PPM	±25 PPM	±30 PPM	±50 PPM			
-0°C ~+75°C	0	0	0	0	0			
-10°C ~+60°C	0	0	0	0	0			
-10°C ~+70°C	0	0	0	0	0			
-20°C ~+70°C	0	0	0	0	0			
-30°C ~+85°C	Х	0	0	0	0			
-40°C ~+85°C	Х	0	0	0	0			
Key: O = Available, X = Not Available, Δ = Consult Fox Technical Support, *Does not imply a stocked part.								

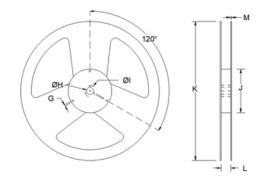
Revised A: 10/24/2019

7.5mm x 5.0mm Ceramic SMD Crystal



TAPE SPECIFICATIONS (mm)					REEL SPECIFICATIONS (mm)								
Α	В	С	D	E	F	REEL QTY	G	н	I	J	К	L	М
ø1.5	4.0	8.0	7.5	16.0	2.3	-T1 = 1,000 - T2 = 2,000 De fault	2.0	Ø13	Ø21	Ø80	Ø180 Ø250	17.5	2.0





Available Options & Part Identification for Ceramic SMD Crystal C7AS ¹ Sample PN: <u>FC7ASCCL40.0-T2</u>										
F	C7AS	С	С	L	М	40.0	-T2			
Fox	Model	Tolerance	<u>Stability</u>	<u>Load</u>	Operating	Frequency	Values Added			
	<u>Number</u>	B = ±50 PPM	B = ±50 PPM	Capacitance ²	Temperature	<u>(MHz)</u>	Options			
		C = ±30 PPM	C = ±30 PPM	E = 10pF	C = 0 to +70°C		Blank = Bulk			
			D = ±25 PPM	G = 12pF	D = -10 to +60°C		T1 = 1,000 pcs			
			$E = \pm 20 PPM$	J = 15pF	E = -10 to +70°C		T2 = 2,000 pcs			
			$F = \pm 15 PPM$	L = 18pF	F = -20 to +70°C					
				M = 20pF	K = -30 to +85°C					
					M = -40 to +85°C					

1 Not all frequency, tolerance, stability, load, and operating temperature combinations may be available.

2 Listed load capacitances represent the most commonly used. Other load capacitances are available. Contact us for assistance

Reliability Test Conditions

Please contact Abracon Quality Assurance department

X-ON Electronics

Largest Supplier of Electrical and Electronic Components

Click to view similar products for Crystals category:

Click to view products by Abracon manufacturer:

Other Similar products are found below :

MC405 32.0000K-R3:PURE SN 7B-27.000MBBK-T MP1-8.0 99-BU 9B-15.360MBBK-B PTX-A2JM-10.000M 9C-7.680MBBK-T H10S-12.000-18-EXT-TR R38-32.768-12.5-5PPM-NPB BTD1062E05A-513 21U15A-21.4MHZ RTX-781DF1-S-20.950 LFXTAL066198Cutt 9C-14.31818MBBK-T A-11.000MHZ-27 SPT2A-.032768B SPT2A.032768G SSPT7F-9PF20-R FX325BS-38.88EEM1201 MP-1-25.000MHZ-3L MP-1-6.000MHZ LFXTAL065253Cutt LFXTAL066431Cutt XT9S20ANA14M7456 XT9SNLANA16M 646G-24-2 7B-30.000MBBK-T 6504-202-1501 6526-202-1501 BTJ120E02C SG636PCE-20.000MC 3404 C1E-24.000-7-2020-R C1E-19.200-12-1530-X-R C1E-16.000-12-1530-X-R FL5000014 EUCA18-3.1872M 425F35E027M0000 17196 MS3V-T1R-32.768kHz-7pF-20PPM-TA-QC-Au VXM7-1C1-16M000 MS1V-T1K-32.768kHz-10pF-20PPM-TA-QC-Au MS1V-T1K-32.768kHz-12.5pF-20PPM-TA-QC-Au MS3V-T1R-32.768kHz-9pF-20PPM-TA-QC-Au 17000 17301 16875 ECS-80-18-30B-JEM-TR ECS-100-10-30B-CKL-TR MS1V-T1K-32.768kHz-6pF-20PPM-TA-QC-Au