

# **ULTRAVOLT HVA SERIES**

# PRECISION HIGH VOLTAGE AMPLIFIER

The UltraVolt® HVA series of DC-to-DC high voltage power supplies operates a precision filter/divider and linear HV switch to produce a high voltage amplifier (HVA). These modules provide a high-resolution, programmable, high voltage DC to full scale waveform capability greater than 1 kHz output. This is optimized for bias applications while providing excellent line regulation, load regulation, dynamic response, and stability. It can both source and sink current.

#### **PRODUCT HIGHLIGHTS**

- DC, reversible, and amplifier modes
- Fast slew rate (40 V/μs) and high bandwidth
- Can both source and sink current
- Bipolar models available at 0 to 5 kV
- Unipolar models available at 0 to 10 kV
- PPM level line and load regulation

- 50 ppm temperature coefficient (25 ppm optional)
- Available reduced ripple option
- Differential precision 0 to 10 VDC control input
- Precision output voltage and current monitors
- UL/cUL recognized component; CE Mark (LVD and RoHS)

#### **TYPICAL APPLICATIONS**

- Drivers
  - PZT actuators
  - · MEMS devices
  - · Electroactive polymers
  - Electrorheological materials
  - · Electrohydrodynamics
  - · Electrostatic chuck

- · Pockels cells
- Laser and electro-optic modulation
- Electrophoresis

#### Amplifiers

 Beam devices such as mass spectrometers and electron microscopes as electrostatic deflection/focusing, flocking, coating, electrospinning, precipitation, and electrocoalescence

# **ULTRAVOLT HVA SERIES**

# **ELECTRICAL SPECIFICATIONS**

Parameter	Conditions	Models						Units
Input		All Types						
Voltage Range	Full Power	24 VDC ±10	%					VDC
Current	Standby/Disable	< 70 unipolar, < 105 bipolar			mA			
Current	Full Load, Max Eout	< 420	< 420			mA		
Current	No Load, Max Eout	< 400	< 400			mA		
Output <sup>1</sup>		1 kV/±1 kV	2 kV/±2 kV	4 kV/±4 kV	±5 kV	6 kV	10 kV	
Power	Nominal Input, Max Eout	0.25	0.5	1	1	1	1	W
Current	Iout Entire Voltage Range	250	250	250	200	167	100	μΑ
Ripple	Full Load, Max Eout	0.05	0.05	0.05	0.03	0.03	0.01	%V pp
Ripple with -F Option	Full Load, Max Eout	0.0125	0.0125	0.0125	0.0075	0.0075	0.0025	%V pp
Voltage Monitor	onitor Normal Operating Conditions 0 to 10 ±0.5%			VDC				
Current Monitor	Normal Operating Conditions	0 to 10 ±1%			VDC			
Line Regulation	Vin Min to Vin Max, Max Eout	< 0.01			%			
Load Regulation	No Load to Full Load, Max Eout	< 0.01		%				
Programming and Controls		All Types						
Input Impedance	Normal Operating Conditions	10			MΩ			
Adjust Voltage	Differential	0 to +10		VDC				
HV ON/OFF (Enable/Disable)		0 to +0.8 V disable, +2.5 to +10 enable (default = disable)				VDC		
Reference Voltage	T = +25°C, Initial Value	+10.00 ±0.05%			VDC			
Max Source Current	T=+25°C	5			mA			

Environmental		All Types	
Operating	Full Load, Max Eout, Case Temp.	+10 to +45	°C
Temperature Coefficient	Over the Specified Temperature	50 PPM or 25 PPM	PPM/°C
Thermal Shock	Mil-Std 810, Method 503.4-2	-40 to +65	°C
Storage	Non-Operating, Case Temp.	-40 to +100	°C
Humidity	All Conditions, Standard Package	0 to 95%, non-condensing	-
Altitude	Standard Package, All Conditions	Sea level through 10,000	ft
Shock	Mil-Std-810, Method 516, Proc. 4	20	Gs
Vibration	Mil-Std-810, Method 514, Fig. 514-3	10	Gs

Units listed without polarity can be ordered as positive (+) or negative (-). Units listed as (±) are bipolar.

Contact AE for preset fixed outputs or other requirements.



#### **ELECTRICAL SPECIFICATIONS (CONTINUED)**

#### **Sample HVA Series Waveforms**

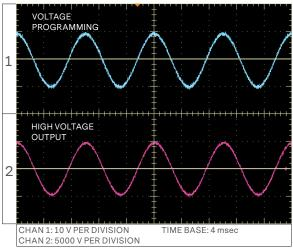


Figure A. 5HVA24-BP1 sine wave input

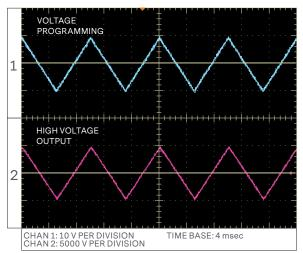


Figure C. 5HVA24-BP1 triangle wave input

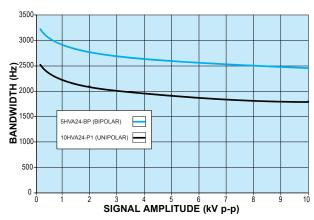


Figure E. Bandwidth vs. signal amplitude with no load

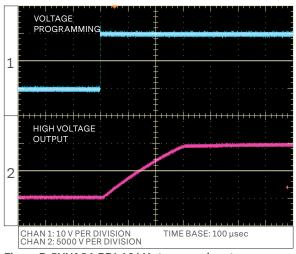


Figure B. 5HVA24-BP1 10 kV step wave input with no load

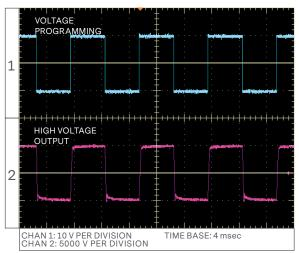


Figure D. 5HVA24-BP1 square wave input

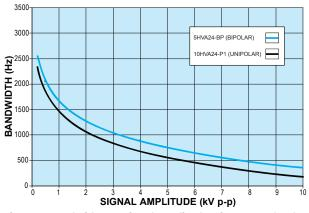
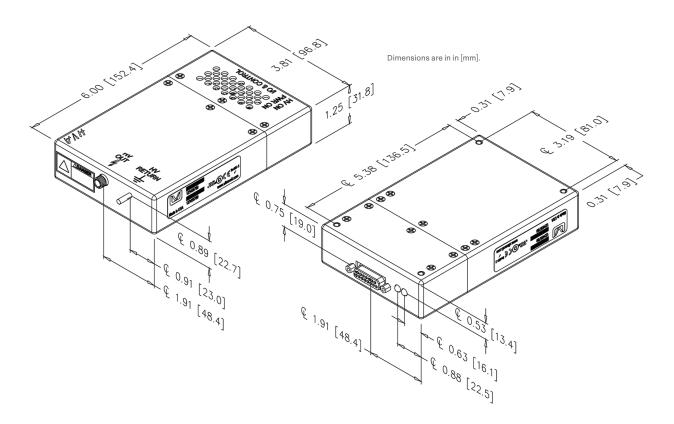


Figure F. Bandwidth vs. signal amplitude with 100 pF load

### **MECHANICAL SPECIFICATIONS**



Dimensions			
Construction	Aluminum alloy 5052-H32		
	Anodize MIL-A-8625E blue		

Volumes and Weights				
	cm <sup>3</sup>	in <sup>3</sup>		
Volume	468.34	28.58		
	kg	lb		
Weight	0.68	1.5		

# **INTERFACE**

Connections			
Sub-miniature D	15-pin, female		
HV Connector	LGH1/2L		
HV Return	#6-32 x 0.437 long threaded post		

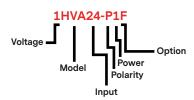
UV-HV	UV-HVA Input Connector Pinout Functions			
Pin	Description	Function		
1	Reference Voltage	+10.00 V precision reference		
2	Voltage Programming -	0 to +10 V or 0 to -10 V to program full output voltage, depending on polarity. Programming input		
3	Voltage Programming +	is differential between pins 2 and 3.		
4	Voltage Monitor	0 to ±10 V represents 0 to ± full output voltage		
5	N/C	No connection		
6	Signal Ground	Reference all control signals here.		
7	Input Power	+24 V input power		
8	Input Power			
9	Power Ground	Input power return		
10	Power Ground			
11	Enable	TTL high to enable, low to disable, default is OFF		
12	Current Monitor	0 to ±10 V represents 0 to ± full output current		
13	Current Limit Adjust	0 to +10 V sets current limit from 0 to full rated output current		
14	N/C	No connection		
15	Signal Ground	Reference all control signals here.		



# **ORDERING INFORMATION**

Туре	0 to 1000 VDC Output	1HVA
	0 to 2000 VDC Output	2HVA
	0 to 4000 VDC Output	4HVA
	0 to 5000 VDC Output (Bipolar Only)	5HVA
	0 to 6000 VDC Output (Unipolar Only)	6HVA
	0 to 10000 VDC Output (Unipolar Only)	10HVA
Input	24 VDC Nominal	24
Polarity	Positive Output	-P
	Negative Output	-N
	Bipolar Output	-BP
Power	1 W Output	1
Option	Ripple Stripper® Output Filter	-F
	25 PPM Temperature Coefficient	-25PPM
Connections	LGH	Standard
	5 kV SHV Type	-SHV-5kV
	10 kV, BNC Type	-BNC-10kV

 $Popular accessories \ ordered \ with \ this \ product \ include \ our full \ range \ of \ high \ voltage \ output \ connectors. (See \ Accessories \ and \ Connectors \ data sheet.)$ 



# **ULTRAVOLT HVA SERIES**



#### **ABOUT ADVANCED ENERGY**

Since 1981, UltraVolt® — now part of the Advanced Energy (AE) family — has perfected how power performs for its customers. For both end users and OEMs, AE's comprehensive portfolio of standard and custom high voltage components precisely match system specifications to deliver unparalleled energy, quality, and performance. Through close customer collaboration, design expertise, application insight, and world-class support, AE creates successful partnerships and enables customers to push the boundaries of innovation and stay ahead of evolving market needs.

PRECISION | POWER | PERFORMANCE



CAUTION: High Voltage Read and understand all documentation before you install, operate, or maintain Advanced Energy high voltage power supplies. Follow all safety instructions and precautions to protect against property damage and serious or possibly fatal bodily injury. Never defeat safety interlocks or grounds.

For international contact information, visit advanced-energy.com.

Advanced Energy

uv-ca@aei.com +1.970.221.0108 Specifications are subject to change without notice. Not responsible for errors or omissions. ©2018 Advanced Energy Industries, Inc. All rights reserved. Advanced Energy®, AE®, and UltraVolt® are U.S. trademarks of Advanced Energy Industries, Inc.



# **X-ON Electronics**

Largest Supplier of Electrical and Electronic Components

Click to view similar products for Non-Isolated DC/DC Converters category:

Click to view products by Advanced Energy manufacturer:

Other Similar products are found below:

PSR152.5-7IR APTH003A0X-SRZ SPM1004-3V3C R-785.0-05 10E24-P15-10PPM 1E24-P4-25PPM-SHV-5KV PROPOWER-3.3V MYGTM01210BZN 40C24-N250-I5-H 40A24-P30-E 3V12-P0.8 10C24-N250-I10-AQ-DA 4AA24-P20-M-H 3V12-N0.8 3V24-P1 3V24-N1 BMR4672010/001 BMR4652010/001 6AA24-P30-I5-M 6AA24-N30-I5-M BM2P101X-Z 35A24-P30 2.5M24-P1 PTV03010WAD PTV05020WAH PTV12010LAH PTV12020WAD R-7212D R-7212P R-78AA15-0.5SMD R-78AA5.0-1.0SMD 30A24-N15-E 10A12-P4-M 10C24-N250-I5 10C24-P125 10C24-P250-I5 6A24-P20-I10-F-M-25PPM 1A24-P30-F-M-C TSR 1-24150SM 1/2AA24-N30-I10 1C24-N125 12C24-N250 V7806-1500 PTV12020LAH PTV05010WAH PTN04050CAZT PTH12020WAD PTH12020LAS PTH05050YAH PTH05T210WAH