





SD197-23-21-041

Silicon Photodiode

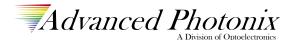
The SD 197-23-21-041 is a red enhanced quad-cell silicon photodiode used for nulling, centering, or measuring small positional changes packaged in a hermetic TO-8 metal package.

Applications

Emitter Alignment Position Sensing Medical Industrial Nulling Centering Surface Profiling Targeting Guidance Systems

Features

Low Noise
Red Enhanced
High Shunt Resistance
High Reponsivity
Low Crosstalk
Very High Accuracy
Excellent Resolution
Excellent Response Match





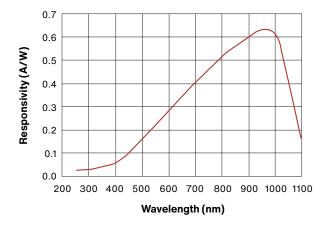
Absolute Maximum Ratings at T_A=23 °C

Parameter	Symbol	Min	Max	Unit			
Wavelength Range	-	350	1100	nm			
Reverse Voltage	$V_{_{\mathrm{R}}}$	-	50	V			
Operating Temperature	T _{OP}	-40	+125	°C			
Storage Temperature	T _{STG}	-55	+150	°C			
Package	TO-8						

Typical Electro-Optical Specifications at T_A =23 °C

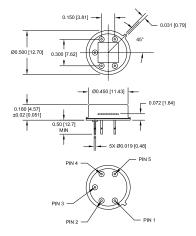
Parameter	Test Conditions	Symbol	Min	Тур	Max	Unit
Dark Current	V _R =5V	I _D	-	1.4	7.5	nA
Shunt Resistance	V _R =10mV	R_{\scriptscriptstyleSH}	175	-	-	ΜΩ
Junction Capacitance	V _R =0V; f=1MHz	C_J	-	100	-	pF
	V _R =10V; f=1MHz	C _J	-	20	-	pF
Responsivity	λ =633nm, V_R =0V	R	0.32	0.36	-	A/W
	λ =900nm, V_R =0V	R	0.50	0.55	-	A/W
Breakdown Voltage	I=10μA	$V_{_{BD}}$	-	50	-	V
Noise Equivalent Power	V _R =0V@λ=950nm	NEP	-	9x10 ⁻¹⁴	-	W/ √ Hz
Response Time	RL=50 Ω , V_R =0 V	T _R	-	320	-	nS
	RL= 50Ω , V_{R} = $10V$	T _R	-	10	-	nS

Spectral Response




Mechanical Specifications

Units are in inches [mm]



Soldering Conditions: 260°C 1/16 inch away from case for 3 seconds max.





Care and handling instructions

Your optoelectronic components are packaged and shipped in opaque, padded containers to avoid ambient light exposure and damage due to shock from dropping or jarring.

Care must be taken to avoid exposure to high ambient light levels, particularly from tungsten sources or sunlight.

- These components can be rendered inoperable
 if dropped or sharply jarred. The wire bonds are
 delicate and can become separated from the
 bonding pads when the component is dropped or
 otherwise receives a sharp physical blow.
- Most windows on photodiodes are either silicon or quartz. They should be cleaned with isopropyl alcohol and a soft (optical grade) pad.
- Photodiode exposure to extreme high or low storage temperatures can affect the subsequent performance. Maintain a non-condensing environment for optimum performance and lifetime.
- All devices are considered ESD sensitive.
 The photodiodes are shipped in ESD protective packaging. When unpacking and using these products, anti-ESD precautions should be observed.
- Photodiode packages and/or operation may be impaired if exposed to CHLOROETHENE, THINNER, ACETONE, TRICHLOROETHYLENE or any harsh chemicals.
- **Legal Disclaimer**

Information in this data sheet is believed to be correct and reliable. However, no responsibility is assumed for possible inaccuracies or omission. Specifications are subject to change without notice.



Most of our standard catalog products are RoHS Compliant. Please contact us for details.

- Optoelectronic components in plastic packages should be given special care. Clear plastic packages are more sensitive to environmental stress than those of black plastic. Storing devices in high humidity can present problems when soldering. Since the rapid heating during soldering stresses the wire bonds and can cause wire to bonding pad separation, it is recommended that devices in plastic packages to be baked for 24 hours at 85°C.
- The leads on the photodiode SHOULD NOT BE FORMED. If your application requires lead spacing modification, please contact Advanced Photonix Applications group at Techsupport@advancedphotonix.com before forming a product's leads. Product warranties could be voided.
- Most devices are provided with wire or pin leads for installation in circuit boards or sockets.
 Observe the soldering temperatures and conditions specified below:
 - Soldering Iron: Soldering 30 W or less
 - Temperature at tip of iron 300°C or lower.
 - Dip Soldering: Bath Temperature: 260±5°C.
 - Immersion Time: within 5 Sec.
 - Soldering Time: within 3 Sec.
 - Vapor Phase Soldering, Reflow Soldering: DO NOT USE



X-ON Electronics

Largest Supplier of Electrical and Electronic Components

Click to view similar products for Photodiodes category:

Click to view products by Advanced Photonix manufacturer:

Other Similar products are found below:

BPW 34 FAS-Z 67-21SYGC-S349-TR8 HFD3081-108-XBA BPW 34 S E9601 MICROFJ-60035-TSV-TR ZSPD-Z3215B-10-Z2 PT908-7B(BIN4) PT204-6B(BY)(K) PT928-6C/MA(XBY) PT908-7C(BIN5) PT968-8B(6-2) PT968-8C(6-1) PT204-6B(BY)(J) PT968-8B(6-1) PD70-01C/TR7(BY) PT968-8C(6-2) XYC-PD3020F90-S3 ZSPD-Z3215C-10A-Z2 ZSPD-Z3227B-10C-Z3 ZSPD-Z3227C-10-Z3 PD15-22C/TR8(BY) ZPD-Z3224B-T26-T15(YPX) ZSPD-Z5042C-A10-Z1 ZSPD053B-S40 PT334-6C(BY)(K) PT968-8C(X1-X4)XBY PT334-6B(BY)(K) PT928-6C(5-2) PT334-6B(BY)(L) PT333-3B(BY)(K) PT334-6B(BY)(M) XYC-PD2835F30-F1 XYC-PD204B-L1 XYC-PD3A940FC-F1 XYC-PD4335F90-E2 ZSPD808B ZSPD818B ZSPD034B-N ZSPD888C ZSPD053B-90-S90 PD234-6B/L3 PD70-01C/TR7(ORI) NCD2516RGI1 NCD3220S1 NCD4437S1 NCD1816RGI1 XYC-PD333B-L2 XYC-PD5AB940DC-E9 XL-504PDC XL-304PDC