PCB Mounting Tracks

Narrow & Wide Mounting Track Extrusion and Components

Mount standard or custom printed circuit boards in Mounting Tracks which can be conveniently DIN rail or panel mounted in your control panel or cabinet. These are the same tracks used for Altech interface modules. We now make them available to you to house and protect your custom boards, etc. Tracks are easily cut to size or can be ordered precut to specific lengths. They are easily assembled from standard components and snap onto 35mm DIN rail or can be panel mounted.

Each track has two sets of printed circuit board guides to accept two alternate board widths.

End Sections hold printed circuit boards securely in place and keep out foreign objects.

MOUNTING

When mounting extrusions on DIN rail, order two or more DIN Rail mounting feet. These feet slide into grooves on the extrusion. Then attach two DIN Rail Mount End Sections with help of EPS screws.

To panel mount, order two Panel Mount End Sections (and EPS screws), each with an integral mounting flange with a 6 x 8mm (.24 x .32 in.) hole slot.

If desired, tracks can be direct mounted using double sided tape. Order two DIN rail mount end sections (and EPS screws).

- Standard Lengths: 1m (3'-3") or 2m (6'-6")
- Track Material: PVC
- Temperature Limit: Short Term - 80°C (176°F) Continuous - 70°C (158°F)
- End Section, Foot Material: Polyamide
- Preassembled, Precut Lengths Available
- Tracks Accept Standard MT2 Marking Tags

Sizing Information

Printed Circuit Board Width

TrackType High Guide (HG)

MTGTK1 73 ± 1mm (2.9 ± 0.05 in.)


Mounting Track Extrusion "Cut-to-Size" Formula

Extrusion Length = Printed Circuit Board Length – 4.5mm (.175 in.)

* Green color available on request.

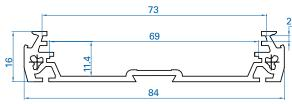
Contact Altech for more information.

For PC Board Widths 73mm (2.9 in.)

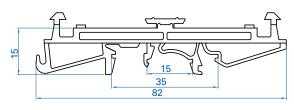


| | Part Number | Std. Pk. |
|---|--|------------------|
| Mounting Track 1 meter, grey 2 meter, grey 1 meter, green* 2 meter, green* Accessories | MTGTK1/1M MTGTK1 MTGTK1/1M/G MTGTK1/G | 5 5 5 5 |
| DIN Rail Mount End Section, grey DIN Rail Mount End Section, green* | EPDR1 EPDR1/G | 100 100 |
| DIN Rail Mounting Foot, grey DIN Rail Mounting Foot, green* | MTGF1 MTGF1/G | 100 100 |
| Panel Mount End Section, grey Panel Mount End Section, green* | EPDP1 EPDP1/G | 100 100 |
| DIN Rail / Panel Mount End Section Screws #4x1/2", Phillips Pan head (2 required per end section) | EPS | 200 |
| Marking Tags | MT2 | 100 |

Narrow Mounting Track



PCB MOUNTING TRACK (73 mm)



DIN RAIL MOUNTING FOOT (73mm)

X-ON Electronics

Largest Supplier of Electrical and Electronic Components

Click to view similar products for Terminal Block Tools & Accessories category:

Click to view products by Altech manufacturer:

Other Similar products are found below:

00171430102 00171420102 600HL 600RJ-07 600RJ-11 600RJ-14 600RJS-10 600RJS-12 600RJS-21 601RJ-09 602SP 602Z 604J

CSTSPC1-2 7B941-7 88943-2100 QC102 1437403-6 1437403-9 1437403-8 1453128-1 147832-1 EC0037-000 MT2/H-- MT6/H-N

MT6/V-GRND MT8/H-51-60 BC2-12 BCC-1-8/10 EP2.5/4UN/BG 1707755 1735590 1755480 1789281 1840227 1840230 2-1437402-1

JA2-03 JB1-03/J JB2-04 JB2-05 JB2-07 JB2-09/J PARALLELJUMPERLINK JS601 2204082 2302463 2305949 8TK2-24 8WA1853