
RS Series Relay Modules

At only 6.2mm thickness the RS series Relay module features a slim Din Rail mountable interface solution. The modules have a plug in construction and are available with or without the relay. The built in LED indicates the relay energizing state. The relay features a SPDT configuration and a maximum switching current of 6A. It is available with several standard coil voltages from 5VAC/DC up to 230V AC/DC.

There is a provision for fitting pluggable jumpers which reduces the wiring time. The modules have screw terminals with finger protection for wire termination and offer an IP 20 protection rating. The relay has an IP67 protection rating. Both the relay and the module are UL recognized.

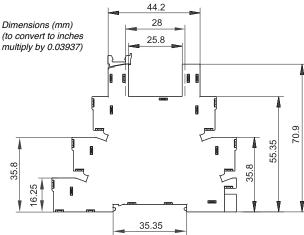



Part Number	Type number	Description	Std. Pk.
RSM-05CU	41F-1Z-C2-5 + HF41F/5-Z-S	6A@250VAC/30VDC,5VDC Coil, 6.2 mm, LED, SPDT	10
RSM-06CU	41F-1Z-C2-5 + HF41F/6-Z-S	6A@250VAC/30VDC,6VDC Coil, 6.2 mm, LED, SPDT	10
RSM-12CU	41F-1Z-C2-1 + HF41F/12-Z-S	6A@250VAC/30VDC,12VAC/DC Coil, 6.2 mm, LED, SPDT	10
RSM-24CU	41F-1Z-C2-1 + HF41F/24-Z-S	6A@250VAC/30VDC,24VAC/DC Coil, 6.2 mm, LED, SPDT	10
RSM-110CU	41F-1Z-C2-3 + HF41F/60-Z-S	6A@250VAC/30VDC,110VAC/DC Coil, 6.2mm, LED, SPDT	10
RSM-220CU	41F-1Z-C2-4 + HF41F/60-Z-S	6A@250VAC/30VDC,220VAC/DC Coil, 6.2mm, LED, SPDT	10
RSJ-RD	HF41F-AAJ-001-RD	Jumper for RSM, Red, 36A, 250V, 20 pole	10
RSJ-BK	HF41F-AAJ-001-BK	Jumper for RSM, Black, 36A, 250V, 20 pole	10
RSJ-BL	HF41F-AAJ-001-BL	Jumper for RSM, Blue, 36A, 250V, 20 pole	10
RSP-1	HF41F-AAS-001	Partition plate for RMS 2.2mm wide	10
RST-1	HF41F-AAT-001	Marking Tag strip for RSM, white, (16 tags per strip)	4

RS Series Socket CHARACTERISTICS

Ambient Temperature:	-40°C to +70°C (-40°F to +158°F)
Rated Voltage:	250VAC
Rated Current:	6A (per pole)
Insulation Voltage (Min.):	5000VAC
Protection:	IP20
Socket Material:	PA66+GF V0 (UL)
Contacts Spring Material:	QSn6.5-0.1
Terminal Torque:	0.6Nm (5.3 lb. in.)
Wire Strip Length:	7mm
Applicable Relay Type:	RSR Series (41F)

Part Number	Type number	Description
RSS-624U	41F-1Z-C2-1-555	For 12 to 24VAC/DC relays, IP20, LED
RSS-624D	41F-1Z-C2-5-555	For 5 to 24VDC relays, IP20, LED
RSS-4860U	41F-1Z-C2-2-555	For 48 to 60VAC/DC relays, IP20, LED
RSS-110U	41F-1Z-C2-3-555	For 110 to 125 VAC/DC relays, IP20, LED
RSS-220U	41F-1Z-C2-4-555	For 220 to 240 VAC/DC relays, IP20, LED



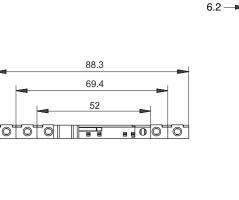


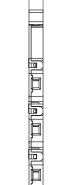


Notes: Module features/ functions:

(1) LED indicates the coil energizing state.(2) Eliminates negative current of relays.

(3) Rectifying function (only for VAC/DC types).





Altech

RS Series Subminiature Power Relay

FEATURES

- Slim size (width 5mm)
- · High breakdown voltage 4kV (between coil and contacts)
- Surge voltage up to 6kV (between coil and contacts)
- Clearance/creepage distance: 8mm
- Coil power consumption: 170mW
- Contact configuration: SPDT (Form C)
- · Environmental friendly product (RoHS compliant)
- Outlne Dimensions: 28.0 x 5.0 x 15.0mm

CONTACT INFORMATION



File No.:E133481 D File No.:40020043

Contact arrangement	SPDT		Part Number	Type number	Description
Initial contact	100mΩ (at 1A/6VDC)		RSR-05DCS	HF41F/5-Z-S-210	SPDT, 5 mm, 5VDC Coil, IP67
Resistance Max.	Gold plated: 30mΩ (at 1A/6VDC)		RSR-06DCS	HF41F/6-Z-S-210	SPDT, 5 mm, 6VDC Coil, IP67
Contact material	AgNi		RSR-12DCS	HF41F/12-Z-S-210	SPDT, 5 mm, 12VDC Coil, IP67
	Resistive Load -	6A/250VAC	RSR-24DCS	HF41F/24-Z-S-210	SPDT, 5 mm, 24VDC Coil, IP67
Contact rating		6A/30VDC	RSR-48DCS	HF41F/48-Z-S-210	SPDT, 5 mm, 48VDC Coil, IP67
	Pilot Duty	R300	RSR-60DCS	HF41F/60-Z-S-210	SPDT, 5 mm, 60VDC Coil, IP67
Max. switching voltage	400VAC / 125VDC		Contact Configuration		
Max. switching current	6A resistive		1 Form SPDT		
Max. switching power	1500VA / 180W				
Mechanical life		10 million cycles			2
Electrical life	10,000 cycle	s at 85°C (185°F)		0.5	
	·				
CHARACTERISTICS		Dimensions (mm) (to convert to inches			

(to convert to inches multiply by 0.03937)

ARACIERISII

Initial insulation resistance			1000mΩ (at 500VDC)		
Dielectric Between		coil & contacts		4000VAC 1 min.	
strength	Between open contacts			1000VAC 1 min.	
Operate time (at nominal voltage)			Max. 8ms		
Release time (at nominal voltage)			oltage)	Max. 4ms	
Shock resistance		Functional		50m/s ² (5g)	
		Destructive		1000m/s ² (100g	
Vibration resistance			1n	nm double amplitude max @1055 Hz, 6G max	
Humidity			5 to 85% RH		
Ambient temperature			-40°C to +85°C (-40°F to +185°F)		
Termination			Plug in; PCB mount		
Unit weight			5.4g (0.2 oz.)		
Construction			Sealed IP67. Flux proof		

Wiring Diagram ሙ ٦ PCB Layout

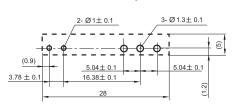
(0.9)

3.78

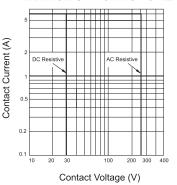
5.04 5.04

16.38

28



MAXIMUM SWITCHING POWER



...

COIL

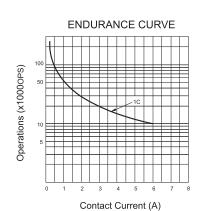
Coil power

consumption:

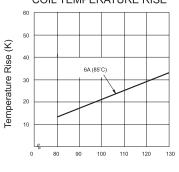
COIL DATA at 20°C					
Nominal Voltage (VDC)	Pick-up Voltage (VDC)	Drop-out Voltage (VDC)	Max. Allowable Voltage (VDC) 85°C	Coil Resistance (Ω)	
5	3.75	0.25	6.50	147 ± 10%	
6	4.50	0.30	7.80	212 ± 10%	
12	9.00	0.60	15.6	848 ± 10%	
24	18.0	1.20	31.2	3390 ± 15%	
48	36.0	2.40	62.4	10600 ± 15%	
60	45.0	3.00	78.0	16600 ± 15%	

5 to 24VDC: 170mW

48VDC, 60VDC: 210mW



COIL TEMPERATURE RISE



Percentage Of Nominal Coil Voltage

X-ON Electronics

Largest Supplier of Electrical and Electronic Components

Click to view similar products for Relay Sockets & Fixings category:

Click to view products by Altech manufacturer:

Other Similar products are found below :

00008258500 00111976502 0000-825-81-00 60SY4S05 M41G 670-0125 670-0127 6700152 670-0153 6700156 D258-2TS00 70-309 7-1393143-3 7-1616360-5 8000-DG2-5 911361 9-1616339-5 PJF11N GDA12HA GDA12HD GDA12SA GDA12SD GDA16HD GDA22HA GDA95A GDA95D GFX20 PT08QN PT 1/8 D = 3.2 GUA1 GUA2-11 GUA4-04 GUA4-31 GUM5R GUR-277 GURX-277 GUW12 GUW95 GUZ63L R99-11 FOR MY(NAMEPLATE) D52PR2T RES100K 1310H-HDC 1390H-1ST 1393824-3 1390H-2PC 1410-2SM 1410-3SM 1419106-5 RMOB 1-24 JR