

Solid State Relays

Altech Corp.®

Since 1984, Altech Corporation has grown to become a leading supplier of automation and industrial control components. Headquartered in Flemington, NJ, Altech has an experienced staff of engineering, manufacturing and sales personnel to provide the highest y products with superior service. This is the Altech Commitment!

With experienced Product Engineers and Customer Service personnel, Altech provides solutions to your most pressing application challenges. All with one thought in mind - *to ensure that we solve your problem the first time!*

Quality Commitment

Altech's control components meet diverse national and international standards such as UL, NEC, CSA, IEC, VDE and more. Altech provides superior customer service and delivery through Total Quality Management and Continuous Process Improvement. Altech is ISO 9001 approved. We perform these services with honesty and integrity and are committed to achieve these goals.



SOLID STATE RELAYS Table of Contents





Single Phase Solid State Relays	4-8
Two Phase Solid State Relays	9-10
Heatsinks and Accessories	11
Other Models	12-13

Solid State Relays (SCR's) have many advantages over Electro Mechanical Relays (EMR's). Since they offer fully electronic switching, they operate without mechanical movement, so they are not subject to wear and have a much higher life time expectancy. They also provide a very fast response time with no audiable noise and can withstand significant vibration.

Under the appropriate conditions the lifespan of Solid State Relays in virtually unlimited, as opposed to the typical 100K cycle life of Electro Mechanical Relays. Solid State Relays are maintenance free and can eliminate machine down time due to relay failures.

STANDARDS

- IEC/EN60947-4-2 for motor control
- IEC/EN60947-4-3 for the other loads
- American and Canadian (UL, cUL, CSA)
- IEC/EN 60950 VDE0805
- IEC60335-1 VDE0700-1
- IEC 62314



- · Some of our products fulfi I the requirements according to EN 60601-1 (VDE 0750) for medical applications and also the requirements for KOSHA (S-MARK) or for explosive atmospheres ATEX "EX".
- All of our relays okpac® SO (as well as SC relays), celpac® 2G SU/SA (including the current sense module ESUC) but also the 2-phase SOB and 3-phase SGT comply with the European standard EN61373 for railways : shocks and vibrations tests on relay. Regarding the standards about Fire
- behavior and fumes NF F16-101, NF F16-102 and EN 45545 calling for the EN 60695-2-10/11/12 (Glow Wire tests (GWFI - GWIT), blue and black plastic covers and encapsulating resin of SO and SU/SA relays are classified (for more detailed information - please contact us). • The manufacturing process of our relays complies with the ISO9001 requirements version 2008. We
- incorporate highly reliable components with a very high electromagnetic interference level which give to our products the highest life-time one can find one the market.

MAIN APPLICATIONS MOTOR

HEATING

Plastic injection molding Furnaces Power supply distribution Air conditioning Textile Home heating Infrared heating Drying Thermoforming

STARTING

Pumps

molding

Fans

Conveyors

Compressors

Plastic injection

LIGHTING

Public lighting Cinema Theatre lamps Airport runway lamps Contactor Coils Road lighting

CONTROL

PLC interface Heating element control Solenoid valves Optocoupling of sensors

MISCELLANEOUS

Transformer starting Power factor corrector Uninterrupted power supplies Energy source switching Capacitors control



All our solid state relays are fitted with back to back thyristors (power products: single phase, two phase, three phase) now use TMS² technology with a very high life expectancy compared to other products on the market (application note on request).

OKPAC Series

- · Versatile, easy and quick connections
- Removable IP20 Protection
- Same screwdriver for outputs and inputs
- Tightening on metal baseplate not on plastic
- Removable control terminals
- SSR, mains and load status.

- Output voltage from 24 to 690 VAC (600V-1200V-1600V peak)
- Very low zero-crossing level
- · Large and regulated AC and DC input voltage
- Control status LED
- EMC compatible for industrial environment
- UL/cUL, VDE (EN60950), IEC/EN60947-4-3, CE marking
- Items up to 2,000A and I2t>20,000A2s
- Protection against circuit breaker.

Versatile, easy & quick connections

POWER WIRING



Direct connection by wire or tip 2 x 10 AWG (6 mm2)

fine strand i.e. 32A 2 x 8 AWG (10 mm2) solid i.e. 50A



With tips with contained palm

Up to 4 AWG (25mm2) i.e. 85A Up to 1 AWG (50mm2) with or without special adaptations i.e. 150A



Screw with brake washers Better behavior with shocks and vibrations





Screws connection



Removable spring terminals



<u>Altech Corp.</u>®

SO9 Type

Typical applications : Resistive loads (AC-51)

- · Same footprint as standard industrial flatpack relays
- Zero cross
- Control status LED
 (SO7 / SO8 / SO9 / SOL)
 (SOR)
- IP20 protection



(SO9 range v	with regulated control current – control current <13mA									
	Product Thy reference ra		Switching voltage	Peak voltage	Control voltage	l²t	Dimensions mm				
	SO941460	12A	12-280VAC	600V	3-32VDC	128A ² s 🗌					
	SO942460	25A	12-280VAC	600V	3-32VDC	600A ² s					
	SO943460	40A	12-280VAC	600V	3-32VDC	1 250A ² s					
	SO945460	50A	12-280VAC	600V	3-32VDC	2 800A ² s	45 x 58.5 x 30				
	SO963460	40A	24-600VAC	1200V	3,5-32VDC	1 250A ² s	45 X 56,5 X 50				
	SO965460	60A	24-600VAC	1200V	3,5-32VDC	2 800A ² s					
	SO967460	90A	24-600VAC	1200V	3,5-32VDC	7 200A ² s					
	SO96846T	95A	24-600VAC	1200V	3,5-32VDC	11 250A ² s					

These products should be mounted on heatsinks in order to reach nominal current.

Frequently stocked item.

SO9 range with AC input										
Product reference	Thyristor rating	Switching voltage	Peak voltage	Control voltage	l ² t	Dimensions mm				
SO942860	25A	12-280VAC	600V	15-32VAC/10-30VDC	600A ² s	45 x 58.5 x 30				
SO942960	25A	12-280VAC	600V	185-265VAC/DC	600A²s	45 X 56,5 X 30				

These products should be mounted on heatsinks in order to reach nominal current.

S07 Type

Typical applications : Motors (AC-53), inductive loads and phase angle control applications.

- Same footprint as standard industrial flatpack relays
- · Random or instant switching
- Voltage protection on input (transil) and output (RC and VDR).

Product reference	Thyristor rating	Switching voltage	Peak voltage	Control voltage	l²t	Dimensions mm
SO745090	50A	12-275VAC	600V	3-32VDC	2 800A ² s	
SO763090 SO765090 SO767090 SO768090 SO769090	35A 50A 75A 95A 125A	24-510VAC 24-510VAC 24-510VAC 24-510VAC 24-510VAC	1200V 1200V 1200V 1200V 1200V 1200V	3,5-32VDC 3,5-32VDC 3,5-32VDC 3,5-32VDC 3,5-32VDC	1 250A ² s 2 800A ² s 7 200A ² s 16 200A ² s 24000A ² s	45 x 58,5 x 30
SO785060	50A	24-690VAC	1600V	3,5-32VDC	2 800A ² s	
SO789060	125A	24-690VAC	1600V	3,5-32VDC	22 000A ² s	

These products should be mounted on heatsinks in order to reach nominal current.



SO8 Type

Designed for most types of loads

- Same footprint as standard industrial flatpack relays
- Zero cross with low zero-crossing level (<12V)
- Voltage protection on input (transil) with very high immunity according to IEC/EN61000-4-4
- IP20 protection
- Control current < 13mA for all the voltage range at any operating temperature
- Control status LED

	Product reference	Thyristor rating	Switching voltage	Peak voltage	Control voltage	l²t	Dimensions mm
	SO842074	25A	12-275VAC	600V	3-32VDC	600A ² s	
	SO842974	25A	12-275VAC	600V	20-265VAC/DC	600A ² s	
	SO843070	35A	12-275VAC	600V	3-32VDC	1 250A ² s	
	SO843970	35A	12-275VAC	600V	20-265VAC/DC	1 250A ² s	
	SO845070	50A	12-275VAC	600V	3-32VDC	2 800A ² s	
	SO845970	50A	12-275VAC	600V	20-265VAC/DC	2 800A ² s	
	SO848070	95A	12-275VAC	600V	3-32VDC	16 200A ² s	
	SO849070	125A	12-275VAC	600V	3-32VDC	22 000A ² s	
	SO863070	35A	24-510VAC	1200V	3,5-32VDC	1 250A ² s	
	SO863970	35A	24-510VAC	1200V	20-265VAC/DC	1 250A ² s	
	SO865070	50A	24-510VAC	1200V	3,5-32VDC	2 800A ² s	
	SO865970	50A	24-510VAC	1200V	20-265VAC/DC	2 800A ² s	45 x 58,5 x 30
	SO867070	75A	24-510VAC	1200V	3,5-32VDC	7 200A ² s	45 X 56,5 X 50
	SO867970	75A	24-510VAC	1200V	20-265VAC/DC	7 200A ² s	
	SO868070	95A	24-510VAC	1200V	3,5-32VDC	16 200A ² s	
	SO868970	95A	24-510VAC	1200V	20-265VAC/DC	16 200A ² s	
	SO869070	125A	24-510VAC	1200V	3,5-32VDC	22 000A ² s	
	SO869970	125A	24-510VAC	1200V	20-265VAC/DC	22 000A ² s	
	00005000	504	04 000 / 40	10001		0.00042-	
	SO885060 SO885960	50A	24-690VAC	1600V	3,5-32VDC	2 800A ² s	
¥.		50A	24-690VAC	1600V	20-265VAC/DC	2 800A ² s	
RELAY	SO887060	75A	24-690VAC	1600V	3,5-32VDC	7 200A ² s	
_	SO888060	95A	24-690VAC	1600V	3,5-32VDC	16 200A ² s	
	SO889060	125A	24-690VAC	1600V	3,5-32VDC	22 000A ² s	



These products should be mounted on heatsinks in order to reach nominal current.

SOL Type

- low profile (h=16,3mm)
- · Same footprint as standard industrial flatpack relays

Flatpac® SSRs are mainly designed for applications where a PCB is used on the input or possibly on the output side. The small size of this relay makes it easy to use when room is restricted. Wiring will be facilitated as this relay also allows input or output cables to go any direction.

Product reference	Thyristor rating	Switching voltage	Peak voltage	Control voltage	l ² t	Dimensions mm
SOL942460	25A	12-280VAC	600V	3-32VDC	600A ² s	
SOL942960	25A	12-280VAC	600V	185-265VAC/DC	600A ² s	56 x 58,5 x 16,3
SOL965460	50A	24-600VAC	1200V	3,5-32VDC	2 800A ² s	

These products should be mounted on heatsinks in order to reach nominal current.

SOR Type

With removable input connector - Spring terminals. Designed for most types of loads.

Product reference	Thyristor rating	Switching voltage	Peak voltage	Control voltage	l²t	Dimensions mm
SOR842074	25A	12-275VAC	600V	3-32VDC	600A ² s	
SOR865070	50A	24-510VAC	1200V	3,5-32VDC	2 800A ² s	45 x 58,5 x 30
SOR867070	75A	24-510VAC	1200V	3,5-32VDC	7 200A ² s	

These products should be mounted on heatsinks in order to reach nominal current.





<u>Altech Corp.</u>®

Performances & Reliability

- Maximum voltage up to 1600V (690VRMS), 600VAC and 1200VAC as standard.
- Thyristor rating up to 75A.
- Large input range : 3-32VDC with regulated current models.
- AC input control available.
- Input status yellow LED.
- Over-voltage protection on input.
- New generation of TMS² technology for thyristors for a longer life expectancy.
- Mounting screws compatible with all hockey puck style relays (SO and SC type).
- Quick and easy connections.
- Designed according to European standards EN60947-4-3 (IEC947-4-3) and EN60950 (VDE0805 reinforced insulation) -IEC62314-UL-cUL.
- IP20 protection with removable fl aps (SU range) or cover (SA range) Other devices available as an option : RC snubber, VDR, self activation.

SA

- Transparent protective cover
- · For mounting on your heatsink or panel mount
- SA8 : designed for most types of loads / integrated VDR protection
- SA9 : designed for resistive loads AC-51

Product reference	Thyristor rating	Thyristor Switching rating voltage		Control voltage	l ² t	Dimensions mm
SA842070	25A	12-275VAC	600V	3-32VDC	600A ² s	
SA941460	12A	12-280VAC	600V	3-32VDC	128A ² s	
SA942460	25A	12-280VAC	600V	3-32VDC	450A ² s	22,5 x 90 x 42
SA945460	50A	12-280VAC	600V	3-32VDC	1 680A ² s	
SA963460	35A	24-600VAC	1200V	3,5-32VDC	882A ² s	
SA965460	50A	24-600VAC	1200V	3,5-32VDC	1 680A ² s	

These products should be mounted on heatsinks in order to reach nominal current.

SAL/SAM

- Transparent protective cover
- "Ready to use" with 22,5 or 45mm heatsinks included
- SAx9 : designed for resistive loads AC-51.

Product reference	Thyristor rating	Max.switchin current at 25°C	^g Switching voltage	Peak voltage	Control voltage	l²t	Dimensions mm		
SAL941460	12A	12A	12-280VAC	600V	3-32VDC	128A ² s			
SAL942460	25A	23A	12-280VAC	600V	3-32VDC	450A ² s	00 E y 00 y 110		
SAL963460	35A	30A	24-600VAC	1200V	3,5-32VDC	882A ² s	22,5 x 90 x 112		
SAL965460	50A	32A	24-600VAC	1200V	3,5-32VDC	1 680A ² s_			
SAM943460 35A 32A 12-280VAC 600V 3-32VDC 882A ² s 45 x 90 x 112 SAL/SAM with low input current - control current <10mA									
SAL961360	15A	15A	24-600VAC	1200V	6-32VDC	882A ² s	22.5 x 90 x 112		
SAL962360	25A	23A	24-600VAC	1200V	6-32VDC	882A ² s	22,5 × 30 × 112		
SAM963360	35A	32A	24-600VAC	1200V	6-32VDC	882A ² s	45 x 90 x 112		
SAM965360	50A	45A	24-600VAC	1200V	6-32VDC	1 680A ² s	45 X 90 X 112		

Compact Solution

The 22,5 mm pitch of our Solid State contactors reduces space to the minimum Reduced assembling time, easy cabling Reduced maintenance thanks to a very long life expectancy

One single screw driver for input and output



SA range with screw connection on inputs.





The 22,5mm pitch SSR solution! Smart Solid State Relays with optional modules

SU

- Removable fl aps for protection
- For mounting on your heatsink or panel mount.
- SU7 : designed for motors AC-53 and inductive loads. Also use in phase angle control systems.
- · SU8 : designed for most types of loads / integrated VDR protection
- SU9 : designed for resistive loads AC-51.

Product reference	Thyristor rating	Switching voltage	Peak voltage	Control voltage	l ² t	Dimensions mm
SU765070	50A 24-510VAC		1200V	3,5-32VDC	1 680A ² s	
SU842070	25A	12-275VAC	600V	3-32VDC	600A ² s	
SU842970	25A	12-275VAC	600V	180-240VAC	600A ² s	
SU865070	50A	24-510VAC	1200V	3,5-32VDC	1 680A ² s	
SU865970	50A	24-510VAC	1200V	180-240VAC	1 680A ² s	22.5 x 90 x 42
SU867070	75A	24-510VAC	1200V	3,5-32VDC	7 200A ² s	22,5 X 90 X 42
SU942460	25A	12-280VAC	600V	3-32VDC	600A ² s	
SU963460	35A	24-600VAC	1200V	3,5-32VDC	882A ² s	
SU965460	50A	24-600VAC	1200V	3,5-32VDC	1 680A ² s	
SU967460	75A	24-600VAC	1200V	3,5-32VDC	7 200A ² s	



These products should be mounted on heatsinks in order to reach nominal current.

SUL/SUM

- Removable flaps for protection
- "Ready to use" with 22,5 or 45mm heatsinks included.
- SUx7 : designed for motors AC-53 and inductive loads.
- SUx8 : designed for most types of loads / integrated VDR protection
- SUx9 : designed for resistive loads AC-51

Product reference	Thyristor rating	Max.switchin current at 25°C	Switching voltage	Peak voltage	Control voltage	l²t	Dimensions mm
SUL765070	50A	32A	24-510VAC	1200V	3,5-32VDC	1 680A ² s	
SUL842070 SUL842770 SUL865070 SUL865770 SUL865970 SUL865970 SUL867070	25A 25A 50A 50A 50A 75A	23A 23A 23A 32A 32A 32A 32A 35A	12-275VAC 12-275VAC 12-275VAC 24-510VAC 24-510VAC 24-510VAC 24-510VAC	600V 600V 1200V 1200V 1200V 1200V 1200V	3-32VDC 18-30VAC/DC 160-240VAC 3,5-32VDC 18-30VAC/DC 160-240VAC 3,5-32VDC	600A ² s 600A ² s 600A ² s 1 680A ² s 1 680A ² s 1 680A ² s 7 200A ² s	22,5 x 90 x 112
SUL942460 SUL963460 SUL965460 SUL967460	25A 35A 50A 75A	23A 30A 32A 35A	12-280VAC 24-600VAC 24-600VAC 24-600VAC	600V 1200V 1200V 1200V	3-32VDC 3,5-32VDC 3,5-32VDC 3,5-32VDC	600A ² s 882A ² s 1 680A ² s 7 200A ² s	
SUM865070 SUM867070	50A 75A	45A 45A	24-510VAC 24-510VAC	1200V 1200V	3,5-32VDC 3,5-32VDC	1 680A²s 7 200A²s	45 x 90 x 112







SU range with pluggable connector on inputs.


SOLID STATE RELAYS Two Phase Solid State Relays

Three Phase units are available upon request.


<u>Altech Corp.</u>

Our two-phase range provides two solid state relays in a compact standard 45 mm enclosure. They are perfectly adapted to three phase applications with breaking of two phases only.

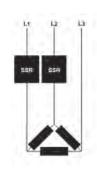
wiring examples



2 load control wiring Single phase



Two-phase SSR SOB to control heaters connected in star (for balanced low voltage loads without neutral connection)



Two-phase SSR SOB to control heaters connected in delta (for high voltage, balanced or unbalanced loads)

SCB5 / SOB5

We offer various kinds of two-phase SSRs with Faston terminals.

Product reference	Thyristor rating	Switching voltage	Peak voltage	Control voltage	l ² t	Specifications	Dimensions mm	Fig n°
SCB564310	2x40A	24-510VAC	1200V	5-30VDC	610A ² s	zero-cross / 2 controls	44,8 x 58,5 x 27	1
SOB542460	2x25A	12-280VAC	600V	3-32VDC	265A ² s	zero-cross / 2 controls		2
SOB562460	2x25A	24-600VAC	1200V	3,5-32VDC	265A ² s	zero-cross / 2 controls	45 x 58,5 x 27	2
SOB544330	2x40A	12-275VAC	600V	8-30VDC	882A ² s	zero-cross / 2 controls		3
SOB564330	2x40A	24-510VAC	1200V	8-30VDC	882A ² s	zero-cross / 2 controls	45 x 58,5 x 27	3

These products should be mounted on heatsinks in order to reach nominal current.



• Power and control connections by FASTON terminals



- Double input with connector CE100F ITWPANCON type or similar.
- Power connection by FASTON 6,3mm terminals with IP20 protection.

solid state relays Two-phase Solid State Relays

Three Phase units are available upon request.

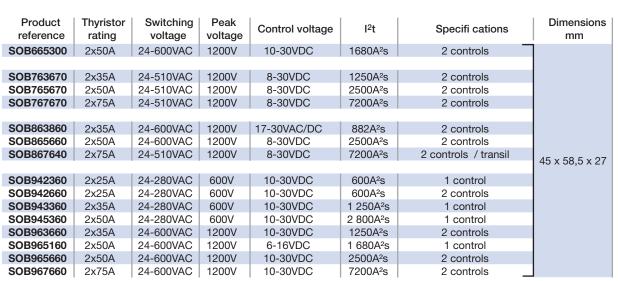


Two-phase relays in okpac® IP20 housing. Removable connector for control allowing many wiring possibilities eg. springs, screw and so on (please consult us).

SOB6 : zero-cross - double input with connector CE100F ITWPANCON type or similar SOB7 : random

SOB8 : zero-cross – designed for most types of loads SOB9 : zero-cross – resistive loads AC-51

• Connectors to be ordered separately.



On request : 1600V peak version, 75A version, overvoltage protection option available. For SOB6 range : other rating on request, TVS (Transient Voltage Suppression) protection possible.

These products should be mounted on heatsinks in order to reach nominal current.

SCB

SCB6 : zero-cross – control connections with pins SCB8 : zero-cross – designed for most types of loads SCB9 : zero-cross – resistive loads AC-51



Product reference	Thyristor rating	Switching voltage	Peak voltage	Control voltage	l²t	Specifi cations	Dimensions mm
SCB665300	2x50A	24-600VAC	1200V	8-35VDC	1500A ² s	1 control	
SCB865300	2x50A	24-600VAC	1200V	10-30VDC	1500A ² s	1 control	
SCB865600	2x50A	24-600VAC	1200V	10-30VDC	1500A ² s	2 controls	
							44,8 x 58,5 x 27
SCB941300	2x12A	12-280VAC	600V	8-30VDC	72A ² s	1 control	
SCB942600	2x25A	12-280VAC	600V	8-30VDC	288A ² s	2 controls	
SCB962600	2x25A	24-600VAC	1200V	8-30VDC	265A ² s	2 controls	
SCB965600	2x50A	24-600VAC	1200V	8-30VDC	1500A ² s	2 controls	

Protection cover : see accessories (1K470000).

These products should be mounted on heatsinks in order to reach nominal current.





solid state relays Heatsinks & Accessories



Product reference	Thermal characteristics	Specifi cations	Dimensions mm	Relay type	Fig n°
WF031100	0,3K/W	ventiled for DIN rail or screw - fan supply 230Vac	110 x 120 x 145	SO, SC, SG, SGT, SVT	1
WF031200	0,3K/W	ventiled for DIN rail or screw - fan supply 24Vdc	110 x 120 x 145	SO, SC, SG, SGT, SVT	1
WF050000	0,55K/W	DIN rail adaptor as option	110 x 100 x 200	SO, SC, SG, SGT, SVT	2
WF070000	0,75K/W	DIN rail adaptor as option	110 x 100 x 100	SO, SC, SG, SGT, SVT	3
WF115100	0,9K/W	for DIN rail or screw	110 x 100 x 90	SO, SC, SG, SGT, SVT	4
WF112100	1K/W	for DIN rail or screw	49,5 x 117,5 x 120	SA, SU	5
WF108110	1,1K/W	for DIN rail or screw	89,8 x 81 x 98,02	SO, SC	6
WF121000	1,2K/W	for DIN rail or screw	100 x 40 x 100	SO, SC, SG, SGT, SVT	7
WF210000	2,1K/W	DIN rail adaptor as option	96 x 41 x 55	SO, SC	8
WF151200	2,2K/W	for DIN rail or screw	45 x 73 x 80	SO, SC, SA, SU	9
WF311100	3K/W	for DIN rail or screw	22,5 x 73 x 80	SA, SU	10

The Rth values are given for a temperature of 50°C in calm air. Other dimensions available on request.



SOLID STATE RELAYS Other Models

Altech Corp.®

Solid State Relays FASTON Terminals for a quick connection!

Solid State Relays with "FASTON" terminals are appropriate mainly for the food industry and for switching current < 20A. We offer a wide range of "FASTON" solutions.





Solid State Relays Three-phase

Relays for controlling three-phase loads. Models are available, with ratings up to 125 amps per phase, with either AC or DC input, random or zero-cross output.



Solid State Relays Three Phase Motor Control

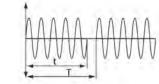
Three-phase contactors with heatsink and DIN rail mounting. Fitted with a LED indicators, and RC and VDR network protection this range is designed to control resistive loads (AC-51) or for motor control (AC-53).



No external power supply required.

Solid State Relays Analogue Control Relays

Have an analog input isolated from the mains to proportionally vary the cyclic operating ratio of a load (t/T).



SOLID STATE RELAYS Other Models

Altech Corp.®



Solid State Relays Three Phase Proportional Controllers

Our SGTA range is a complementary range to the three-phase proportional controllers SVTA.

8-32V external power supply required.

Solid State Relays DC Relays

These relays are designed to switch DC loads e.g solenoid valves, brakes, indicators, motors.

Nominal current



MOSFET

for applications where overcurrent capability and low dissipated power are needed.

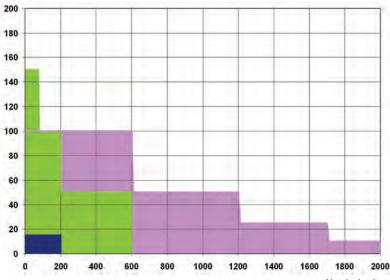
Bipolaire

for applications where low control current is needed.



IGBT Technologies

for high voltage applications (> 600 VDC)



Nominal voltage

Solid State Relays PCB Relays

For PCB mounting in 2.5 and 5 Amp versions.



SOLID STATE RELAYS Index




| Part No. Page |
|---------------|---------------|---------------|---------------|---------------|
| 1K199000 11 | SAM9633607 | SO869970 6 | SOL942460 6 | WF112100 11 |
| 1K460000 11 | SAM9653607 | SO885060 6 | SOL942960 6 | WF115100 11 |
| 1K470000 11 | SCB564310 9 | SO885960 6 | SOL965460 6 | WF121000 11 |
| 1K522000 11 | SCB665300 10 | SO8870606 | SOR8420746 | WF151200 11 |
| 1K523000 11 | SCB865300 10 | SO8880606 | SOR8650706 | WF210000 11 |
| 1LD00400 11 | SCB865600 10 | SO8890606 | SOR8670706 | WF311100 11 |
| 1LD00500 11 | SCB941300 10 | SO9414605 | SU7650708 | |
| 1LD12020 11 | SCB942600 10 | SO942460 5 | SU8420708 | |
| 1LK00100 11 | SCB962600 10 | SO9428605 | SU8429708 | |
| 1LK00200 11 | SCB965600 10 | SO9429605 | SU8650708 | |
| 1LK00300 11 | SO7450905 | SO9434605 | SU8659708 | |
| 1LK00700 11 | SO7630905 | SO945460 5 | SU8670708 | |
| 1LW00000 11 | SO765090 5 | SO9634605 | SU9424608 | |
| 1LWD0000 11 | SO767090 5 | SO965460 5 | SU9634608 | |
| 1LWD1202 11 | SO768090 5 | SO967460 5 | SU9654608 | |
| 1LWP2300 11 | SO769090 5 | SO96846T5 | SU967460 8 | |
| 1LWP2400 11 | SO785060 5 | SOB542460 9 | SUL765070 8 | |
| 1MZ09000 11 | SO789060 5 | SOB5443309 | SUL842070 8 | |
| 5TH15000 11 | SO842074 6 | SOB5624609 | SUL842770 8 | |
| 5TH21000 11 | SO842974 6 | SOB5643309 | SUL842970 8 | |
| 5TH23000 11 | SO843070 6 | SOB665300 10 | SUL865070 8 | |
| 5TH24000 11 | SO843970 6 | SOB763670 10 | SUL865770 8 | |
| SA8420707 | SO845070 6 | SOB765670 10 | SUL865970 8 | |
| SA9414607 | SO845970 6 | SOB767670 10 | SUL867070 8 | |
| SA9424607 | SO848070 6 | SOB863860 10 | SUL942460 8 | |
| SA9454607 | SO849070 6 | SOB865660 10 | SUL963460 8 | |
| SA9634607 | SO863070 6 | SOB867640 10 | SUL965460 8 | |
| SA9654607 | SO863970 6 | SOB942360 10 | SUL967460 8 | |
| SAL9414607 | SO865070 6 | SOB942660 10 | SUM865070 8 | |
| SAL9424607 | SO865970 6 | SOB943360 10 | SUM867070 8 | |
| SAL9613607 | SO867070 6 | SOB945360 10 | WF031100 11 | |
| SAL9623607 | SO867970 6 | SOB963660 10 | WF031200 11 | |
| SAL9634607 | SO868070 6 | SOB965160 10 | WF050000 11 | |
| SAL9654607 | SO868970 6 | SOB965660 10 | WF070000 11 | |
| SAM9434607 | SO869070 6 | SOB967660 10 | WF108110 11 | |
| | | | | |

Other Great Altech Products



Smart Relays and Digital Timers



Supports up to 48 I/Os (32 digital inputs & 16 digital outputs). DST Feature Available. Backlit LCD Screen for display & modification of pre-selected parameters of functional blocks, viewing I/O status and programming on the device. PC software for programming, online & offline simulation, documentation & printing. Designed for use in automation for commercial & Industrial sectors. Modbus Communication. UL 508 (UL File No. E352868), IEC 61000-3-2 and IEC 61000-4-2-1~11. 250 lines of ladder programming. 16 soft text messages, Time Switches, Compare Counters, Timers, Counters & 12 analog functions.

Current Limiting Circuit Breakers



Industrial Enclosures

Altech Corp.

Altech Current Limiting Circuit Breakers Current limiting circuit breakers minimizes the short circuit current to a relatively small amount in an extremely short time. This minimizes the harmful short circuit potential energy. Features include:

- · DIN Rail Mounted
- 17.5mm width
- Thermal Magnetic
- AC: 240V, 480Y/277V AC, 50/60Hz
- DC: 125V DC (1 pole); 250V DC (2pole)

Altech offers a broad selection of non-

Enclosures to meet your diverse design

requirements. Sizes range from 1.97 x 2.05

x 1.38 to 35.43 x 11.81 x 5.59 inches.

aluminum. Polycarbonate and aluminum

series have been recently expanded. Protection up to IP67 (NEMA 4, 4X).

Smooth sidewalls or sidewalls with

knockouts. Enclosures can be mounted

directly onto a panel, frame or other

mounting surfaces. EMI / RFI Coating is

available. Competitive cover printing is

include

and aluminum Industrial

polypropylene, ABS or

Hinge Kits. Customization

polycarbonate,

- · 10kA Short Circuit · Interrupting Capacity
- HACR Type 40°C
- · Line/Load reversible

metallic

Materials

available.

available.

polvstvrene.

Interface Modules and Power Supplies



Altech offers a wide range of DIN Rail or panel mount cable interface modules, relay interface modules, power supplies, carrier modules, and custom designed modules. Cable to connector models include: D-Sub connectors, ribbon cable connectors, and Dip socket connectors to terminals. Standard relay modules from 1 to 16 channels, and safety relay modules from 1 to 16 channels and up to 10 poles are included. The catalog also contains switching power supplies, linear power supplies, and custom designed interface modules

Altech offers a NEW Terminal Block catalog

with the most competitively priced blocks in

the industry. We feature screw and spring

clamp models for DIN rail and panel mount applications. This advanced line of wire

termination products will increase your design

options and help to get the job done more efficiently. Our line of blocks include feed-

through (single, double or triple level),

distribution, ground, fuse, disconnect,

thermocouple, surge suppressor and

indicator. A wide variety of accessories, tools

and ferrules are available.

Terminal Blocks



Liquid Tight Strain Reliefs



This 64-page catalog introduces Altech's full line Liquid Tight Strain Reliefs (Cord Grips) which are used to seal cable entries, keep contaminant's from entering enclosures, provide strain relief and thus reduce stress on components and termination points inside enclosures. Available in standard, highperformance, and economy versions, functions include Straight-Through, Increased Strain Relief, Bend Protection, Pull/Bend

Protection, Multi-conductor, Flat Cable and EMI/RFI. They can be used with almost any type of cable, cord or conductor - solid, stranded, flat, shielded, high temperature, etc.

DIN Rail Power Supplies



Altech DIN RAIL mountable power supplies have Universal AC input. They are suitable for industrial and automation applications. UL508 Listed or UL Recognized. Single and Three phases up to 960W. Outputs of 5V, 12V, 15V, 24V and 48V. Class 2 devices are available. Installed on DIN rail TS35/ 7.5 or 15. Protections of Short circuit / Overload / Overvoltage / Over temperature. Cooling by free air convection. All-In-One DC-UPS, battery based. Ultra Capacitor DC-UPS, no battery required. Worldwide approvals. 3 year warranty.

Motor Disconnect Switches



Altech's line of Motor Disconnect Switches are UL 508 listed as Manual Motor Controllers for AC Motor Starting Across-the-line and AC General use. This new 16 page catalog includes the 3 different handle designs, which are all available in gray/black or yellow/red housings. Electrical ratings are 25-150A / 600V. The switches are non-fused DIN Rail mountable. Neat features include: snap-on auxiliary switches, door mounting kit and a retrofit 30A fuse holder. Also featured are Enclosed Motor Disconnect Switches & Fused Enclosed Motor Disconnect Switch (30A) in plastic or stainless housings.

altechcorp.com Quality <u>Altech Corp.</u> ® Endorsed Company ISO 9001:2008 **Altech Search** Distributors Contact Rep/Disti Login Altech Mexico Home Stock Check Information News Google-0 WEB TOOLS New Products and Promotions Altech Videos **Product Crossings Request for Quote** AS SHORT AS Week Turn Around Sample Request **Catalog Request** eBook Catalog TOM ASSEM PRODUCT MENU ATEX Products Valued Added Services and **Circuit Protection / Control** Connectors Imprinting **Component Carrier Modules** Enclosures **Relay Modules** Foot Switch Assemblies European Spare Parts Light Assemblies **DIN Rail Assemblies** Click for your local Digital Panel Meters ALTECH REPRESENTATIVE Interface Modules **Enclosure Milling** Foot Switches Interface Modules **Serving the Automation & Control Industry** Panel Accessories **Power Supplies Since 1984** Power Semi-Conductors **CIRCUIT PROTECTION** Programmable Controllers Circuit Bushar Contactors, Motor European Push Buttons & Pilot Lights Protection & Power Overload Disconnect Fuses & Devices Distribution 0 **Relays**, Manual Switches Holders **Motor Starters**

ENCLOSURES

Industrial

Enclosures

& ATEX

DIN

Enclosures

Industrial

Rectangular

Connectors

Relavs

Sensors

Safety Switches & Enclosures

Solid State Relays

Terminal Blocks

Altech Corporation 35 Royal Road Flemington, NJ 08822-6000 P 908.806.9400 • F 908.806.9490 www.altechcorp.com

CONNECTORS

6

Pin & Sleeve

Devices

Altech Corp.® 779-082016-2M Printed August 2016



Receptacles

X-ON Electronics

Largest Supplier of Electrical and Electronic Components

Click to view similar products for Solid State Relays - Industrial Mount category:

Click to view products by Altech manufacturer:

Other Similar products are found below :

D2440-C H10CA4890 D4875C 1395831-1 1616010-6 BR312BY A-1326 H10CA4850 H12CA4890VL RA2410-D06 RA2410HA06T W230E-1-12 W230T-3-12 1-1617030-3 1-1617033-7 MS2-D2420 MS2-D2430 A-1440 RJ1P60V50E RN1F48I50 70.362.1028.0 Z5.509.0828.0 G3SD-Z01P-PE DC24 77.55.8.230.8650 RN1F12V50 RJ1P60I30E RJ1P60V30E PLC-OPT- 12DC/300DC/1 PLC-OPT-24DC/V8C/SEN SMT8628521 ESUC0480 SAL962360 SRH3-2415 SUL942460 G3PH-5150B DC5-24 SSP1D425BDT 1127700000 G3PH-5150BAC100-240 1548740-1 GN325DSZH GN350ASZH GN325ASZH GN350DSZH RKD2A60D50P RK2A60D50P RK2A60D75P PVG612 CPC1008N RGC1A23D15KKE RGC1A60D25KKE