



## **CONTENT PAGE**

### **BERGSTIK® 2.54MM UNSHROUDED HEADERS**

Doverview————————————————————————————————————	3
For Pin-in-Paste Processes	4-7
Vertical Headers Standard sizes ————————————————————————————————————	8-9
Vertical Headers Special sizes ————————————————————————————————————	10-11
Continuous Headers ————————————————————————————————————	12-13
Right Angle Headers Standard sizes	14-15
Right Angle Headers Special sizes	16-17
Stacking Headers ————————————————————————————————————	18-19



# BERGSTIK® 2.54MM UNSHROUDED HEADERS

#### **OVERVIEW**

BergStik® 2.54mm unshrouded headers are available in surface-mount (SMT), through-hole (THT), press-fit, stacking and pin-in-paste (PIP) versions. Designed in single and double row, they are available in straight or right angle options, from 2 to 72 positions.

Featuring a "breakaway" design, each connector can be cut or broken to length to suit the application profile. The maximum current rating is 3A per contact.

This product range is extended with BergStik® 2.54mm unshrouded vertical headers in 0.25µm plating, available in standard sizes. It offers an economical solution for various applications. It is also specified up to 100 mating cycles.


BergStik® product range provides Board-to-Board, Wire-to-Board and Cable-to-Board interconnect solutions for all electronic equipment and devices.



FEATURES	BENEFITS
High temperature thermoplastic material	Reflow compatible
<ul> <li>Variable spacing height for stacking headers</li> </ul>	Cater to a wide range of applications
Allow dual entry; mating from top or bottom	<ul> <li>Suitable for mezzanine application and gives more flexibility in meeting different stack height requirements</li> </ul>
<ul> <li>Blank 0.64mm square contacts presents 4 surfaces of equal quality</li> </ul>	Can be used for wire wrapping
Standoff design	Allows cleaning to remove soldering contamination
Duplex plating	Cost-efficient
Tin-lead plating in press-fit area	Easy pin insertion onto PCB
Retention legs option	High retention force onto PCB
<ul> <li>Press-fit designed to fit 1.02mm diameter hole, solder-to- board product</li> </ul>	Same layout on THT and press-fit
Meets DIN 41651 specification, HE13 and BT D2632	Qualified product

## **▶** BOARD/WIRE-TO-BOARD CONNECTORS

# BERGSTIK® UNSHROUDED HEADERS FOR PIN-IN-PASTE PROCESSES



Pin-in-Paste (PIP) technology allows the use of THT products in SMT manufacturing processes. THT connectors are automatically or manually soldered to PCB, and soldered in the same operation as the SMT connectors. Mechanical strength is retained through THT leads. This process is critical for applications in industrial and automotive markets.

#### **PRODUCT**

#### **PLASTIC MATERIAL**

BergStik® PIP headers are moulded in high temperature thermoplastic. The headers are able to withstand exposure to 260°C peak temperature for 30 seconds maximum in a convection, infrared or vapor phase reflow oven.

#### **HOUSING DESIGN**

A special housing has been developed for the double row straight product. A row of higher standoffs has been placed in the longitudinal center axis, between both rows of pins for a good solder paste deposit around the pin. Please follow the stencil design guidelines TA-894 and TA-897 on the following page in order to avoid solder paste deposit under the standoffs.

## **▶** BERGSTIK® UNSHROUDED HEADERS FOR PIN-IN-PASTE PROCESSES



#### **APPLICATION**

FCI's application guideline helps to achieve optimum performance for BergStik® PIP process.

#### STENCIL DESIGN

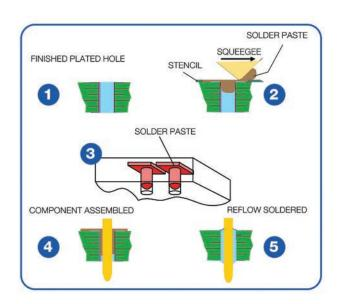
The stencil design is crucial for a good solder joint. It determines the amount of paste and the position of the paste print on the board. Each PCB hole has its own stencil aperture with enough spacing in between to allow separate solder deposits. This prevents solder robbing from one hole to another and ensures the correct amount of solder paste for each hole. The print position is placed asymmetrical to optimize the flow of molten solder paste.

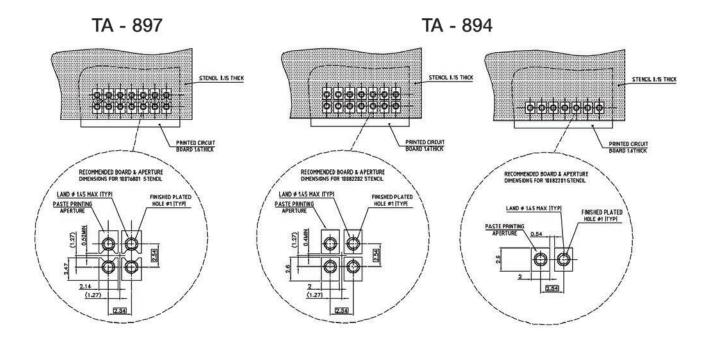
#### **PASTE APPLICATION**

The amount of paste for each hole depends on the soldering process parameters and the degree of hole filling. It is recommended to apply the squeegee at a 45° angle. You can use a smaller angle for an even greater degree of hole filling. The squeegee moves in parallel with the shorter sides of the stencil apertures.

#### **BOARD LAYOUT**

Please use a hole of 1.00 + /- 0.05 mm for an optimum paste deposit. For automatic pick-and place, lean towards the upper end of the tolerance. Refer to TA-894 for further information.





# **▶ BERGSTIK® UNSHROUDED HEADERS**FOR PIN-IN-PASTE PROCESSES

#### **TECHNICAL INFORMATION**

#### **MATERIALS**

- · Housing: PCT
- · Color: Black
- Flammability Rating: UL94V-0
- Pins: Copper Alloy
- Plating: Selective Gold or GXT or full Tin over 1.2µm Nickel

#### **ELECTRICAL PERFORMANCE**

- Current Rating: 3A per contact
- Insulation Resistance: 5000M $\Omega$  min.
- Dielectric Withstanding Voltage: 1500V

#### **ENVIRONMENTAL**

• Operating Temperature: -65°C to +130°C

#### **MECHANICAL PERFORMANCE**

· Retention Force: 8.8N min

#### **SPECIFICATIONS**

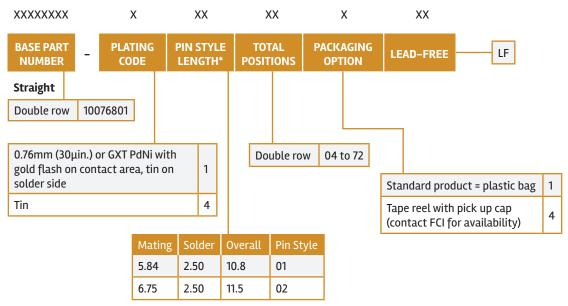
- 🔊 File no. E66906
- **G** File no. LR46923
- Product Drawing: 10076801/ 10082201/ 10082202
- Product Specification: BUS-12-019

#### **APPROVALS AND CERTIFICATIONS**

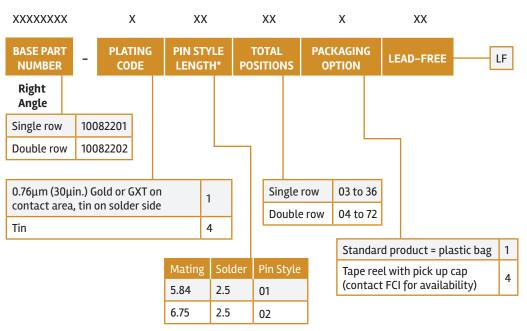
 RoHS compliant according to the European Union Directive 2002/95/IEC

## **▶ BERGSTIK® UNSHROUDED HEADERS FOR PIN-IN-PASTE PROCESSES**





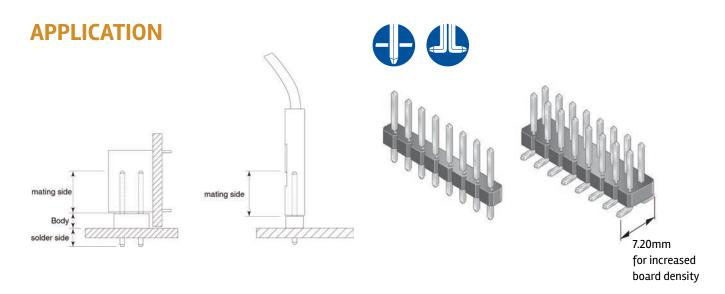
<sup>\*</sup>Other pin style are available upon request



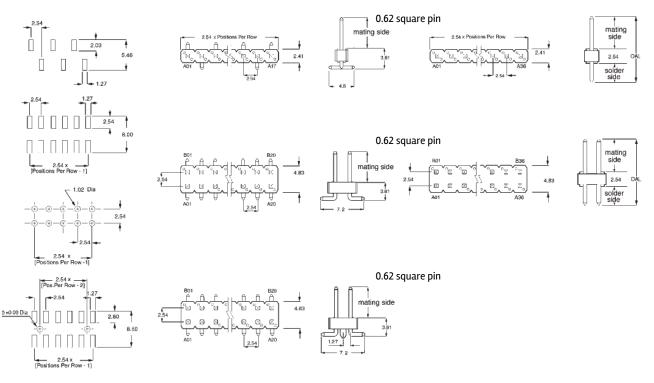
<sup>\*</sup>Other pin style are available upon request

# **BOARD/WIRE-TO-BOARD CONNECTORS**

# BERGSTIK® UNSHROUDED VERTICAL HEADERS STANDARD SIZES



#### **PRODUCT**



**Recommended PCB Layouts** 

## **▶ BERGSTIK® UNSHROUDED**VERTICAL HEADERS STANDARD SIZES



#### TECHNICAL INFORMATION

#### **MATERIALS**

- Housing: High temperature thermoplastic, Black
- Flammability Rating: UL94V-0
- · Pin: Phosphor-bronze
- Plating: Gold or Tin over 1.27μm (50μin.) Nickel

#### **ELECTRICAL PERFORMANCE**

- · Current Rating: 3A per contact
- Insulation Resistance: 5000M $\Omega$  min.
- · Dielectric Withstanding Voltage: 1500V

#### **ENVIRONMENTAL**

• Operating Temperature: -65°C to +125°C

#### **MECHANICAL PERFORMANCE**

· Retention Force: 9N min.

#### **SPECIFICATIONS**

- 51 File no. E66906
- **G** File no. LR46923
- Product Drawing: 77311/77313/98401/95278
- Product Specification: BUS-12-114
- Tape and Reel Packaging Data: TA-840

#### **APPROVALS AND CERTIFICATIONS**

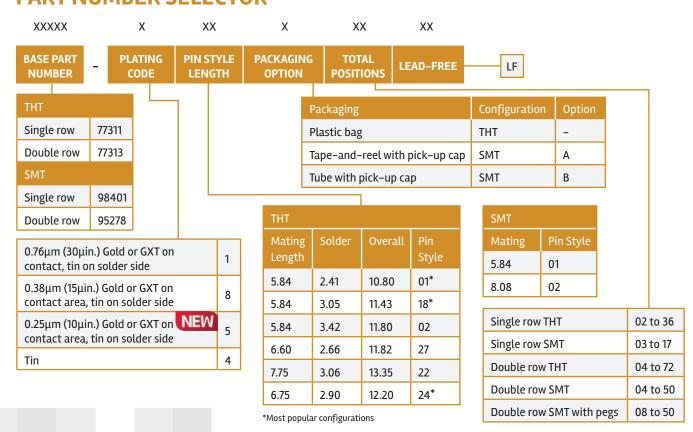
 RoHS compatible according to the European Union Directive 2002/95/IEC

#### **PACKAGING**

- Bags
- Optional: Tubes or tape-and-reel with pick-up cap (only applicable for SMT pin style 01)

#### **PROCESSING INFORMATION**

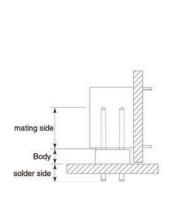
- Compatible with wave, vapor-phase, and (for SMT) IR reflow soldering processes
- · Recommended IR profile TA 842 for SMT

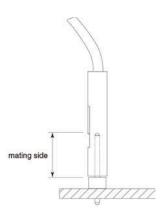



# **BOARD/WIRE-TO-BOARD CONNECTORS**

# BERGSTIK® UNSHROUDED VERTICAL HEADERS SPECIAL SIZES

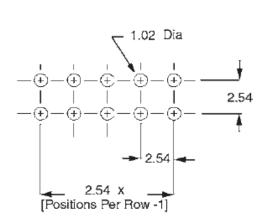
#### **APPLICATION**

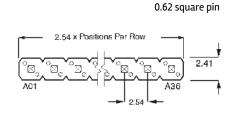


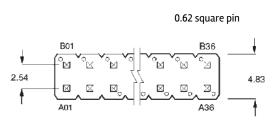


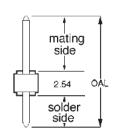


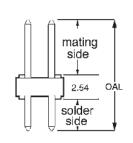
#### **PRODUCT**











#### **Recommended PCB Layouts**



#### **TECHNICAL INFORMATION**

#### **MATERIALS**

- · Housing: High temperature thermoplastic, Black
- Flammability Rating: UL94V-0
- Pin: Phosphor-bronze
- Plating: Gold or Tin over 1.27μm (50μin.) Nickel

#### **ELECTRICAL PERFORMANCE**

- · Current Rating: 3A per contact
- Insulation Resistance: 5000M $\Omega$  min
- Dielectric Withstanding Voltage: 1500V

#### **ENVIRONMENTAL PERFORMANCE**

• Operating Temperature: -65°C to +125°C

#### **MECHANICAL PERFORMANCE**

- · Retention Force: 9N min.
- Retentive Leg Insertion Force: >44.48N max.
- · Retentive Leg Board Retention: 2.22N

#### **SPECIFICATIONS**

- 5 File no. E66906
- **G** File no. LR46923
- Product Drawing: 68000/67996
- Product Specification: BUS-12-114

#### **APPROVALS AND CERTIFICATIONS**

 RoHS compatible according to the European Union Directive 2002/95/IEC

#### **PACKAGING**

- Bags
- Optional: Tubes or tape-and-reel with pick-up cap (only applicable for SMT pin style 01)

#### PROCESSING INFORMATION

Compatible with wave, vapor-phase, and IR reflow soldering processes

#### PART NUMBER SELECTOR

Customize your own part number using custom dimensions (Please allow for initial setup on our system)



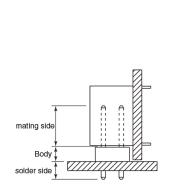
Note: 1. The total combined dimension for mating and solder side may not exceed 27mm

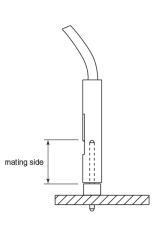
- 2. Standard packaging in bulk
- 3. Special packaging availability upon request

# **▶** BOARD/WIRE-TO-BOARD CONNECTORS

# BERGSTIK® UNSHROUDED CONTINUOUS HEADERS

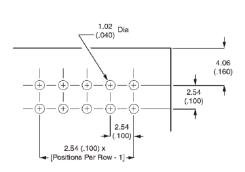
#### **APPLICATION**

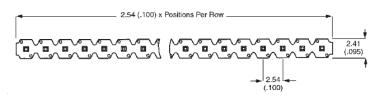


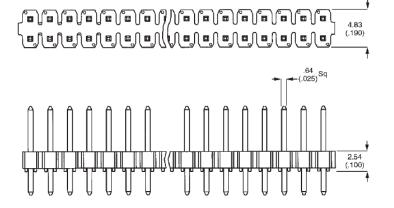




#### **PRODUCT**







**Recommended PCB Layouts** 

## BERGSTIK® UNSHROUDED CONTINUOUS HEADERS



#### **TECHNICAL INFORMATION**

#### **MATERIALS**

- · Housing: High temperature thermoplastic, Black
- Flammability Rating: UL94V-0
- · Pin: Phosphor-bronze
- Plating: Gold or Tin over 1.27μm (50μin.) Nickel

#### **ELECTRICAL PERFORMANCE**

- · Current Rating: 3A per contact
- Insulation Resistance: 5000M $\Omega$  min
- Dielectric Withstanding Voltage: 1500V

#### **ENVIRONMENTAL PERFORMANCE**

• Operating Temperature: -65°C to +125°C

#### **MECHANICAL PERFORMANCE**

· Retention Force: 9N min.

#### **SPECIFICATIONS**

- 🔊 File no. E66906
- **G** File no. LR46923
- Product Drawing: 54101/ 54102/ 77311/ 77313
- Product Specification: BUS-12-059

#### **APPROVALS AND CERTIFICATIONS**

 RoHS compatible according to the European Union Directive 2002/95/IEC

#### **PACKAGING**

• Reel

#### **PROCESSING INFORMATION**

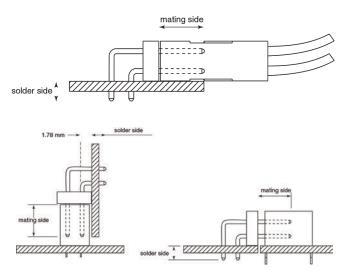
Compatible with wave, vapor-phase, and IR reflow soldering processes



# **BOARD/WIRE-TO-BOARD CONNECTORS**

# BERGSTIK® UNSHROUDED RIGHT ANGLE HEADERS STANDARD SIZES

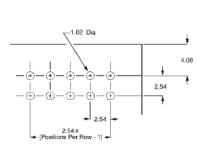
#### **APPLICATION**

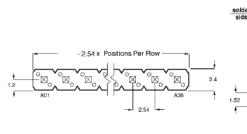


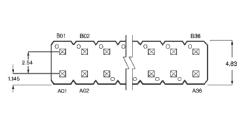


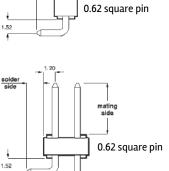


#### **PRODUCT**









#### **Recommended PCB Layouts**

## **▶** BERGSTIK® UNSHROUDED RIGHT ANGLE HEADERS STANDARD SIZES



#### **TECHNICAL INFORMATION**

#### **MATERIALS**

- Housing: High temperature thermoplastic, Black
- Flammability Rating: UL94V-0
- Pin: Phosphor-bronze
- Plating: Gold or Tin over 1.27μm (50μin.) Nickel

#### **ELECTRICAL PERFORMANCE**

- Current Rating: 3A per contact
- Insulation Resistance: 5000M $\Omega$  min
- Dielectric Withstanding Voltage: 1500V

#### **ENVIRONMENTAL PERFORMANCE**

• Operating Temperature: -65°C to +125°C

#### **MECHANICAL PERFORMANCE**

· Retention Force: 9 N min.

#### **SPECIFICATIONS**

- 🔊 File no. E66906
- **G** File no. LR46923
- Product Drawing: 77315/77317
- Product Specification: BUS-12-114

#### **APPROVALS AND CERTIFICATIONS**

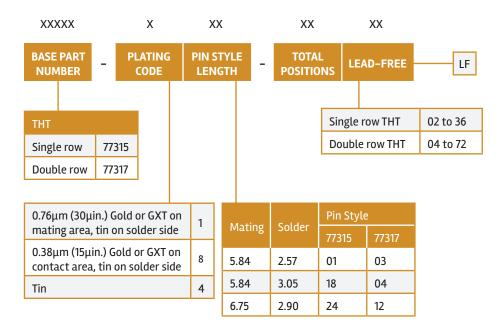
 RoHS compatible according to the European Union Directive 2002/95/IEC

#### **PACKAGING**

• Bags

#### **PROCESSING INFORMATION**

Compatible with wave, vapor-phase, and IR reflow soldering processes

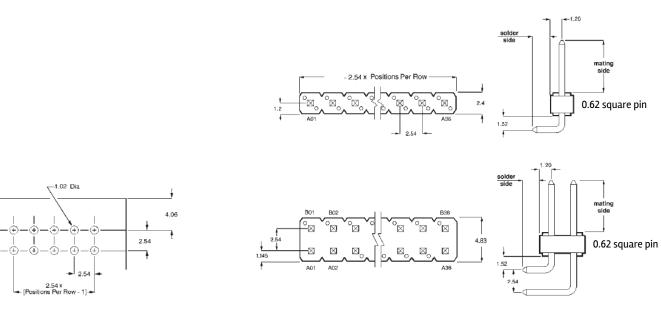


# **▶** BOARD/WIRE-TO-BOARD CONNECTORS

# BERGSTIK® UNSHROUDED RIGHT ANGLE HEADERS SPECIAL SIZES

# solder side 1.78 mm solder aide solder aide solder aide

#### **PRODUCT**



**Recommended PCB Layouts** 



#### **TECHNICAL INFORMATION**

#### **MATERIALS**

- Housing: High temperature thermoplastic, Black
- Flammability Rating: UL94V-0
- · Pin: Phosphor-bronze
- Plating: Gold or Tin over 1.27μm (50μin.) Nickel

#### **ELECTRICAL PERFORMANCE**

- · Current Rating: 3A per contact
- Insulation Resistance: 5000M $\Omega$  min
- Dielectric Withstanding Voltage: 1500V

#### **ENVIRONMENTAL PERFORMANCE**

• Operating Temperature: -65°C to +125°C

#### **MECHANICAL PERFORMANCE**

- · Retention Force: 9N min.
- Retentive Leg Insertion Force: >44.48N max.
- · Retentive Leg Board Retention: 2.22N

#### **SPECIFICATIONS**

- **51** File no. E66906
- **G** File no. LR46923
- · Product Drawing: 55101/55102/68015/68020
- Product Specification: BUS-12-114

#### **APPROVALS AND CERTIFICATIONS**

 RoHS compatible according to the European Union Directive 2002/95/IEC

#### **PACKAGING**

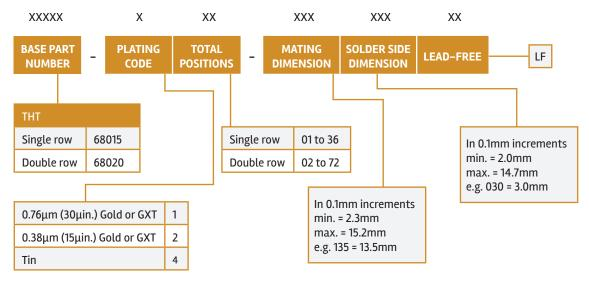
Bags

#### **PROCESSING INFORMATION**

Compatible with wave, vapor-phase, and IR reflow soldering processes

#### PART NUMBER SELECTOR

Customize your own part number using custom dimensions (Please allow for initial setup on our system)



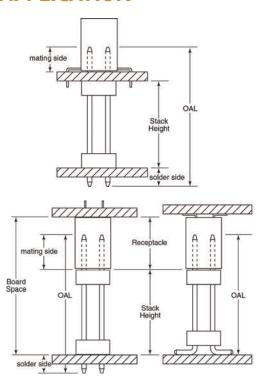
Note: 1. Bend dimension 1.52mm only

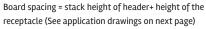
2. The total combined dimension for mating and solder side may not exceed 25.5mm

# BOARD/WIRE-TO-BOARD CONNECTORS

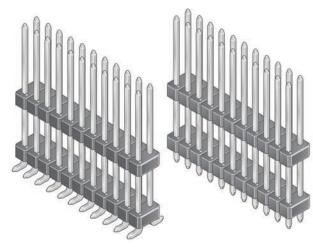
# BERGSTIK® UNSHROUDED STACKING HEADERS

#### **APPLICATION**

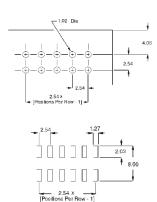


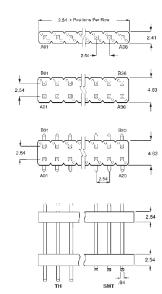






#### **PRODUCT**





#### **Recommended PCB Layouts**

## **▶** BERGSTIK® UNSHROUDED STACKING HEADERS



#### **TECHNICAL INFORMATION**

#### **MATERIALS**

- · Housing: High temperature thermoplastic, Black
- Flammability Rating: UL94V-0
- · Pin: Phosphor-bronze
- Plating: Gold or Tin over 1.27μm (50μin.) Nickel

#### **ELECTRICAL PERFORMANCE**

- · Current Rating: 3A per contact
- Insulation Resistance:  $5000M\Omega$  min
- Dielectric Withstanding Voltage: 1500V

#### **ENVIRONMENTAL PERFORMANCE**

Operating Temperature: -65°C to +125°C

#### **MECHANICAL PERFORMANCE**

· Retention Force: 9N min.

#### **SPECIFICATIONS**

- 🔊 File no. E66906
- **G** File no. LR46923
- Product Drawing: By 5-digit base part number
- Product Specification: BUS-12-114

#### APPROVALS AND CERTIFICATIONS

 RoHS compatible according to the European Union Directive 2002/95/IEC

#### **PACKAGING**

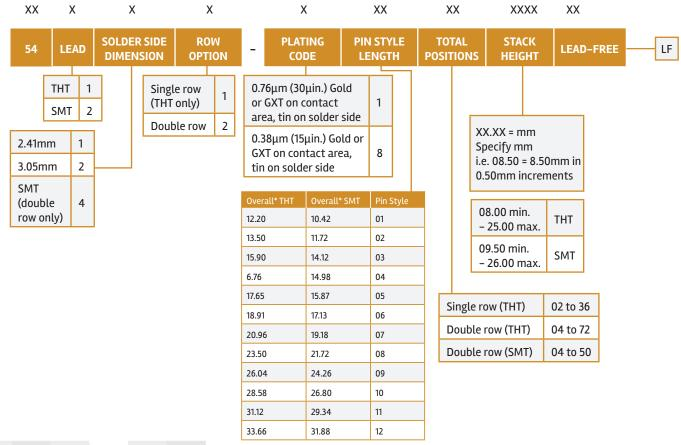
• Bags

#### **PROCESSING INFORMATION**

Compatible with wave, vapor-phase, and IR reflow soldering processes

#### PART NUMBER SELECTOR

Customize your own part number using custom dimensions (Please allow for initial setup on our system)



<sup>\*</sup>Other overall lengths available upon request (Up to 65mm)



FCIBERG0615E/

#### **X-ON Electronics**

Largest Supplier of Electrical and Electronic Components

Click to view similar products for Headers & Wire Housings category:

Click to view products by Amphenol manufacturer:

Other Similar products are found below:

892-18-020-10-001101 58102-G61-06LF 582553-1 0009485154 009176003701906 0050291907 LY20-4P-DT1-P1E-BR 02.125.8002.8

609-3404 61062-3 622-0430 622-3653LF 63453-116 636-1030 636-1427 636-3427 636-4007 641938-9 641991-4 644827-2 65817-010LF

65817-015LF 65863-015LF 66207-023LF 67095-007LF 67601157 68648-049 70.362.1628.0 70-4210 70-4226B 70-4853B 707-5020 707
5028 71.350.2428.0 71918-208LF 71961-016LF 733-134 733-162 754199-000 760-3052 787-8014-00 79531-3000 FCN-360C032-B FCN
367T-T012/H FCN-723D010/2 80.063.4001.1 800-90-001-10-001000 800-90-010-10-002000 801-43-002-10-013000 801-43-006-10-002000