

HIGH POWER /

LOUDSPEAKER CONNECTORS

SP/EP/AP SERIES HIGH POWER / LOUDSPEAKER CONNECTORS

The SP Series are available in 2 or 4 pole chassis mount connectors. The durable thermoplastic housings are fitted with high power contacts to ensure optimal current carrying capacity. Completely intermatable with industry standard loudspeaker connections.

The EP Series incorporates a rugged zinc diecast shell to give it maximum durability when used in demanding situations. The EP cable connector cable flex relief design minimises cable bend stress at point of entry into the connector housing.

The AP Series Shell is manufactured from tough, durable thermoplastic, and ideal for fixed indoor installations. Both the EP and AP Series utilise the same contact and insulator components.

Features

- High current contacts for distortion free signal.
- Tough, durable zinc diecast shell for the EP series.
- Cost effective durable thermoplastic shell for the AP and SP series.
- EP series available in 3, 4, 5, 6 and 8 contact arrangements
- AP series available in 4, 5, 6, and 8 contact arrangements.
- SP series available in 2 and 4 contact arrangements.
- SP Series with overmolded cable support boot or PG gland with or without cable support strain relief.

- EP series cable clamp capable of supporting cables from 9mm (0.35") to 16mm (0.63") in diameter.
- · Quick release, vibration resistant latch lock.
- \bullet AP & EP series are completely intermatable.

Options

- Solder termination / Tab or Printed Circuit Board versions, Screw Terminals (SP Series)
- · Nickel Plated Zinc Alloy shell (EP/SP Series)
- · Black finished Zinc Alloy shell (EP/SP Series)
- · Precision machined contacts
- Thermoplastic shell (AP/SP Series)

Ordering Codes

We have listed the more common ordering codes in each section. Please contact us if you need any further assistance.

Simple steps to guide you in using this catalogue

- 1) Identify the product group listed in Contents on Page 1 and go directly to that page number.
- 2) Each product group cover page then details information and options available.
- 3) Refer to the product detail pages and identify the product you require pictorially.
- 4) Read the product description column for the products standard features.
- 5) Use variations column to determine your choice.
- 6) Identify part number.
- In the event the particular option you require is not listed please refer to the part number breakdown page at the end of each section.
- 8) Please contact us directly if you have any further problems.





SP SERIES LOUDSPEAKER CONNECTORS

Amphenol's range of loudspeaker connectors have been further enhanced with the introduction of the SP Series. Designed to complement the popular EP/AP Series, we now offer a range of loudspeaker connectors to suit most applications. SP Series chassis connectors are available in industry standard PCB footprints with solder tabs. SP Series cable plugs are available with screw or solder terminals.

Features:

- 2 or 4 pole
- Solder tabs, PCB Contacts, Solder or Screw Terminals
- · Chuck type or PG Gland cable clamp
- Various mounting hole options
- 30A Current rating Thermoplastic or Metal housing (Cable Plugs)
- · Industry standard mating

Part Number Breakdown: Page 73/74 Specifications: Page 76

	PCB Footprints: Page 75					
PRODUCT - FIGURE	DRAWING	Dimensions in mm (inches)	DESCRIPTION	CONTACT TYPE	SHELL Colour	PART NUMBER
		87 [3.43"]	2 pole, Cable connector, Thermoplastic shell,	Screw	Black	SP-2-F
	<u> </u>			Solder	Black	SP-2-FS
	(1.10°°)					
	111	2 pole, Cable connector, Thermoplastic shell,	Screw	Black	SP-2-FG	
		[4.36"]	Blue sleeve, PG Gland	Solder	Black	SP-2-FSG
	\$28 [1.097]					
0						
-	179 1706*1	2 pole, Cable connector, Thermoplastic shell, Blue sleeve, PG Gland strain relief	Screw	Black	SP-2-FL	
			Solder	Black	SP-2-FSL	
1		Suamiene				
	87 [3.43"]	2 pole, Cable connector, Metal shell, Blue sleeve	Screw	Nickel	SP-2-FN	
		Wicker Strott, Dide Steeve	Solder	Nickel	SP-2-FNS	
			Screw	Black	SP-2-FB	
			Solder	Black	SP-2-FBS	
	85 6 1	2 pole, Cable connector, Metal shell, Blue sleeve,	Screw	Nickel	SP-2-FNG	
		PG Gland	Solder	Nickel	SP-2-FNSG	
			Screw	Black	SP-2-FBG	
			Solder	Black	SP-2-FBSG	
COMMISSION	179 17 06-1	2 pole, Cable connector, Metal shell, Blue sleeve, PG Gland strain relief	Screw	Nickel	SP-2-FNL	
			Solder	Nickel	SP-2-FNSL	
			Screw	Black	SP-2-FBL	
			Solder	Black	SP-2-FBSL	





SP LOUDSPEAKER CONNECTORS

PRODUCT - FIGURE	DRAWING	Dimensions in mm (inches)	DESCRIPTION	CONTACT TYPE	SHELL COLOUR	PART NUMBER
	87 [3.43"]		4 pole, Cable connector, Thermoplastic black	Screw	Black	SP-4-F
The same of the sa			shell, Blue sleeve	Solder	Black	SP-4-FS
-	. 111	4 pole, Cable connector, Thermoplastic black	Screw	Black	SP-4-FG	
	0.28 1109°1	[4.36"]	shell, Blue sleeve, PG Gland	Solder	Black	SP-4-FSG
0	179 1706-1		4 pole, Cable connector, Thermoplastic black	Screw	Black	SP-4-FL
STATE OF THE PARTY		shell, Blue sleeve, PG Gland strain relief	Solder	Black	SP-4-FSL	
	87 [3 43"]	4 pole, Cable connector, Metal shell, Blue sleeve	Screw	Nickel	SP-4-FN	
			Solder	Nickel	SP-4-FNS	
To .			Screw	Black	SP-4-FB	
			Solder	Black	SP-4-FBS	
	## 111	4 pole, Cable connector, Metal shell, Blue sleeve,	Screw	Nickel	SP-4-FNG	
		PG Gland	Solder	Nickel	SP-4-FNSG	
			Screw	Black	SP-4-FBG	
			Solder	Black	SP-4-FBSG	
CHARLES OF THE PARTY OF THE PAR	179 1706*1	4 pole, Cable connector, Metal shell, Blue sleeve, PG Gland strain relief	Screw	Nickel	SP-4-FNL	
			Solder	Nickel	SP-4-FNSL	
			Screw	Black	SP-4-FBL	
			Solder	Black	SP-4-FBSL	



SP LOUDSPEAKER CONNECTORS

PRODUCT - FIGURE	DRAWING	Dimensions in mm (inches)	DESCRIPTION	VARIATIONS	PART NUMBER
	(1054.1) (1054.1) (1054.1)	282 (1110·1)	2 pole, D flange, Thru holes, Solder tabs 3/16"	Black	SP-2-MD
	0.0940 0.0940 0.0940 0.0940	260 (1024') (1024') (1024')	2 pole, D flange, Thru holes, Horizontal PCB	Black	SP-2-MDH
	0.0348-)	265 35 (0.138°) (0.13	2 pole, D flange, Thru holes, Vertical PCB	Black	SP-2-MDV
	(1,024-1) (1,024	282 (1.18°1) (0.16°1)	4 pole, D flange, Thru holes, Solder tabs 3/16"	Black	SP-4-MD
	26.0 (10.24°)	282 (1.11') (1.69') (1.69') (1.69') (1.69')	4 pole, D flange, Thru holes, Solder tabs 3/16"	Grey	SP-4-MD-8
	26.0 (1)054.1	282 4.3 (1.10°) (0.169°)	4 pole, D flange, Self Tapping holes, Solder tabs 3/16"	Black	SP-4-MDT
	260 11024'1 11	1024·1 (024·1)	4 pole, D flange, Thru holes, Horizontal PCB	Black	SP-4-MDH
	26.0 11.0241 1.0241 1.0241 1.0241 1.0241 1.0241 1.0241 1.0241	1024·1 10	4 pole, D flange, Self Tapping holes, Horizontal PCB	Grey	SP-4-MDHT-8



EP / AP / SP SERIES

Amphenol

SP LOUDSPEAKER CONNECTORS

PRODUCT - FIGURE		DESCRIPTION	VARIATIONS	PART NUMBER
	26.0 (1,024') (1,024') (1,024') (1,024') (1,024') (1,024') (1,024') (1,024') (1,024')	4 pole, D flange, Self Tapping holes, Horizontal PCB	Black	SP-4-MDHT
	260 (1024') (1024') (1043') (1043') (1043') (1043') (1043') (1043') (1043') (1043') (1043') (1043')	4 pole, D flange, Thru holes, Vertical PCB	Black	SP-4-MDV
	265 (1043'1) (1043'1) (1043'1) (1043'1) (1043'1) (1043'1) (1043'1) (1043'1) (1043'1) (1043'1) (1043'1) (1043'1) (1043'1) (1043'1)	4 pole, D flange, Thru holes, Vertical PCB	Red	SP-4-MDV-2
	26.0 (1.024*) (1.024*) (1.024*) (1.024*) (1.024*) (1.024*) (1.024*) (1.024*) (1.024*) (1.024*) (1.024*) (1.024*)	4 pole, D flange, Self Tapping holes, Vertical PCB	Grey	SP-4-MDVT-8




SP LOUDSPEAKER CONNECTORS

Amphenol

PART NUMBER BREAKDOWN

SP SERIES - CABLE CONNECTORS

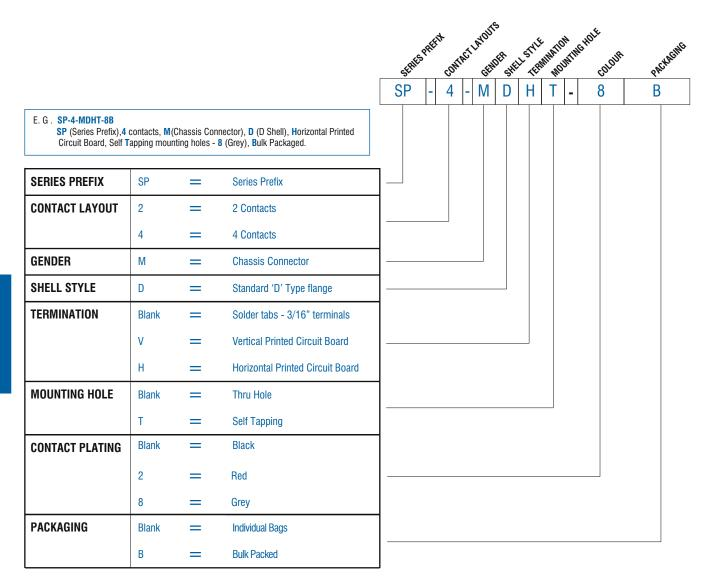






PART NUMBER BREAKDOWN

SP SERIES - CHASSIS CONNECTORS



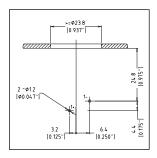


SP LOUDSPEAKER CONNECTORS

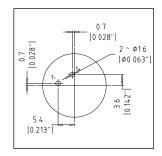
Amphenol

SP SERIES

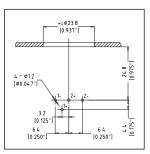
SP-2-MDH



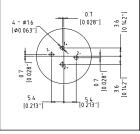
SP-2-MDV



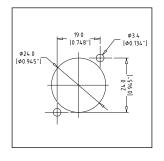
SP-4-MDH SP-4-MDHT-8 SP-4-MDHT



SP-4-MDV SP-4-MDV-2 SP-4-MDVT-8



SP SERIES PANEL CUTOUT







STANDARD DATA SP SERIES CHASSIS CONNECTORS

		VALUE		
GENERAL	Number of contacts	2 or 4		
CHARACTERISTICS	Termination (Chassis)	Printed Circuit Board (PCB) or Solder Tabs 3/16"		
	Termination (Cable Plugs)	Screw or Solder Terminals		
	Flammability	UL94HB		
ELECTRICAL CHARACTERISTICS	Service Voltage RMS	133V ¹⁾		
	Test Voltage AC RMS	1500V		
	Current carrying capacity	30A		
	Typical Contact Resistance	≤3mΩ		
	Insulation Resistance (initial)	≥2GΩ		
	Insulation Resistance (after damp heat test)	≥1GΩ		
CLIMATIC	Protection Class	IP54		
CHARACTERISTICS	Operating Temperature	-25°C to +75°C (-13°F to +167°F)		
MECHANICAL	Weight** - Chassis Connectors	12g (0.026lb)		
CHARACTERISTICS	Weight** - Cable Plug - Thermoplastic - Metal	44g (0.097lb) 65g (0.143lb)		
	Weight** - Cable Plug PG - Thermoplastic - Metal	44g (0.097lb) 65g (0.143lb)		
	Weight** - Cable Plug PG S/Relief - Thermoplastic - Metal	68g (0.150lb) 89g (0.196lb)		
	Typical Cable retention force	200N (Subject to cable material and O.D.)		
	Cable O.D range - Chuck Clamp - PG16 Gland - PG16 Gland S/Relief	9-14mm (0.35" - 0.55") 8-14mm (0.31" - 0.55") 10-14mm (0.39" - 0.55")		
	Mechanical Operations	5000		
	Fastening (Chassis Self Tapping)	M3 screw		
MATERIALS	Connector Shell / Finish - Chassis - Cable Plug Thermoplastic - Cable Plug Metal	PA66 GF20 / Black PA66 GF30 / Black Diecast Zinc Alloy / Nickel or Black		
	Insulators - Chassis - Cable Plugs	PA66 GF20 PA66 GF30		
	Cable Boot / Backshell	Santoprene / PA6 GF 15		
	Cable Clamp (Chuck)	P.O.M		
	Cable Clamp (PG)	Polyemide / EPDM		
	Sleeve	PA6 15GF		
	Contact Chassis - Material / Plating Contact Cable Plug	Phosphor Bronze / Silver		
	- Material / Plating	Brass / Silver		

^{**}Approximate weight in grams not including packaging. Please contact us for exact weight for shipping purposes.

¹⁾Not suitable for domestic applications above 50V

X-ON Electronics

Largest Supplier of Electrical and Electronic Components

Click to view similar products for Loudspeaker Connectors category:

Click to view products by Amphenol manufacturer:

Other Similar products are found below:

HFRP-01 LRX FE6935 EP-3-14 EP-4-12 SC-M2-20 CC-212 CC-226 FM1250 FM1255 FM1285 NL4FRX NL4MMX NL4MPR

NL4MP-ST NL8FC NLT4FP-BAG NLT8MP NLT8MP-BAG SP-4-MDV EP-8-11P EP-6-13P HPCC4FT NL4FX-5 NL4MD-H NL4MD
V-2 NL4MP-UC NLJ2MD-H NLT4MP SCNLT CP303010 CP303010X HFRP-01B SP-2-FSG SP-2-FNSG AP-4-21 AP-5-22 AP-6-14

AP-8-11 AP-8-13 SC-M2-04 SC-NB10-1.0 SC-NB20-1.0 SC-NB30-1.0 SC-NI10-0.6 SC-NI10-1.8 SC-NI4-0.75 SC-NI6-0.6 SC-NI6-2.7

SC-SA15-0.6