

SWITCH, DC - 3 GHz

GaAs MMIC SP6T NON-REFLECTIVE

ROHS

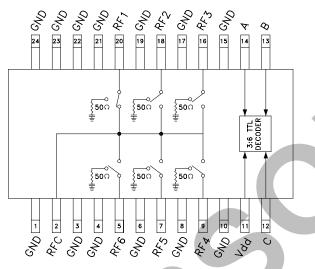
v06.1112

Typical Applications

The HMC252QS24 / HMC252QS24E is ideal for:

- Base Station
- CATV / DBS
- MMDS & WirelessLAN
- Test Equipment

Functional Diagram



Electrical Specifications I,

Features

Low Insertion Loss (2 GHz): 0.9 dB Single Positive Supply: V_{DD} = +5V or +3.3V Integrated 3:6 TTL Decoder 24 Lead QSOP Package

General Description

The HMC252QS24 & HMC252QS24E are low-cost non-reflective SP6T switches in 24-lead QSOP packages featuring wideband operation from DC to 3.0 GHz. The switch offers a single positive bias and true TTL/CMOS compatibility. A 3:6 decoder is integrated on the switch requiring only 3 control lines and a positive bias to select each path. The HMC252QS24 & HMC252QS24E SP6T replaces multiple configurations of SP4T and SPDT MMIC switches and logic drivers.

$T_A = +25^{\circ}C$, For TTL Control and $V_{DD} = +5V$ in a 50 Ohm System Parameter Frequency Min. Max Units Тур. DC - 1.0 GHz 0.8 12 DC - 2.0 GHz 0.9 1.3 Insertion Loss dB DC - 2.5 GHz 1.0 1.5 DC - 3.0 GHz 1.3 1.8 DC - 1.0 GHz 41 38 32 DC - 2.0 GHz 35 Isolation dB DC - 2.5 GHz 29 32 DC - 3.0 GHz 26 29 DC - 2.5 GHz 14 18 Return Loss "On State" dB DC - 3.0 GHz 7 12 0.3 - 3.0 GHz 8 12 Return Loss RF1-6 "Off State" dB 0.5 - 2.5 GHz 11 15 0.3 - 3.0 GHz Input Power for 1dB Compression 21 24 dBm Input Third Order Intercept 0.3 - 3.0 GHz 42 46 dBm (Two-Tone Input Power = +7 dBm Each Tone) Switching Characteristics tRISE, tFALL (10/90% RF) 35 0.3 - 3.0 GHz ns tON, tOFF (50% CTL to 10/90% RF) 120

Information furnished by Analog Devices is believed to be accurate and reliable. However, no responsibility is assumed by Analog Devices for its use, nor for any infringements of patents or other rights of third parties that may result from its use. Specifications subject to change without notice. No license is granted by implication or otherwise under any patent or patent rights of Analog Devices. Trademarks and registered trademarks are the property of their respective owners.

For price, delivery, and to place orders: Analog Devices, Inc., One Technology Way, P.O. Box 9106, Norwood, MA 02062-9106 Phone: 781-329-4700 • Order online at www.analog.com Application Support: Phone: 1-800-ANALOG-D

v06



RoHSv

HMC252QS24 / 252QS24E

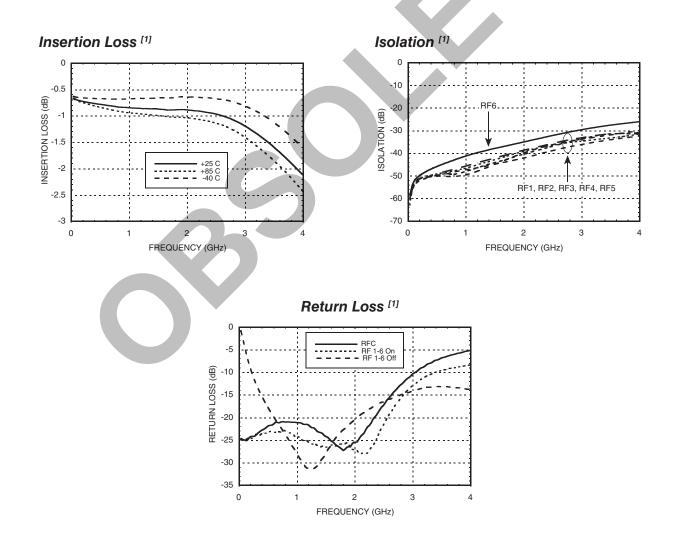
v06.1112

GaAs MMIC SP6T NON-REFLECTIVE SWITCH, DC - 3 GHz

Electrical Specifications II,

 $T_A = +25^{\circ}$ C, For TTL Control and $V_{DD} = +3.3$ V in a 50 Ohm System

Parameter		Frequency	Min.	Тур.	Max.	Units
Insertion Loss		DC - 1.0 GHz		0.8		dB
Isolation		DC - 1.0 GHz		41		dB
Return Loss	"On State"	DC - 1.0 GHz		21		dB
Return Loss	RF1-6 "Off State"	0.3 - 1.0 GHz		11		dB
Input Power for 1dB Compression		0.1 - 1.0 GHz		19		dBm



[1] V_{DD}= 5V

Information furnished by Analog Devices is believed to be accurate and reliable. However, no responsibility is assumed by Analog Devices for its use, nor for any infringements of patents or other rights of third parties that may result from its use. Specifications subject to change without notice. No license is granted by implication or otherwise under any patent or patent rights of Analog Devices. Trademarks and registered trademarks are the property of their respective owners.

For price, delivery, and to place orders: Analog Devices, Inc., One Technology Way, P.O. Box 9106, Norwood, MA 02062-9106 Phone: 781-329-4700 • Order online at www.analog.com Application Support: Phone: 1-800-ANALOG-D



v06.1112



GaAs MMIC SP6T NON-REFLECTIVE SWITCH, DC - 3 GHz

Bias Voltages & Currents

V _{DD} (V)	ldd (Typ.) (mA)	ldd (Max.) (mA)
+3.3 (Vdc ± 5%)	4.8	8
+5.0 (Vdc ± 10%)	5	8

TTL/CMOS Control Voltages

V _{DD} (V)	State	Bias Condition
	Low	0 to +0.8 Vdc @ 5µA Typ.
+3.3	High	+2.0 to +3.3 Vdc @ 70 µA Typ.
. 5.0	Low	0 to +0.8 Vdc @ 5µA Typ.
+5.0	High	+2.0 to +5 Vdc @ 70 µA Typ.

Truth Table

Control Input			Signal Path State
Α	В	С	RFCOM to:
LOW	LOW	LOW	RF1
HIGH	LOW	LOW	RF2
LOW	HIGH	LOW	RF3
HIGH	HIGH	LOW	RF4
LOW	LOW	HIGH	RF5
HIGH	LOW	HIGH	RF6
LOW	HIGH	HIGH	ALL OFF
HIGH	HIGH	HIGH	ALL OFF

NOTE:

- 1. DC Blocking capacitors are required at ports RFC and RF1, 2, 3, 4, 5, 6.
- 2. Input is reflective when "ALL OFF" state is selected.



GaAs MMIC SP6T NON-REFLECTIVE SWITCH, DC - 3 GHz



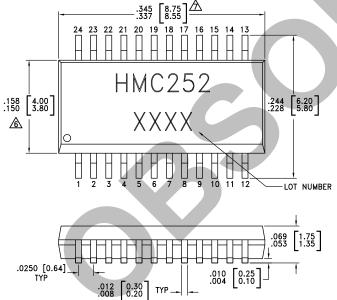
Absolute Maximum Ratings

Bias Voltage Range (Port Vdd)	+7 Vdc
Control Voltage Range (A, B, C)	-0.5V to Vdd +1 Vdc
Channel Temperature	150 °C
Thermal Resistance (Insertion Loss Path)	117 °C/W
Thermal Resistance (Terminated Path)	210 °C/W
Storage Temperature	-65 to +150 °C
Operating Temperature	-40 to +85 °C
Maximum Input Power Vdd = +5 Vdc	+20 dBm (0.05 - 0.5 GHz) +26 dBm (0.5 - 3.0 GHz)

v06.1112



Outline Drawing



NOTES:

1. PACKAGE BODY MATERIAL:LOW STRESS INJECTION MOLDED PLASTIC SILICA AND SILICON IMPREGNATED.

2. LEAD MATERIAL: COPPER ALLOY

3. LEAD PLATING: Sn/Pb SOLDER

4. DIMENSIONS ARE IN INCHES [MILLIMETERS]

.010 0.25

5. CHARACTERS TO BE HELVETICA MEDIUM, .030 HIGH, WHITE INK, LOCATED APPROXIMATELY AS SHOWN.

DIMENSION DOES NOT INCLUDE MOLDFLASH OF 0.15mm PER SIDE.
DIMENSION DOES NOT INCLUDE MOLDFLASH OF 0.25mm PER SIDE.
8. ALL GROUND LEADS MUST BE SOLDERED TO PCB RF GROUND.

Package Information

Part Number	Package Body Material	Lead Finish	MSL Rating	Package Marking ^[3]
HMC252QS24	Low Stress Injection Molded Plastic	Sn/Pb Solder	MSL1 ^[1]	HMC252 XXXX
HMC252QS24E	RoHS-compliant Low Stress Injection Molded Plastic	100% matte Sn	MSL1 ^[2]	HMC252 XXXX

[1] Max peak reflow temperature of 235 $^\circ\text{C}$

[2] Max peak reflow temperature of 260 $^\circ\text{C}$

[3] 4-Digit lot number XXXX

Information furnished by Analog Devices is believed to be accurate and reliable. However, no responsibility is assumed by Analog Devices for its use, nor for any infringements of patents or other rights of third parties that may result from its use. Specifications subject to change without notice. No license is granted by implication or otherwise under any patent or patent rights of Analog Devices. Trademarks and registered trademarks are the property of their respective owners.

For price, delivery, and to place orders: Analog Devices, Inc., One Technology Way, P.O. Box 9106, Norwood, MA 02062-9106 Phone: 781-329-4700 • Order online at www.analog.com Application Support: Phone: 1-800-ANALOG-D

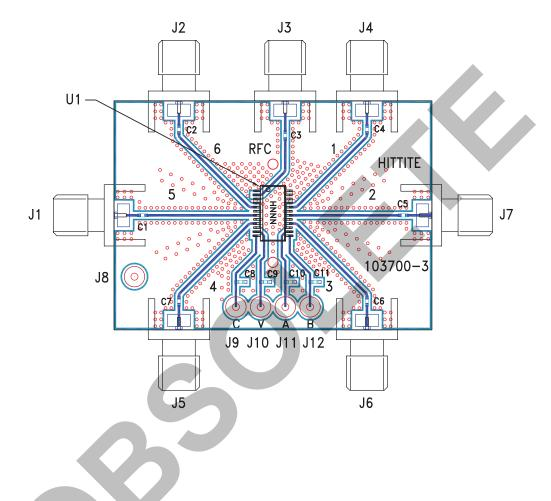


v06.1112



GaAs MMIC SP6T NON-REFLECTIVE SWITCH, DC - 3 GHz

Evaluation Circuit Board



List of Materials for Evaluation PCB 101673 [1]

Item	Description
J1 - J7	PCB Mount SMA Connector
J8 - J12	DC Pin
C1 - C7	100 pF Capacitor, 0402 Pkg.
C8 - C11	10,000 pF Capacitor, 0603 Pkg.
U1	HMC252QS24 / HMC252QS24E SP8T Switch
PCB [2]	103700 Eval Board

[1] Reference this number when ordering complete evaluation PCB

[2] Circuit Board Material: Rogers 4350

The circuit board used in the application should be generated with proper RF circuit design techniques. Signal lines at the RF ports should have 50 ohm impedance while the package ground leads should be connected directly to the ground plane similar to that shown above. A sufficient number of via holes should be used to connect the top and bottom ground planes. The evaluation circuit board shown above is available from Hittite Microwave Corporation upon request.

Information furnished by Analog Devices is believed to be accurate and reliable. However, no responsibility is assumed by Analog Devices for its use, nor for any infringements of patents or other rights of third parties that may result from its use. Specifications subject to change without notice. No license is granted by implication or otherwise under any patent or patent rights of Analog Devices. Trademarks and registered trademarks are the property of their respective owners.

For price, delivery, and to place orders: Analog Devices, Inc., One Technology Way, P.O. Box 9106, Norwood, MA 02062-9106 Phone: 781-329-4700 • Order online at www.analog.com Application Support: Phone: 1-800-ANALOG-D

X-ON Electronics

Largest Supplier of Electrical and Electronic Components

Click to view similar products for RF Development Tools category:

Click to view products by Analog Devices manufacturer:

Other Similar products are found below :

MAAP-015036-DIEEV2 EV1HMC1113LP5 EV1HMC252AQS24 EV1HMC6146BLC5A EV1HMC637ALP5 EVAL01-HMC1048LC3B EVAL01-HMC661LC4B EVAL-ADF7020-1DBZ4 EVAL-ADF7020-1DBZ5 EVAL-ADF7020-1DBZ6 EVAL-ADF7021DB9Z EVAL-ADF7021DBJZ EVAL-ADF7021DBZ2 EVAL-ADF7021DBZ6 EVAL-ADF7021-NDBZ2 EVAL-ADF7021-VDB3Z EVAL-ADF7023DB3Z EVAL-ADF7023-JDB3Z EVAL-ADF70XXEKZ1 EVAL-ADF7241DB1Z EVAL-ADG919EBZ F0440EVBI F1423EVB-DI F1423EVB-SI F1701EVBI F1751EVBI F2250EVBI MICRF219A-433 EV MICRF220-433 EV 122410-HMC686LP4E AD6679-500EBZ 126223-HMC789ST89E ADL5363-EVALZ ADL5369-EVALZ 130437-HMC1010LP4E 131352-HMC1021LP4E 131372-HMC951LP4E 130436-HMC1010LP4E EKIT01-HMC1197LP7F Si4705-D60-EVB SI4825-DEMO Si4835-Demo LMV228SDEVAL SKYA21001-EVB SMP1331-08-EVB EV1HMC618ALP3 EV1HMC641ALC4 EV1HMC8410LP2F EVAL_PAN4555ETU EVAL01-HMC1041LC4