5W80H80H2019 600H-600NH series

Toggle switches • high amperage



DISTINCTIVE FEATURES

Robust mechanism High current/voltage rating Insulated or metal lever UL, CSA and NF-VDE (EN 61058-1) approved



ELECTRICAL SPECIFICATIONS

- Max. current/voltage ratings : see tables below
- Peak current : 30 A max. during 1/2 sine, 250 VAC
- Initial contact resistance : $10 \text{ m}\Omega$ max.
- Insulation resistance : 1,000 M Ω min. at 500 VDC
- Dielectric strength : 2,000 Vrms 50 Hz min. between terminals 2,500 Vrms 50 Hz min. between terminals and frame
- Electrical life : 10,000 cycles at full load

APPROVED RATINGS						
			600H - 600NH			
Models	Fu	unctions	UL	CSA	NF-VDE	
			UL 1054	CSA 22-2	EN 61058-1	
	ON	- OFF (1)	15 A 1	/2 HP		
Single and	ON	I - ON (6)	125-250 VAC		10(4) A 400 VAC	
double pole	double pole Other (4-5-7-8-9)		10 A 1/2 HP 125-250 VAC		T 85/55 (600H)	
	ON - OFF (1) & ON - ON (6)		15 A 1/2 HP 125-250 VAC		T 125/55	
Three pole	Other (5-7-8-9)		10 A 1/2 HP 125-250 VAC		(600NH)	
FOR INFORMATION Max. current/voltage rating w. resistive load						
Functions Ratin		atings Ele		ctrical life		
ON - OFF 10 A 2		15 A 250 10 A 24 15 A 12	4 VDC 10,000		00 cycles	

ON OFF ON	15 A 250 VAC 5 A 24 VDC	6,000 cycles 10,000 cycles
Other	15 A 125 VAC 12 A 250 VAC 5 A 24 VDC	10,000 cycles

The company reserves the right to change specifications without notice.



1

PANEL SWITCHES

Toggle switches • high amperage

<u>ن</u> **GENERAL SPECIFICATIONS**

- Torque : 1.50 Nm (1.10 Ft.lb) max. applied to nut
- Panel thickness : 4.5 mm (.177) max. between 2 nuts
- Operating temperature : -20 °C to +55 °C (-4 °F to +131 °F)

MATERIALS

- Case : polyester UL94-V0
- Actuator :

D

- 600H : brass, nickel plated
- 600NH : black polyamide
- Bushing : brass, nickel plated or zinc die-cast (zamak)
- Contacts : silver/nickel alloy

APEM products may be recycled at end-of-life for the re-claiming of valuable metal components.

AGENCY APPROVALS

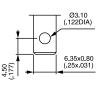


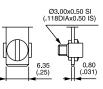




EN 61058-1 EN 61058-1

Availability : see chart on previous page. Marking : approved models are standard marked. TERMINALS

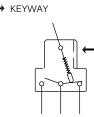




600H/2 & 600NH/2

600H & 600NH



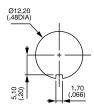


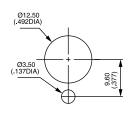




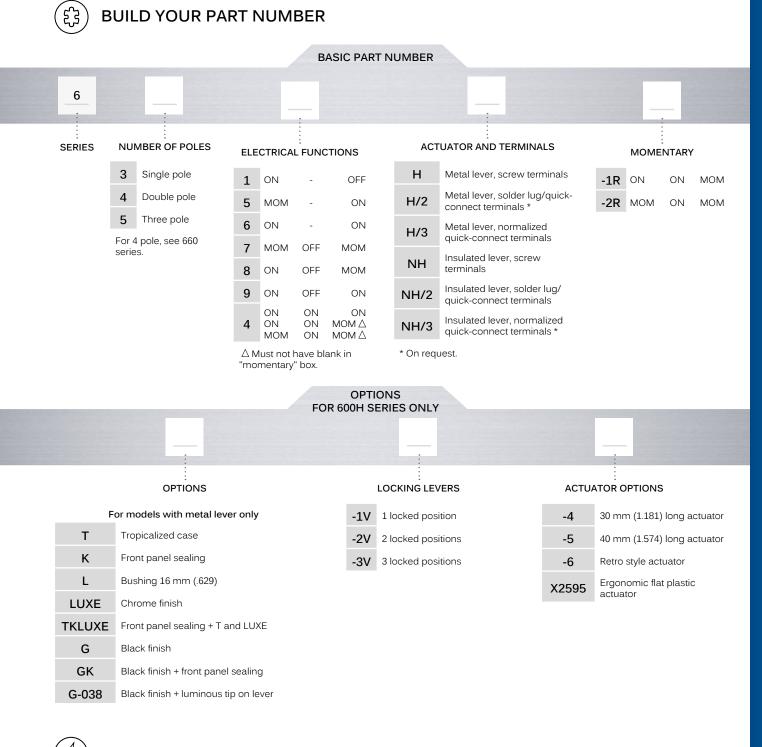
PANEL CUT-OUT







Toggle switches • high amperage



On the following pages, you will find successively basic part numbers of switches and options in the same order as in above chart.

- () Notice : please note that not all combinations of above numbers are available. Refer to following pages for further information.
- (3) Switch guards are available to prevent inadvertent lever operation. See "Switch Guards" section on website.
- (3) Sealing boots are available on 600H series to protect the switches against dust and water. See "Sealing Boots" section of website.
- (b) Mounting accessories : standard hardware supplied with all models :
 - 600H series : 1 hex nut U166 and 1 knurled nut U411

ABOUT THIS SERIES

- 600NH series : 1 hex nut U166 and 1 knurled nut U522

APEN

Toggle switches • high amperage

METAL LEVER - SINGLE POLE

639H/2



		 2-1	II	 2-3
Solder lug	Screw	A		20
631H/2	631H	30° ON	-	OFF
635H/2	635H	26° MOM	-	ON
636H/2	636H	30° ON	-	ON
637H/2	637H	30° MOM	OFF	MOM
638H/2	638H	36° ON	OFF	MOM

36° ON

OFF

639H



KEYWAY

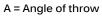
þ

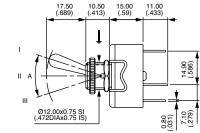
ð

→ KEYWAY

29.50

ON





Angle of throw with K sealing option : functions 1, 5, 6, 7 : 26° - functions 8, 9 : 32°

METAL LEVER - DOUBLE POLE |||Ш 2-3 5-6 2-1 5-4 А Solder lug Screw 641H/2 641H 26° ON OFF 644H/2 644H* 33° ON ΟN ON 644H/2-1R 644H-1R* 33° ON ΟN MOM 644H/2-2R 644H-2R* 33° MOM ΟN MOM 645H/2 645H 26° MOM ON 646H/2 646H 26° ON ON 647H/2 647H 26° MOM OFF MOM 648H/2 648H 26° ON OFF MOM 649H OFF 649H/2 32° ON ON

METAL LEVER - THREE POLE



		III 2-1 5-4 8-7	II	І 2-3 5-6 8-9
Solder lug	Screw	Α		
651H/2	651H	24° ON	-	OFF
655H/2	655H	15° MOM	-	ON
656H/2	656H	24° ON	-	ON
657H/2	657H	24° MOM	OFF	MOM
658H/2	658H	24° ON	OFF	MOM
659H/2	659H	28° ON	OFF	ON

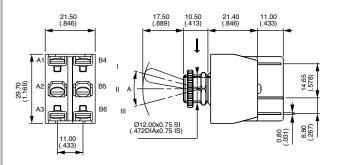
INSULATED LEVER - SINGLE POLE



		2-1		2-3
Solder lug	Screw	А		
631NH/2	631NH	28° ON	-	OFF
635NH/2	635NH	24° MOM	-	ON
636NH/2	636NH	28° ON	-	ON
637NH/2	637NH	33° MOM	OFF	MOM
638NH/2	638NH	33° ON	OFF	MOM
639NH/2	639NH	33° ON	OFF	ON

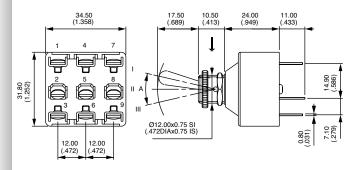
Ш

Ш

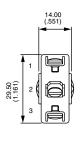


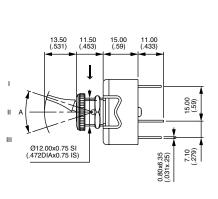
* Function 4 : SP in DP case - see "Technical information" on website

KEYWAY



KEYWAY





4

→ KEYWAY

29.70 1.169) 21.50 (.846)

> 11.00 .433)

Toggle switches • high amperage

11.50 (.452)

I

13.50 (.531)

Ø12.00x0.75 SI (.472DIAx0.75 IS) 21.50 (.846) 11.00

INSULATED I	_EVER - DC	OUBLE PO	LE III 2-1 5-4	II	 2-3 5-6
	Solder lug	Screw	Α		
	641NH/2	641NH	26° ON	-	OFF
200	644NH/2	644NH*	30° ON	ON	ON
	644NH/2-1R	644NH-1R*	26° ON	ON	MOM
	644NH/2-2R	644NH-2R*	26° MOM	ON	MOM
	645NH/2	645NH	26° MOM	-	ON
	646NH/2	646NH	26° ON	-	ON
the La	647NH/2	647NH	26° MOM	OFF	MOM
See .	648NH/2	648NH	30° ON	OFF	MOM
424	649NH/2	649NH	30° ON	OFF	ON

INSULATED LEVER - THREE POLE

1			III 2-1 5-4 8-7	II	 2-3 5-6 8-9
Core Cores	Solder lug	Screw	Α		
No. 14	651NH/2	651NH	24° ON	-	OFF
1 9 11	655NH/2	655NH	15° MOM	-	ON
	656NH/2	656NH	24° ON	-	ON
	657NH/2	657NH	24° MOM	OFF	MOM
	658NH/2	658NH	24° ON	OFF	MOM
	659NH/2	659NH	28° ON	OFF	ON
. 9.					

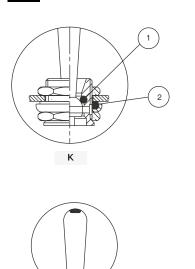
All models also available with normalized quick-connect terminals H/3 or NH/3.

_			
	BASIC P/N	 	
L	BASIC P/IN		

OPTIONS

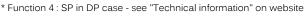
For 600H series only

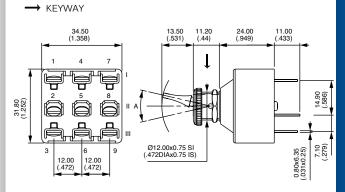
- T Tropicalized diallylphthalate case (-40 °C to +85 °C) (-40 °F to +185 °F)
- Front panel sealing by 1 O-ring and sealing washer.
 Protects the switch against water and dust. Panel seal withstands 1 bar pressure and remains sealed even when switch is operated
- L Special threaded bushing, length 16 mm (.629)
- LUXE Chrome plated lever and cap nut U117
- **TK LUXE** Options T, K and LUXE.
- **G** Black finish on bushing, lever and nuts. Includes tropicalization (option T) and locking ring U12.
- **GK** Option G + front panel sealing by O-ring and sealing washer (as described in option K)
- **G-038** Option G + fluorescent tip on lever. White fluorescent tip becomes luminous when submitted to ultra violet rays.



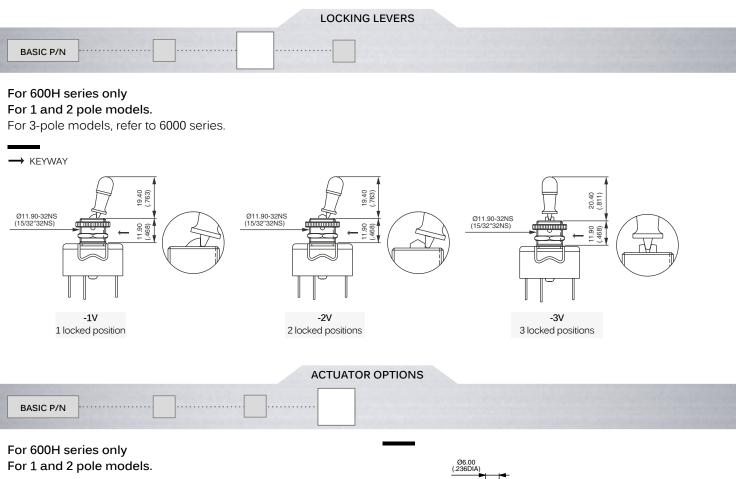
G-038

O-ring
 Sealing washer

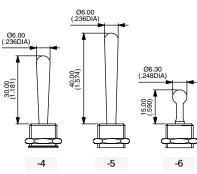


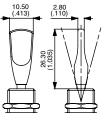






- -4 30 mm (1.181) long actuator
- -5 40 mm (1.574) long actuator
- -6 Retro style actuator (gold plated or chrome plated : on request)
- X2595 Ergonomic flat plastic actuator





X2595

X-ON Electronics

Largest Supplier of Electrical and Electronic Components

Click to view similar products for Toggle Switches category:

Click to view products by Apem manufacturer:

Other Similar products are found below :

8928K478 020017-13 60012L 6006L CS115W CS120W 637H/25 6663 7101SPDV30BE 7103SDV30BE 7105D 7108P3YAV2BE 71YY50282 7300K36 7301K38 7306K36 7310K36 7506K4 7592K6 7660K12 7691K14 7700K1 8391K108 8396K108 8824K14 8828K13 8835K3 8858K44 PS83-121G 1-1825192-0 A201SCWZB04 A207SYCB04 A208J61ZQ0004 A221T1TCQ A232M1YCQ A323S1CWZQ A423S1CWZG-M8 1201W 12156AX408 12147AGKX679 12246X778 12TW49-3D 130312 13037L 13001X AE101MD1W4B04 AE208SD1W4B04 MS24659-22D MS27407-5 1520230-9