Pushbutton switches for harsh environments • bushing Ø 12 mm • momentary



Shiranon, 211

DISTINCTIVE FEATURES

Illuminated or non-illuminated
Tactile feedback
Wide variety of configurations
Flat round actuator for optional marking
Sealed to IP67 and IP69K



ENVIRONMENTAL SPECIFICATIONS

- Front panel sealing: IP67 according to IEC 60529 IP69K according to DIN 40050-9 (non-illuminated) with cap U5125
- Shock resistance: 100 g according to IEC 512-4, test 6c
- Vibration resistance: 10-500Hz 10 g according to IEC 512-4, test 6d
- Salt spray: IEC 512-6, test 11f
- Robustness (non-illuminated): IK06 according to EN 62262 (1 joule)
- Operating temperature: -40 °C to +85 °C (-40 °F to +185 °F)



ELECTRICAL SPECIFICATIONS

 Max. current/voltage rating with resistive load (gold plated silver contacts):

5 A 28 VDC, 70,000 cycles (only function 3) 0.2 A 48 VDC, 500,000 cycles 0.5 A 48 VAC, 500,000 cycles

For W terminals, current has to be limited to 400 mA.

- Initial contact resistance: 100 m Ω max.
- Insulation resistance: 1 G Ω min. at 500 VDC
- Dielectric strength: 1,500 Vrms
- Contact bounce: 10 ms





LED COMPONENT SP			NENT SPECIFICATIONS
LED color	Forward current	Typ. forward voltage	Max. forward voltage
Super red (L0S)	20 mA	2.1 V	2.3 V
Yellow (L0Y)	20 mA	2.1 V	2.3 V
Green (L0G)	20 mA	2.1 V	2.3 V
Blue (L0B)	20 mA	3.2 V	3.8 V
White (L0W)	20 mA	3.35 V	4.25 V
Red/green (LSG)	20 mA	Red: 1.95 V / green: 2.1 V	2.5 V
Yellow/green (LYG)	20 mA	Yellow: 2 V / green: 2.1 V	2.5 V

A resistor must be series-connected by the user.

Resistor value = supply voltage - LED forward voltage

LED forward current

The company reserves the right to change specifications without notice.

Pushbutton switches for harsh environments • bushing Ø 12 mm • momentary



GENERAL SPECIFICATIONS

- Panel thickness: 1.5 mm (.059) min. 4 mm (.157 max.)
- Total travel:

Function 3: 1.7 mm (.067) ± 0.3 mm (0.012) Function 5: 1.3 mm $(.051) \pm 0.3$ mm (0.012)

- Typical operating force: 4 N ± 2 N
- Low level/mech. life: 1,000,000 cycles
- Torque: 1.5 Nm max. applied to nut
- Soldering: 320 °C (608 °F) max. for 3 sec.



MATERIALS

- Case: thermoplastic UL94-V0
- Actuator: polyamide 6/6
- Bushing/bezel: zinc die-cast (zamak), black painted
- Contacts: silver, gold plated (std)
 - brass, gold plated (for option 104)
- Output wires (flying lead terminals):

F version: AWG20, section 0.6 mm² W version: AWG24, section 0.23 mm²

• LED wires:

F version: AWG26, section 0.12 mm² W version: AWG24, section 0.23 mm²

- Lens: polycarbonate
- Terminal seal: epoxy

AGENCY APPROVAL



2 A 125 VAC/250 VAC File E83438 See following pages.

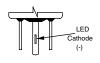


TERMINALS

ILLUMINATED MODELS

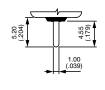




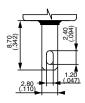


Straight P

NON-ILLUMINATED MODELS



Straight P



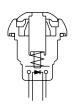


NON-ILLUMINATED MODELS

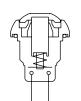


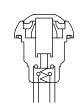
ELECTRICAL FUNCTIONS

ILLUMINATED MODELS



Function 3 (NO)

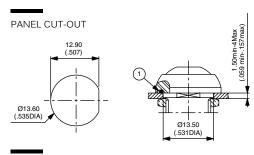




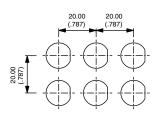
Function 3 (NO) Function 5 (NC/NO)

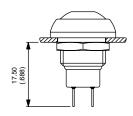


MOUNTING



MATRIX MOUNTING - BACK OF PANEL SPACE REQUIREMENT

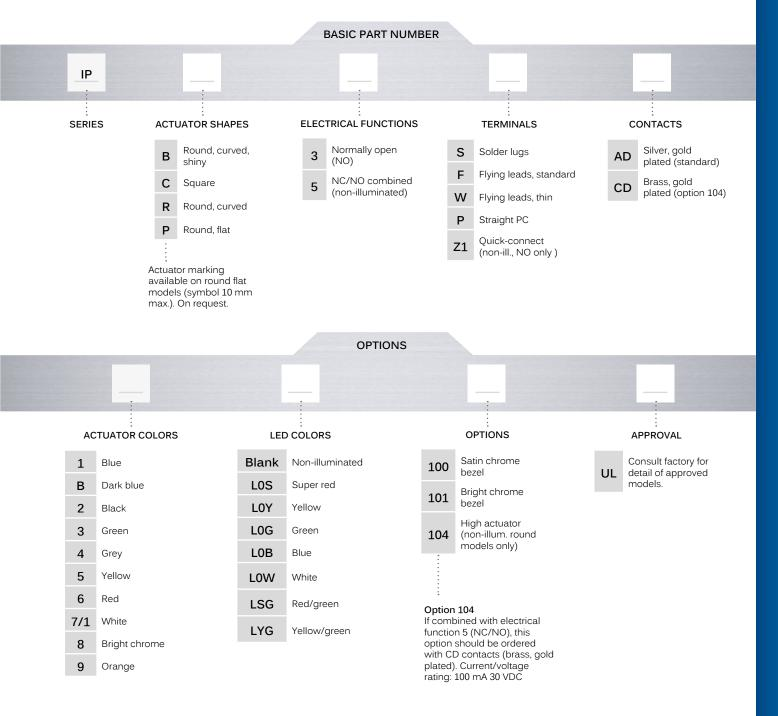




Pushbutton switches for harsh environments • bushing Ø 12 mm • momentary

(£3)

BUILD YOUR PART NUMBER





ABOUT THIS SERIES

On the following pages, you will find successively basic part numbers of switches and options in the same order as in above chart.

- Notice: please note that not all combinations of above numbers are available. Refer to the following pages for further information.
- (d) A sealing boot is available to protect the switches against frost and sand. See "Sealing Boots" section of website.
- Mounting accessories: Standard hardware supplied: 1 hex nut 14 mm (.551) across flats and 1 O-ring. Hex nut part number U166.

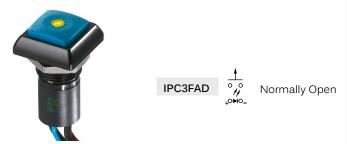
Pushbutton switches for harsh environments • bushing Ø 12 mm • momentary

SQUARE - ILLUMINATED SOLDER LUG TERMINALS



Also available with straight PC terminals: IPC3PAD LED color is indicated by the bottom of the switch.

SQUARE - ILLUMINATED FLYING LEAD TERMINALS



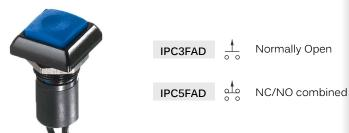
For THIN flying leads, replace F with W. Wire colors: black: NO contact, red: LED anode(+), blue: LED cathode(-) Shown with standard flying lead terminals.

SQUARE - NON ILLUMINATED SOLDER LUG TERMINALS

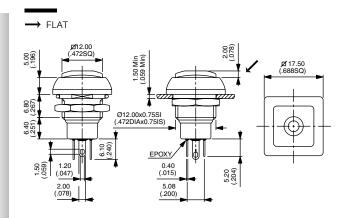


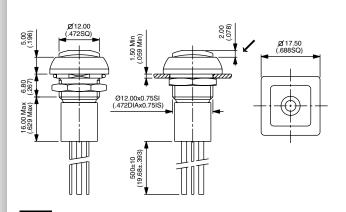
Also available with straight PC terminals: IPC3PAD (NO) or IPC5PAD (NC/NO) and quick-connect terminals: IPC3Z1AD (NO only)

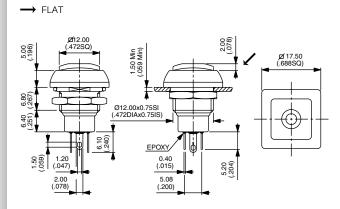
SQUARE - NON ILLUMINATED FLYING LEAD TERMINALS

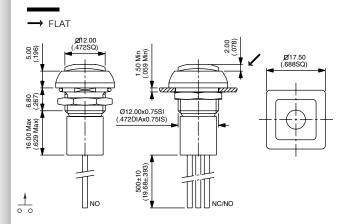


For THIN flying leads, replace F with W. Wire colors (NC/NO): black: NO, blue: NC. Shown with standard flying lead terminals.









Pushbutton switches for harsh environments • bushing Ø 12 mm • momentary

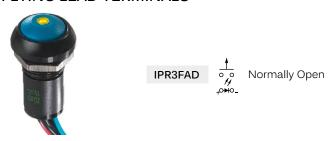
→ FLAT

ROUND - ILLUMINATED SOLDER LUG TERMINALS




Also available with straight PC terminals: IPR3PAD LED colour is indicated by the bottom of the switch.

ROUND - ILLUMINATED FLYING LEAD TERMINALS



For THIN flying leads, replace F with W. Wire colors: black: NO contact, red: LED anode(+), blue: LED cathode(-) Shown with standard flying lead terminals.

ROUND - NON ILLUMINATED SOLDER LUG TERMINALS

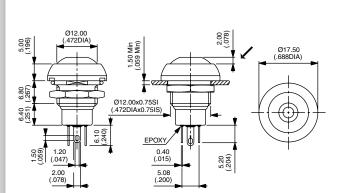


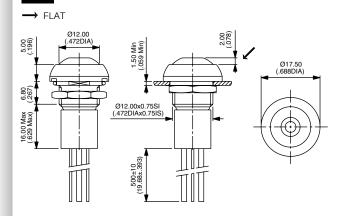
Also available with straight PC terminals: IPC3PAD (NO) or IPC5PAD (NC/NO) and quick-connect terminals: IPC3Z1AD (NO only)

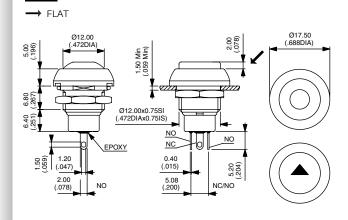
ROUND - NON ILLUMINATED FLYING LEAD TERMINALS

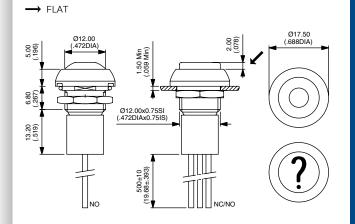


For THIN flying leads, replace F with W. Wire colors (NC/NO): black: NO, blue: NC Shown with standard flying lead terminals.

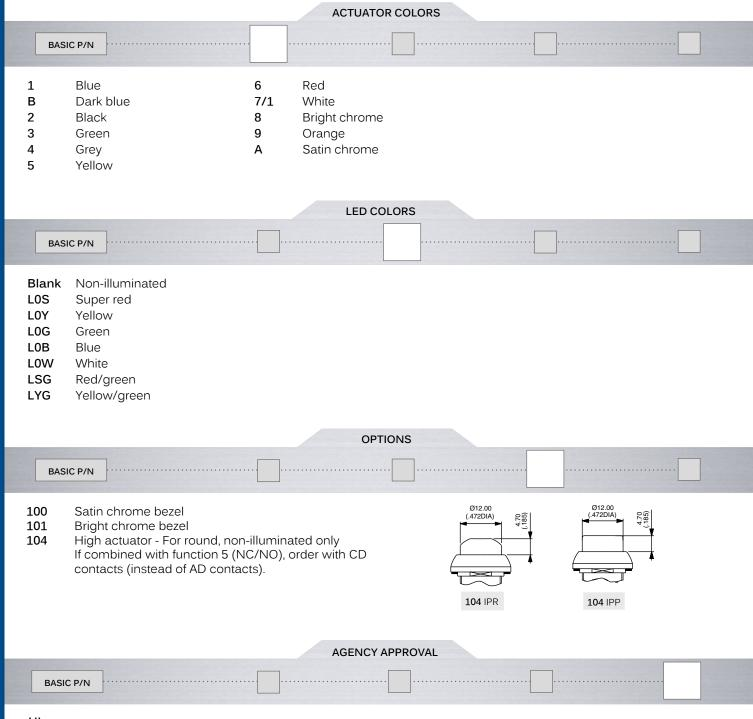








Pushbutton switches for harsh environments • bushing Ø 12 mm • momentary



UL

Consult factory for details of approved models. To order switches marked UL, complete above box with "UL".

X-ON Electronics

Largest Supplier of Electrical and Electronic Components

Click to view similar products for Pushbutton Switches category:

Click to view products by Apem manufacturer:

Other Similar products are found below:

8940K2012 LW1L-M1C10V-A LW1L-M1C70-A LW2L-A1C20M-GD LW2L-M1C20M-A 60324L M22-D-R-GB0/K11 M7E-HRN2 67021K512 67081K512X 701PB580 7190K101 7199K101 810K12910 810KSV30B MML21EA2ADK MML21KA3ABK MML23KA3AC05K-001 MML23KW3AA01W 8418K2 8442K3 8450K1 860K11911T01A 861901 861K11911T01A07 861K13810T00A14 861K13911 8646AB6X718UL 8646ABUL 9001KXRK 907AYY100 PMHD155A1 95-313.000 9533CD4+U574+U4922 95-414.000 99-450.837 99-453.837 PV3H2B0NN-341 1203MRA A22NZBGANGA A22NZBMMNGA A22NZBNANGA A22NZBMANGA A22NZBMA1X03EC56 A3A-5123-02 A3A-7140 A3A-7340 A3U-TMW-A2C-5M A595