

LPT25 Series

25 Watts

Data Sheet

Total Power: 25 - 40 Watts Input Voltage: 85 - 264 Vac 120 - 300 Vdc

of Outputs: Triple

SPECIAL FEATURES

- Universal input
- 3" x 5" footprint
- Less than 1U high
- Remote sense on main output
- Built-in EMI filter
- Low output ripple
- Adjustable main output
- Overvoltage protection
- Overload protection
- 110 KHz switching frequency
- LPX40 enclosure kit available
- RoHS compliant
- Two year warranty

SAFETY

■ TUV	60950 11774-3336-1241 (LC#84936)
• UL	UL60950 E132002
• cUL	60950 LR53982C
NEMKO	EN 60950/EMKO-TUE P95100411 (74-sec) 203
■ CB	Certificate and report 1569, 1570, 1571, 1572
■ CE	Mark (LVD)



Electrical Specifications		
Input		
Input range	85 - 264 Vac; 120 - 300 Vdc	
Frequency	47 - 440 Hz	
Inrush current	< 15 A peak @ 115 Vac; < 30 A peak @ 230 Vac, cold start @ 25 °C	
Input current	1A max. (RMS) @ 115 Vac	
Efficiency	70% typical at full load	
EMI	FCC Class B conducted; CISPR 22 Class B conducted EN55022 Class B conducted; VDE 0878 PT3 Class B conducted	
Safety ground leakage current	< 0.5 mA @ 50/60 Hz, 264 Vac input	
Output		
Maximum power	25 W for convection; 40 W with 30CFM forced air	
Cross regulation	±2% on output 1; ±5% on outputs 2, 3	
Adjustment range	-5, +10% minimum	
Hold-up time	20 ms @ 25 W load, 115 Vac nominal line	
Overload protection	Short circuit protection on all outputs. Case overload protected @ 110% to 145% above peak rating	
Overvoltage protection	5.7 to 6.7 Vdc on the main output	
Remote sense	Compensates for 0.5 V lead drop min. Will operate without remote sense connected. Reverse connection protected.	



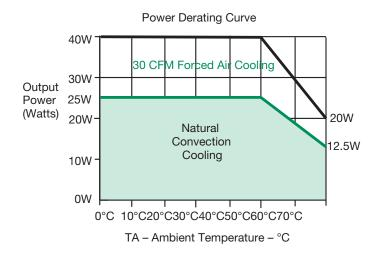
Environmental Specifications		
Operating temperature	0 °C to 50 °C ambient derate each output at 2.5% per degreefrom 50 °C to 70 °C, -20 °C start up.	
Electromagnetic susceptibility	Designed to meet IEC 801, -2, -3, -4, -5, -6, Level 3	
Humidity	Operating; non-condensing 5% to 95%	
Vibration	Three orthogonal axes, sweep at 1 oct/min, 5 min. dwellat four major resonances 0.75 G peak 5 Hz to 500 Hz, operational	
Storage temperature	-40 °C to 85 °C	
Temperature coefficient	±.04% per °C	
MTBF demonstrated	>550,000 hours at full load and 25 °C ambient conditions	

Ordering Information							
Model Number	Output Voltage	Minimum Load	Maximum Load with Convection Cooling	Maximum Load with 30CFM Forced Air	Peak Load¹	Regulation ²	Ripple P/P(PARD) ³
LPT22	5 V	0.3 A	3 A	4 A	5 A	±2%	50 mV
	12 V	0.1 A	1.5 A	2 A	3 A	±5%	120 mV
	-12 V	0 A	0.5 A	0.7 A	1 A	±5%	120 mV
LPT23	5 V	0.4 A	4 A	5 A	6 A	±2%	50 mV
	12 V	0 A	0.5 A	0.7 A	1 A	±5%	120 mV
	-12 V	0 A	0.5 A	0.7 A	1 A	±5%	120 mV
LPT24	5 V	0.3 A	3 A	4 A	5 A	±2%	50 mV
	12 V	0.1 A	1.5 A	2 A	3 A	±5%	120 mV
	-5 V	0 A	0.5 A	0.7 A	1 A	±5%	50 mV
LPT25	5 V	0.3 A	3 A	4 A	5 A	±2%	50 mV
	15 V	0.1 A	1.5 A	2 A	2 A	±5%	150 mV
	-15 V	0 A	0.5 A	0.7 A	1 A	±5%	150 mV

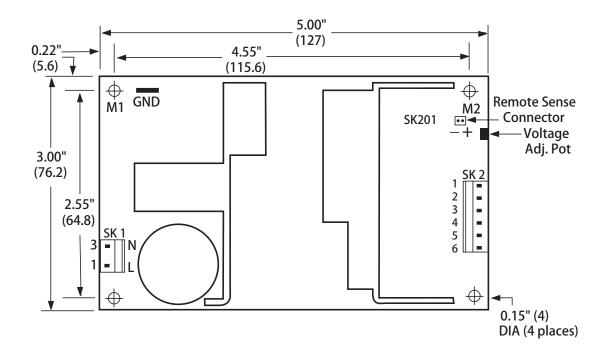
- 1. Peak current lasting <30 seconds with a maximum 10% duty cycle.
- 2. At 25 °C including initial tolerance, line voltage, load currents and output voltages adjusted to factory settings.

11 11 11

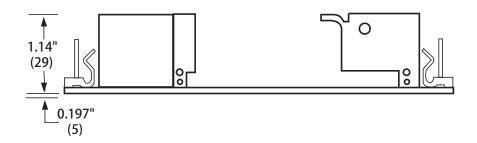
- 3. Peak-to-peak with 20 MHz bandwidth and 10 µF in parallel with a 0.1 µF capacitor at rated line voltage and load ranges.
- 4. Minimum Loads are required.
- 5. (-T) indicates Terminal Block option for input and output (instead of Molex type).
- 6. This product is a Component Power Supply and is only for inclusion by professional installers within other equipment and must not be operated as a standalone product. EMC compliance to appropriate standards must be verified at the system level. This product is for sale to OEMs and System Integrators, including through Distribution Channels. It is not intended for sale to End Users.



Mechanical Drawing



to to the tr



Pin Assignments				
Connector	LPT22	LPT23	LPT24	LPT25
SK1-1	Line	Line	Line	Line
SK1-3	Neutral	Neutral	Neutral	Neutral
SK2-1	+12V	+12V	+12V	+15V
SK2-2	+5V	+5V	+5V	+5V
SK2-3	+5V	+5V	+5V	+5V
SK2-4	Common	Common	Common	Common
SK2-5	Common	Common	Common	Common
SK2-6	-12V	-12V	-5V	-15V
SK201-1	+Sense	+Sense	+Sense	+Sense
SK201-2	-Sense	-Sense	-Sense	-Sense

1-1-1

Mating Connectors		
AC Input	Molex 09-50-8031 (USA) 09-93-0300 (UK) PINS: 08-52-0113	
DC Outputs	Molex 09-50-8061 (USA) 09-93-0600 (UK) PINS: 09-93-0600 (UK)	
Remote Sense	Molex 22-01-2025 PINS: 08-52-0123	
Astec Connector Kit #70-841-006, includes all of the above		

- 1. Specifications subject to change without notice.
- 2. All dimensions in inches (mm), tolerance is ± 0.02 " (± 0.5 mm)
- 3. Mounting holes M1 and M2 should be grounded for EMI purposes.
- 4. Mounting hole M1 is safety ground connection.
- 5. Specifications are for convection rating at factory settings at115 VAC input, 25°C unless otherwise stated.
- 6. Warranty: 2 year
- 7. Weight: 0.5lbs/0.23kg

WORLDWIDE OFFICES

Americas

2900 South Diablo Way Suite B100 Tempe, AZ 85282, USA +1 888 412 7832

Europe (UK)

Ground Floor Offices, Barberry House 4 Harbour Buildings, Waterfront West Brierley Hill, West Midlands DY5 1LN, UK +44 (0) 1384 842 211

Asia (HK)

14/F, Lu Plaza 2 Wing Yip Street Kwun Tong, Kowloon Hong Kong +852 2176 3333



www.artesyn.com

For more information: www.artesyn.com
For support: productsupport.ep@artesyn.com

X-ON Electronics

Largest Supplier of Electrical and Electronic Components

Click to view similar products for Switching Power Supplies category:

Click to view products by Artesyn Embedded Technologies manufacturer:

Other Similar products are found below:

70841011 73-551-0005 73-551-0048 PS3E-B12F PS3E-E12F AAD600S-4-OP R22095 KD0204 9021 LDIN100150 LPM000-BBAR-01 LPX17S-C EVS57-10R6/R FP80 FRV7000G 22929 PS3E-F12F CQM1IA121 40370121900 VI-PU22-EXX 40370121910 LDIN5075 LPM615-CHAS LPX140-C 09-160CFG 70841025 VPX3000-CBL-DC VI-LUL-IU LPM000-BBAR-05 LPM000-BBAR-08 LPM124-OUTA1-48 LPM000-BBAR-07 LPM109-OUTA1-10 LPM616-CHAS 08-30466-1055G 08-30466-2175G 08-30466-2125G DMB-EWG TVQF-1219-18S 6504-226-2101 CQM1IPS01 SP-300-5 CQM1-IPS02 VI-MUL-ES 22829 08-30466-0065G VI-RU031-EWWX 08-30466-0028G EP3000AC48INZ VP-C2104853