

## PTH03030 ART



3.3 Vin single output

DC-DC CONVERTERS

POLA Non-isolated

NEW Product





- 30 A output current
- 3.3 V input voltage
- Wide-output voltage adjust (0.8 Vdc to 2.5 Vdc)
- Auto-track<sup>™</sup> sequencing\*
- Margin up/down controls
- · Pre-bias start-up capability
- Efficiencies up to 93%
- Output ON/OFF inhibit
- Output voltage sense
- Point-of-Load-Alliance (POLA) compatible
- Available RoHS compliant

The PTH03030 is a next generation series of non-isolated dc-dc converters offering some of the most advanced POL features available in the industry. The primary new feature provides for sequencing between multiple modules, a function, which is becoming a necessity for powering advanced silicon including DSP's, FPGA's and ASIC's requiring controlled power-up and power-down. Other industry leading features include margin up/down controls, pre-bias start-up capability and efficiencies up to 93%. The PTH03030 has an input voltage of 2.95 Vdc to 3.65 Vdc and offers a wide 0.8 Vdc to 2.5 Vdc output voltage range with up to 30 A output current, which allows for maximum design flexibility and a pathway for future upgrades.







2 YEAR WARRANTY

All specifications are typical at nominal input, full load at 25 °C unless otherwise stated  $C_{in}$  = 1500  $\mu$ F,  $C_{out}$  = 0  $\mu$ F

**SPECIFICATIONS** 

#### **OUTPUT SPECIFICATIONS**

Voltage adjustability	(See Note 4)	0.8-2.5 Vdc
Setpoint accuracy		±2.0% Vo
Line regulation		±10 mV typ.
Load regulation		±12 mV typ.
Total regulation		±3.0% Vo
Minimum load		0 A
Ripple and noise	20 MHz bandwidth	30 mV pk-pk
Temperature co-efficient	-40 °C to +85 °C	±0.5% Vo
Transient response (See Note 5)	Overshoot	70 µs recovery time /undershoot 100 mV
Margin adjustment		±5.0% Vo

#### **INPUT SPECIFICATIONS**

Input voltage range	(See Note 3)	2.95-3.65 Vdc
Input current	No load	10 mA typ.
Remote ON/OFF	(See Note 1)	Positive logic
Start-up time		1 V/ms
Undervoltage lockout		2.8-2.95 V typ.
Track input voltage	Pin 11 (See Note 6, 7)	±0.3 Vin

#### **EMC CHARACTERISTICS**

Electrostatic discharge	EN61000-4-2, IEC801-2
Conducted immunity	EN61000-4-6
Radiated immunity	EN61000-4-3

#### **GENERAL SPECIFICATIONS**

Efficiency	(See Efficiency Table) 93%		93% max.
Insulation voltage			Non-isolated
Switching frequency		275	kHz to 325 kHz
Approvals and standards			EN60950 UL/cUL60950
Material flammability			UL94V-0
Dimensions	$(L \times W \times H)$		8.45 x 9.00 mm 1.120 x 0.354 in
Weight			10 g (0.35 oz)
MTBF	Telcordia SR-	332 2	2,821,000 hours

#### **ENVIRONMENTAL SPECIFICATIONS**

Thermal performance	Operating ambient, temperature	-40 °C to +85 °C	
(See Note 2)	Non-operating	-40 °C to +125 °C	
MSL ('Z' suffix only)	JEDEC J-STD-020C	Level 3	

#### **PROTECTION**

Short-circuit	Auto reset	45 A typ.
Thermal		Yes

#### **International Safety Standard Approvals**



UL/cUL CAN/CSA-C22.2 No. 60950-1-03/UL 60950-1, File No. E174104



TÜV Product Service (EN60950) Certificate No. B 04 06 38572 044 CB Report and Certificate to IEC60950, Certificate No. US/8292/UL

\*Auto-track™ is a trade mark of Texas Instruments



## PTH03030 ARTI



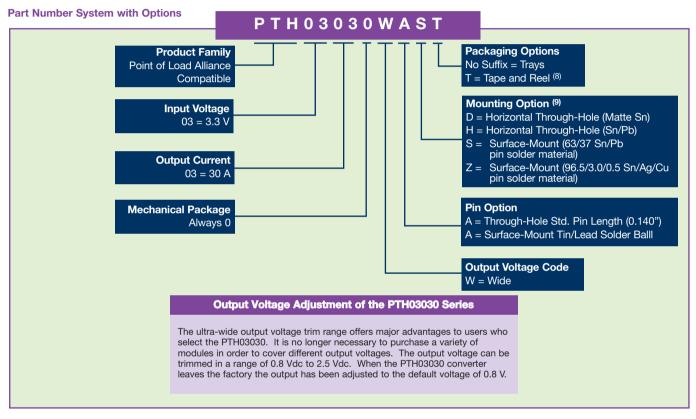
3.3 Vin single output

DC-DC CONVERTERS POLA Non-isolated

For the most current data and application support visit www.artesyn.com/powergroup/products.htm

**NEW Product** 

OUTPUT POWER	INPUT	OUTPUT	OUTPUT	OUTPUT CURRENT	EFFICIENCY	REGU	LATION	MODEL
(MAX.)	VOLTAGE	VOLTAGE	(MIN.)	(MAX.)	(MAX.)	LINE	LOAD	NUMBER <sup>(9,10)</sup>
75 W	2.95-3.65 Vdc	0.8-2.5 Vdc	0 A	30 A	93%	±10 mV	±12 mV	PTH03030



#### **Notes**

Remote ON/OFF. Positive Logic

Pin 3 open; or V > Vin - 0.5 V

Pin 3 GND; or V < 0.8 V (min - 0.2 V)

See Figure 1 for safe operating curve.

- A 1,500 µF electrolytic input capacitor is required for proper operation. The capacitor must be rated for a minimum of 900 mA rms of ripple current.
- An external output capacitor is not required for basic operation. Adding 330 µF of distributed capacitance at the load will improve the transient response.
- 1 A/ $\mu$ s load step, 50 to 100% I $_{omax}$ .  $C_{out}$  = 330  $\mu$ F. If utilized Vout will track applied voltage by  $\pm 0.3$  V (up to Vo set point).
- The pre-bias start-up feature is not compatible with Auto-Track <sup>™</sup>. This is because when the module is under Auto-Track <sup>™</sup> control, it is fully active and will sink current if the output voltage is below that of a back-feeding source. Therefore to ensure a pre-bias hold-off, one of the following two techniques must be followed when input power is first applied to the module. The Auto-Track $^{\text{TM}}$  function must either be disabled, or the module's output held off using the Inhibit pin. Refer to Application Note 152 for more details.
- Tape and reel packaging only available on the surface-mount versions.
- To order Pb-free (RoHS compatible) surface-mount parts replace the mounting option 'S' with 'Z', e.g. PTH03030WAZ. To order Pb-free (RoHS compatible) through-hole parts replace the mounting option 'H' with 'D', e.g. PTH03030WAD.
- 10 NOTICE: Some models do not support all options. Please contact your local Artesyn representative or use the on-line model number search tool at http://www.artesyn.com/powergroup/products.htm to find a suitable alternative.

EFFICIENCY TABLE (I <sub>O</sub> = 20 A)					
OUTPUT VOLTAGE	EFFICIENCY				
Vo = 1.0 V	85%				
Vo = 1.2 V	87%				
Vo = 1.5 V	89%				
Vo = 1.8 V	91%				
Vo = 2.0 V	92%				
Vo = 2.5 V	93%				



# PTH03030 3.3 Vin single output



DC-DC CONVERTERS POLA Non-isolated

For the most current data and application support visit www.artesyn.com/powergroup/products.htm

**NEW Product** 

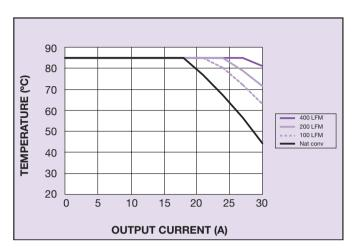


Figure 1 - Safe Operating Area
Vin = 3.3 V, Output Voltage = 2.5 V (See Note A)

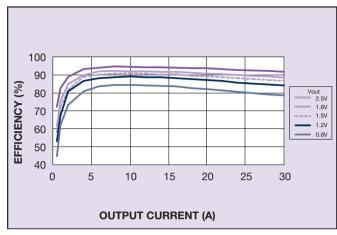


Figure 2 - Efficiency vs Load Current Vin = 3.3 V (See Note B)

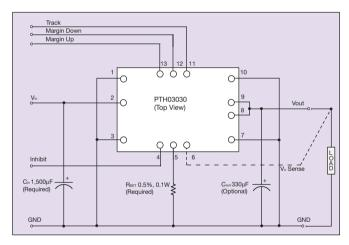


Figure 3 - Standard Application

#### **Notes**

- A SOA curves represent the conditions at which internal components are within the Artesyn derating guidelines.
   B Characteristic data has been developed from actual products tested at
- B Characteristic data has been developed from actual products tested at 25 °C. This data is considered typical data for the converter.



## PTH03030 3.3 Vin single output



DC-DC CONVERTERS POLA Non-isolated

For the most current data and application support visit www.artesyn.com/powergroup/products.htm

NEW Product

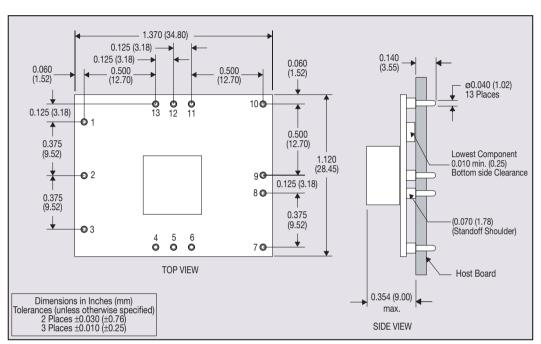
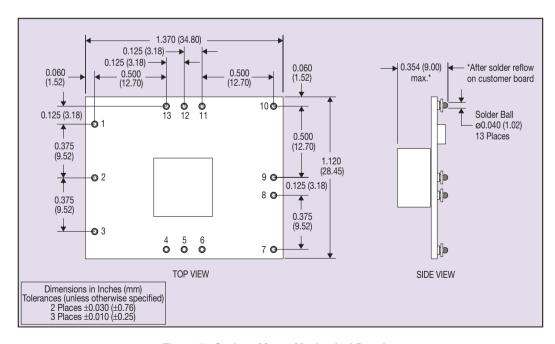


Figure 4 - Plated Through-Hole Mechanical Drawing



PIN CONNECTIONS			
PIN NO.	FUNCTION		
1	Ground		
2	Vin		
3	Ground		
4	Inhibit*		
5	Vo adjust		
6	Vo sense		
7	Ground		
8	Vout		
9	Vout		
10	Ground		
11	Track		
12	Margin down*		
13	Margin up*		

\*Denotes negative logic: Open = Normal operation Ground = Function active

Figure 5 - Surface-Mount Mechanical Drawing

Datasheet © Artesyn Technologies® 2005

The information and specifications contained in this datasheet are believed to be correct at time of publication. However, Artesyn Technologies accepts no responsibility for consequences arising from printing errors or inaccuracies. The information and specifications contained or described herein are subject to change in any manner at any time without notice. No rights under any patent accompany the sale of any such product(s) or information contained herein.

Please consult our website for the following items: 

Application Note

www.artesyn.com

### **X-ON Electronics**

Largest Supplier of Electrical and Electronic Components

Click to view similar products for Non-Isolated DC/DC Converters category:

Click to view products by Artesyn Embedded Technologies manufacturer:

Other Similar products are found below:

PSR152.5-7IR APTH003A0X-SRZ SPM1004-3V3C R-785.0-05 10E24-P15-10PPM 1E24-P4-25PPM-SHV-5KV PROPOWER-3.3V MYGTM01210BZN 40C24-N250-I5-H 40A24-P30-E 3V12-P0.8 10C24-N250-I10-AQ-DA 4AA24-P20-M-H 3V12-N0.8 3V24-P1 3V24-N1 BMR4672010/001 BMR4652010/001 6AA24-P30-I5-M 6AA24-N30-I5-M BM2P101X-Z 35A24-P30 2.5M24-P1 PTV03010WAD PTV05020WAH PTV12010LAH PTV12020WAD R-7212D R-7212P R-78AA15-0.5SMD R-78AA5.0-1.0SMD 30A24-N15-E 10A12-P4-M 10C24-N250-I5 10C24-P125 10C24-P250-I5 6A24-P20-I10-F-M-25PPM 1A24-P30-F-M-C TSR 1-24150SM 1/2AA24-N30-I10 1C24-N125 12C24-N250 V7806-1500 PTV12020LAH PTV05010WAH PTN04050CAZT PTH12020WAD PTH12020LAS PTH05050YAH PTH05T210WAH