

PTH03060 ART

3.3 Vin single output



DC-DC CONVERTERS

POLA Non-isolated

NEW Product





- 10 A output current
- 3.3 V input voltage
- Wide-output voltage adjust (0.8 Vdc to 2.5 Vdc)
- Auto-track[™] sequencing*
- · Margin up/down controls
- · Pre-bias start-up capability
- Efficiencies up to 93%
- Output ON/OFF inhibit
- Output voltage sense
- · Point-of-Load-Alliance (POLA) compatible
- Available RoHS compliant

The PTH03060 is a next generation series of non-isolated dc-dc converters offering some of the most advanced POL features available in the industry. The primary new feature provides for sequencing between multiple modules, a function, which is becoming a necessity for powering advanced silicon including DSP's, FPGA's and ASIC's requiring controlled power-up and power down. Other industry leading features include margin up/down controls, pre-bias start-up capability and efficiencies up to 93%. The PTH03060 has an input voltage of 2.95 Vdc to 3.65 Vdc and offers a wide 0.8 Vdc to 2.5 Vdc output voltage range with up to 10 A output current, which allows for maximum design flexibility and a pathway for future upgrades.







2 YEAR WARRANTY

All specifications are typical at nominal input, full load at 25 °C unless otherwise stated $C_{\rm in}$ = 330 μ F, $C_{\rm out}$ = 0 μ F

SPECIFICATIONS

OUTPUT SPECIFICATIONS

Voltage adjustability	(See Note 4)	0.8-2.5 Vdc
Setpoint accuracy		±2.0% Vo
Line regulation		±10 mV typ.
Load regulation		±12 mV typ.
Total regulation		±3.0% Vo
Minimum load		0 A
Ripple and noise	20 MHz bandwidth	20 mV pk-pk
Temperature co-efficient	-40 °C to +85 °C	±0.5% Vo
Transient response (See Note 5)	Overshoot.	70 µs recovery time /undershoot 100 mV
Margin adjustment		±5.0% Vo

INPUT SPECIFICATIONS

	Input voltage range	(See Note 3)	2.95-3.65 Vdc
	Input current	No load	10 mA typ.
	Remote ON/OFF	(See Note 1)	Positive logic
Start-up time			1 V/ms
	Undervoltage lockout		2.8-2.95 Vdc typ.
	Track input voltage	Pin 8 (See Note 6, 7)	±0.3 Vin

EMC CHARACTERISTICS

Electrostatic discharge	EN61000-4-2, IEC801-2
Conducted immunity	EN61000-4-6
Radiated immunity	EN61000-4-3

GENERAL SPECIFICATIONS

Efficiency	(See Efficiency Table)	93% max.
Insulation voltage		Non-isolated
Switching frequency	30	0 kHz typ. ±25 kHz
Approvals and standards		EN60950 UL/cUL60950
Material flammability		UL94V-0
Dimensions	(= , =	x 15.75 x 9.00 mm 5 x 0.620 x 0.354 in
Weight		3.7 g (0.13 oz)
MTBF	Telcordia SR-332	7,092,000 hours

International Safety Standard Approvals



UL/cUL CAN/CSA-C22.2 No. 60950-1-03/UL 60950-1, File No. E174104



TÜV Product Service (EN60950) Certificate No. B 04 06 38572 044 CB Report and Certificate to IEC60950, Certificate No. US/8292/UL

ENVIRONMENTAL SPECIFICATIONS

Thermal performance (See Note 2)	Operating ambient, temperature	-40 °C to +85 °C	
	Non-operating	-40 °C to +125 °C	
MSL ('Z' suffix only)	JEDEC J-STD-020C	Level 3	

PROTECTION

Short-circuit Auto reset 20 A typ.

*Auto-track™ is a trade mark of Texas Instruments



PTH03060



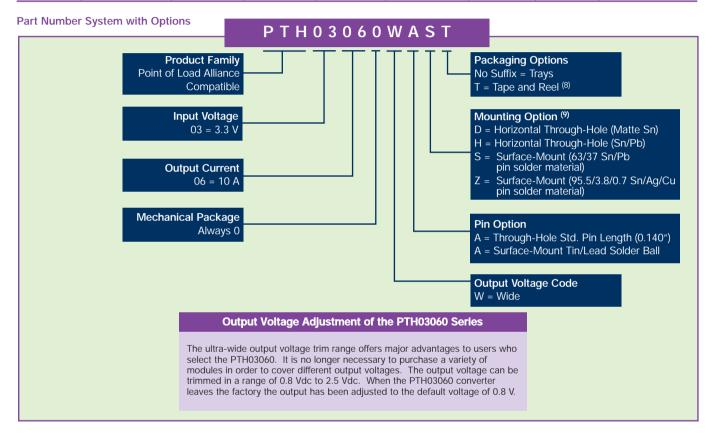
3.3 Vin single output

DC-DC CONVERTERS POLA Non-isolated

For the most current data and application support visit www.artesyn.com/powergroup/products.htm

NEW Product

OUTPUT POWER	INPUT	OUTPUT	OUTPUT	OUTPUT	EFFICIENCY	REGU	ILATION	MODEL
(MAX.)	VOLTAGE	VOLTAGE	(MIN.)	(MAX.)	(MAX.)	LINE	LOAD	NUMBER ^(9,10)
25 W	2.95-3.65 Vdc	0.8-2.5 Vdc	0 A	10 A	93%	±10 mV	±12 mV	PTH03060



Notes

Remote ON/OFF. Positive Logic

ON: Pin 3 open; or V > Vin - 0.5 V OFF:

Pin 3 GND; or V < 0.8 V (min - 0.2 V).

See Figure 1 for safe operating curve.

A 330 µF electrolytic input capacitor is required for proper operation. The capacitor must be rated for a minimum of 700 mA rms of ripple current.

An external output capacitor is not required for basic operation. Adding 330 µF of distributed capacitance at the load will improve the transient response

1 A/μs load step, 50 to 100% I_{omax}, C_{out} = 330 μF.

If utilized Vout will track applied voltage by ±0.3 V (up to Vo set point).

The pre-bias start-up feature is not compatible with Auto-Track because when the module is under $\mathsf{Auto\text{-}Track}^{\scriptscriptstyle\mathsf{TM}}$ control, it is fully active and will sink current if the output voltage is below that of a back-feeding source. Therefore to ensure a pre-bias hold-off, one of the following two techniques must be followed when input power is first applied to the module. The Auto-Track $^{\mathbb{M}}$ function must either be disabled, or the module's output held off using the Inhibit pin. Refer to Application Note 154 for more details.

Tape and reel packaging only available on the surface-mount versions.

To order Pb-free (RoHS compatible) surface-mount parts replace the mounting option 'S' with 'Z', e.g. PTH03060WAZ. To order Pb-free (RoHS compatible) through-hole parts replace the mounting option 'H' with 'D', e.g. PTH03060WAD.

10 NOTICE: Some models do not support all options. Please contact your local Artesyn representative or use the on-line model number search tool at http://www.artesyn.com/powergroup/products.htm to find a suitable

EFFICIENCY TABLE (I _O = 7 A)					
OUTPUT VOLTAGE	EFFICIENCY				
Vo = 1.0 V	85%				
Vo = 1.2 V	87%				
Vo = 1.5 V	89%				
Vo = 1.8 V	91%				
Vo = 2.0 V	92%				
Vo = 2.5 V	93%				



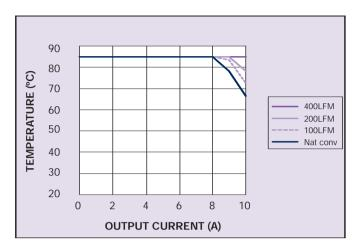
DC-DC CONVERTERS

PTH03060 3.3 Vin single output



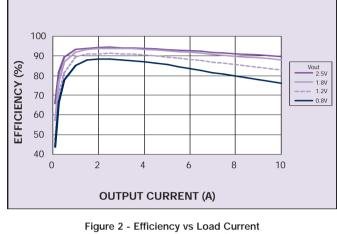
For the most current data and application support visit www.artesyn.com/powergroup/products.htm

NEW Product



POLA Non-isolated

Figure 1 - Safe Operating Area Vin = 3.3 V, Output Voltage = 2.5 V (See Note A)



Vin = 3.3 V (See Note B)

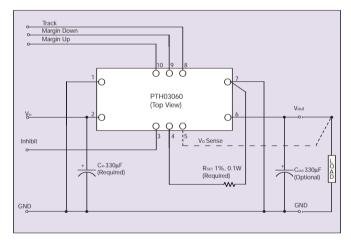


Figure 3 - Standard Application

Notes

- SOA curves represent the conditions at which internal components are within the Artesyn derating guidelines.
- Characteristic data has been developed from actual products tested at 25 °C. This data is considered typical data for the converter.



PTH03060 3.3 Vin single output



DC-DC CONVERTERS POLA Non-isolated 4

For the most current data and application support visit www.artesyn.com/powergroup/products.htm

NEW Product

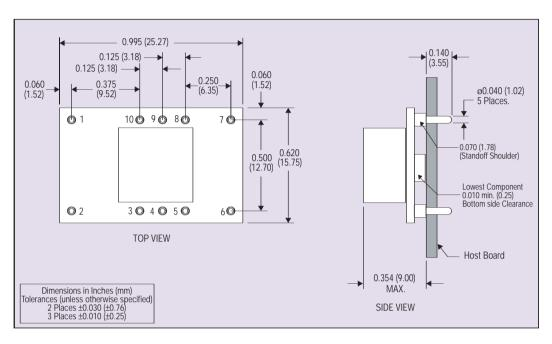
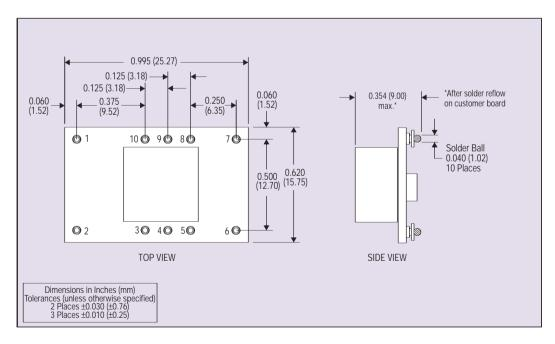


Figure 1 - Plated Through-Hole Mechanical Drawing



PIN CONNECTIONS		
PIN NO. FUNCTION		
1	Ground	
2	Vin	
3	Inhibit*	
4	Vo adjust	
5	Vo sense	
6	Vout	
7	Ground	
8	Track	
9	Margin down*	
10	Margin up*	

*Denotes negative logic: Open = Normal operation Ground = Function active

Figure 2 - Surface-Mount Mechanical Drawing

Datasheet © Artesyn Technologies® 2006

The information and specifications contained in this datasheet are believed to be correct at time of publication. However, Artesyn Technologies accepts no responsibility for consequences arising from printing errors or inaccuracies. The information and specifications contained or described herein are subject to change in any manner at any time without notice. No rights under any patent accompany the sale of any such product(s) or information contained herein.

Please consult our website for the following items:

Application Note

www.artesyn.com

X-ON Electronics

Largest Supplier of Electrical and Electronic Components

Click to view similar products for Non-Isolated DC/DC Converters category:

Click to view products by Artesyn Embedded Technologies manufacturer:

Other Similar products are found below:

PSR152.5-7IR APTH003A0X-SRZ SPM1004-3V3C R-785.0-05 10E24-P15-10PPM 1E24-P4-25PPM-SHV-5KV CA-17205-L4
PROPOWER-3.3V MYGTM01210BZN 40C24-N250-I5-H 40A24-P30-E 3V12-P0.8 10C24-N250-I10-AQ-DA 4AA24-P20-M-H 3V12N0.8 3V24-P1 3V24-N1 BMR4672010/001 BMR4652010/001 6AA24-P30-I5-M 6AA24-N30-I5-M BM2P101X-Z 35A24-P30 2.5M24-P1
PTV03010WAD PTV05020WAH PTV12010LAH PTV12020WAD R-7212D R-7212P R-78AA15-0.5SMD R-78AA5.0-1.0SMD 30A24N15-E 10A12-P4-M 10C24-N250-I5 10C24-P125 10C24-P250-I5 6A24-P20-I10-F-M-25PPM 1A24-P30-F-M-C TSR 1-24150SM
1/2AA24-N30-I10 1C24-N125 12C24-N250 V7806-1500 PTV12020LAH PTV05010WAH PTN04050CAZT PTH12020WAD
PTH12020LAS PTH05050YAH