SIL40C Series



12 Vin single output

DC-DC CONVERTERS

C Class Non-isolated

NEW Product



- Input voltage range: 10.2 Vdc to 13.8 Vdc
- Output voltage range: 0.9 Vdc to 5.0 Vdc
- Industry leading value
 - Cost optimized design
- Excellent transient response
- Output Voltage adjustability
 - Pathway for future upgrades
 - Supports silicon voltage migration
 - Resulting in reduced design-in and qualification time
- Designed in reliability: MTBF of >4 million hours per Telcordia SR-332
- Current share
- Available RoHS compliant

The SIL40C Series is a new high density open frame non-isolated converter for space-sensitive applications. Each model has a wide input range (10.2 Vdc to 13.8 Vdc) and offer a wide 0.9 Vdc to 5.0 Vdc output voltage range with a 40 A load. An external resistor adjusts the output voltage from its pre-set value of 0.9 V to any value up to 5 V. Typical efficiencies are 92% at full load conditions. The SIL40C series offers remote ON/OFF and overcurrent protection as standard. With full international safety approval including EN60950 and UL/cUL60950, the SIL40C reduces compliance costs and time to market.





All specifications are typical at nominal input, full load at 25 °C unless otherwise stated

SPECIFICATIONS

OUTPUT SPECIFICATIONS

Voltage adjustability	(See Note 5)	0.9-5.0 Vdc
Output setpoint accuracy	1.0% trim resistors	±3.0%
Line regulation	Low line to high lin	e ±0.2% max.
Load regulation	Full load to min. load	ad ±1.5% max.
Min/max load		0 A/40 A
Overshoot	At turn-on	1.0% max.
Undershoot	At turn-off	100 mV max.
Ripple and noise 5 Hz to 20 MHz	(See Note 1)	50 mV pk-pk 15 mV rms
Transient response (See Note 2)	Deviation	75 mV 50 μs recovery to within regulation band

INPUT SPECIFICATIONS

Input voltage range		10.2-13.8 Vdc
Input current	Minimum load Remote OFF	290 mA 30 mA
Input current (max.)		22 A max @ lo max and Vin = 10.2 V
Input reflected ripple	(See Note 4)	150 mA pk-pk
Remote ON/OFF Logic compatibility ON OFF		Active high >2.4 Vdc <0.8 Vdc
Start-up time (See Note 9)	Power up Remote ON/OFF	<30 ms <30 ms
Turn ON threshold		9.0 Vdc
Turn OFF threshold		7.6 Vdc

GENERAL SPECIFICATIONS

Efficiency		See table
Switching frequency	Fixed	300 kHz typ.
Approvals and standards	(See Note 7)	TÜV Product Services IEC60950, UL/cUL60950
Material flammability		UL94V-0
Weight		28.3 g (1.0 oz)
MTBF	Telcordia SR-3 method II @ 4	

ENVIRONMENTAL SPECIFICATIONS

Thermal performance (See Note 10)	Operating ambient, temperature	0 °C to +80 °C
	Non-operating	-40 °C to +125 °C

PROTECTION

Short-circuit	Foldback, non-latching
Overtemperature	Hiccup, non-latching

RECOMMENDED SYSTEM CAPACITANCE

Input capacitance	(See Note 11)	2 x 270 μ F/20 m Ω esr max.
Output capacitance		$3 \times 680 \mu F/10 m\Omega$ esr max.

International Safety Standard Approvals



UL/cUL CAN/CSA 22.2 No. E139421 UL60950 file No. E139421



TÜV Product Service (EN60950) Certificate No. B 03 08 19870 219 CB report and certificate to IEC60950

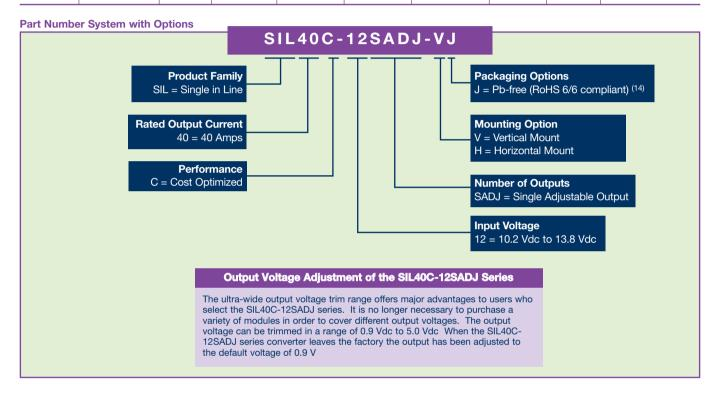
SIL40C Series



12 Vin single output

DC-DC CONVERTERS C Class Non-isolated For the most current data and application support visit www.artesyn.com/powergroup/products.htm **NEW Product**

OUTPUT OUTPUT OUTPUT REGULATION INPUT OUTPUT MODEL **POWER** OVP **CURRENT CURRENT EFFICIENCY** NUMBER (8,13,14,15) VOLTAGE (12) **VOLTAGE** LINE LOAD (MAX.) (MIN.) (MAX.) ±0.2% SIL40C-12SADJ-VJ 200 W 10.2-13.8 Vdc N/A 0.9-5.0 Vdc Λ 40 A 92% ±1.5%



Notes

- Measured as per recommended set-up. 2 x Cin = 270 μ F (20 m Ω esr max, 3 x Cout = 680 μ F (10 m Ω esr max).
- $di/dt = 10 \text{ A/}\mu\text{s}$, Vin = Nom, $Tc = 25 ^{\circ}\text{C}$, load change = 0.50 lo max. to 0.75 lo max. and 0.75 lo max. to 0.50 lo max.
- External input fusing is recommended.
- Measured with external filter. See Application Note 132 for details.
- Uses external resistor from trim pin to output ground. See Application Note 132 for details.
- Signal line assumed <3 m in length
- This product is only for inclusion by professional installers within other equipment and must not be operated as a stand alone
- The standard unit with the suffix '-V' is for vertical mounting. To order a unit with horizontal mounting, please add the suffix '-H' to the model number, e.g. SIL40C-12SADJ-HJ.
- Power-up is the time from application of dc input to Power Good enabled. Remote ON/OFF is from ON/OFF asserted high to power good enabled.
- 10 See Application Note 132 for operation above 50 °C.
- 11 See Application Note 132 for ripple current requirements.
- 12 These models have a wide trim output. The unit has an output of 0.9 Vdc to 5 Vdc. An external resistor adjusts the output voltage
- To order a unit with a pin length of 0.150", please add suffix 'P4' to
- the model number, e.g. SIL40C-12SADJ-HP4J.
 TSE RoHS 5/6 (non Pb-free) compliant versions may be available on special request, please contact your local sales representative for
- 15 NOTICE: Some models do not support all options. Please contact your local Artesyn representative or use the on-line model number search tool at http://www.artesyn.com/powergroup/products.htm to find a suitable alternative.

SIL40C Series



12 Vin single output

DC-DC CONVERTERS C Class Non-isolated 3

For the most current data and application support visit www.artesyn.com/powergroup/products.htm

NEW Product

DIN 6	CONNECTIONS
PIN NUMBER	FUNCTION
1	Trim
2	No Pin
3	Ground
4	Power good
5	Not connected
6	Current share
7	Ground
8	Ground
9	Remote ON/OFF
10	Remote sense -
11	Remote sense +
12	Vin
13	Vin
14	Vin
15	Vout
16	Vout
17	Ground
18	Vout
19	Ground
20	Vout
21	Ground
22	Vout
23	Ground
24	Vout

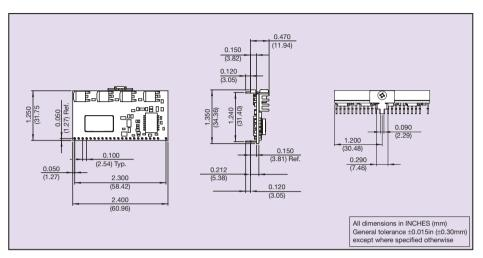


Figure 1: Mechanical Drawing - Horizontal Mount Version

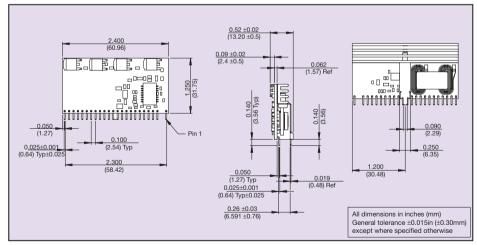


Figure 2: Mechanical Drawing - Vertical Mount Version

Datasheet © Artesyn Technologies® 2005

The information and specifications contained in this datasheet are believed to be correct at time of publication. However, Artesyn Technologies accepts no responsibility for consequences arising from printing errors or inaccuracies. Specifications are subject to change without notice. No rights under any patent accompany the sale of any such product(s) or information contained herein.

Please consult our website for the following items: V Application Note V Longform Datasheet

www.artesyn.com

X-ON Electronics

Largest Supplier of Electrical and Electronic Components

Click to view similar products for Isolated DC/DC Converters category:

Click to view products by Artesyn Embedded Technologies manufacturer:

Other Similar products are found below:

ESM6D044440C05AAQ FMD15.24G PSL486-7LR PSR152.5-7IR Q48T30020-NBB0 AVO240-48S12B-6L AVO250-48S28B-6L NAN0505 HW-L16D JAHW100Y1 217-1617-001 22827 SPB05C-12 SQ24S15033-PS0S 18952 19-130041 CE-1003 CE-1004 GQ2541-7R
PSE1000DCDC-12V RDS180245 MAU228 419-2065-201 449-2075-101 V300C24C150BG 419-2062-200 419-2063-401 419-2067-101
419-2067-501 419-2068-001 DFC15U48D15 449-2067-000 XGS-0512 XGS-1212 XGS-1212 XGS-2412 XGS-2415 XKS-1215 033456
NCT1000N040R050B SPB05B-15 SPB05C-15 VI-26B-CU V24C12C100BG L-DA20 HP3040-9RG HP1001-9RTG DCG40-5G XKS2415 XKS-2412