

Atmel CryptoAuthentication Starter Kit

Atmel AT88CK101BK8 Hardware User Guide

Features

- 8-lead SOIC socket
- Supports the Atmel ATSHA204 CryptoAuthentication IC
- Supports communication protocols
 - I²C
 - SWI (Single wire interface)
- Power LED
- · Test points header


Contents

• Atmel AT88CK101BK8 daughterboard

1. Introduction

Atmel $^{\otimes}$ AT88CK101BK8 is a daughterboard that interfaces with a mcu board via a 10-pin header. The daughterboard has a single 8-pin SOIC socket which can support the Atmel ATSHA204. This kit uses a modular approach, enabling the daughterboard to connect directly to an STK series AVR development platform to easily add security to applications. An optional adapter kit is also available when the 10-pin header on the daughterboard requires a different pinout. The AT88CK101BK8 also provides a test point header for the $\rm I^2C$, SWI, and SPI signals. The AT88CK101BK8 is sold with the Atmel AT88Microbase module to form the Atmel AT88CK101STK8 starter kit. The AT88Microbase AVR base board comes with a USB interface that lets designers learn and experiment on their PCs.

Figure 1-1. Atmel AT88CK101BK8 Crypto daughterboard






1.1. Atmel AT88CK101STK8 starter kit

The AT88CK101BK8 is sold with the Atmel AT88Microbase module to form the Atmel **AT88CK101STK8** starter kit. For additional information on the AT88Microbase, See Atmel doc8723A, Atmel AT88Microbase Hardware User Guide.

Figure 1-2. Atmel AT88CK101STK8 starter kit



Figure 1-3. The Atmel AT88CK101BK8 daughterboard with the Atmel AT88Microbase





2. Board configuration

2.1. 10-pin interface header

Table 2-1. 10-pin interface header

P10	P9	Р8	P7	P6	P5	P4	Р3	P2	P1
VCC	GND	NC	NC	NC	NC	MISO	MOSI	SDA/SCLK	SCL /CS

Note: I²C Pins: SCL, SDA

SPI Pins: /CS, SCLK, MOSI, MISO

2.2. 6-pin test header

Table 2-2. 6-pin test header

/cs	SCL	SI/SDA	S0	VCC	GND	
SPI chip select	SPI-CLK	MOSI/SDA	MISO	VCC	GND	

Note: I²C Pins: SCL, SDA

SPI Pins: /CS, SCLK, MOSI, MISO

2.3. Supports 8-lead SOIC and SPI interfaces with the following pinout

Figure 2-1. Pinout configurations





2.4. Configurations

Table 2-3 describes the how to configure the AT88CK101BK8 with respect to the AT88Microbase and the STK/EVK development platforms.

Table 2-3. Atmel AT88CK101STK8 starter kit configuration guide

Atmel AT88CK101STK8 starter kit configuration guide								
Communication interface	Atmel AT88Microbase (K1 switch)	Atmel AT88CK101BK8 (K1 switch)	Atmel AT88CK101BK8 jumper (H5)					
TWI	TWI	uBase	Open					
SPI	SPI	uBase	Mounted					
SWI (UART)	_	SPI	Mounted					
SWI (GPIO)	SPI	uBase	Open					
Atmel AT88CK101BK8+ STK/EVK platforms configuration guide								
Communication interface	-	Atmel AT88CK101BK8 (K1 switch)	Atmel AT88CK101BK8 jumper (H5)					
TWI	_	TWI	Open					
SPI	_	SPI	Open					
SWI (UART)	_	SPI	Mounted					
SWI (GPIO)	_	TWI Signal on Px1 (x-denotes the port)	Open					

Note: X = Don't care

Figure 2-2. Atmel AT88CK101BK8 adapter board mounted to STK600





2.5. AT88CK301ADP adapter kit

An optional adapter kit is also available when the 10-pin header on the daughterboard requires a different pinout.

Figure 2-3. Atmel AT88CK301ADP adapter kit



Figure 2-4. Atmel AT88CK101BK8 and Atmel AT88CK301ADP with the Atmel AT91SAM7S-EK board




Table 2-4. 10 pin squid cable

	10 pin squid cable									
P10	P9	P8	P7	P6	P5	P4	Р3	P2	P1	
black	white	gray	purple	blue	green	yellow	orange	red	brown	



6

3. References and further information

Schematics, Gerber files, bill of materials (BOM), development and demonstration software is conveniently downloadable from the Atmel website at www.atmel.com/cryptokits.

4. EVALUATION BOARD/KIT IMPORTANT NOTICE

This evaluation board/kit is intended for **ENGINEERING, DEVELOPMENT, DEMONSTRATION** or **EVALUATION PURPOSE ONLY**. It is not a finished product and may not (yet) comply with some or any technical or legal requirements that are applicable to finished products, including, without limitations, directives regarding electromagnetic compatibility, recycling (WEEE), FCC, CE or UL (except as may be otherwise noted on the board/kit). Atmel[®] supplied this board/kit "AS IS," without any warranties, with all faults, at the buyer's and further users' sole risk. The user assumes all responsibly and liability for proper and safe handling of goods. Further, the user indemnifies Atmel from claims arising from the handling or use of goods. Due to open construction of the product, it is the user's responsibility to take any and all appropriate precautions with regard to electrostatic discharge and any other technical or legal concerns.

EXCEPT TO THE EXTENT OF INDEMNITY SET FORTH ABOVE, NEITHER USER NOR ATMEL SHALL BE LIABLE TO EACH OTHER FOR ANY INDIRECT, SPECIAL, INCIDENTAL, OR CONSEQUENTIAL DAMAGES.

No license is granted under any patent right or other intellectual property right of Atmel covering or relating to any machine, process, or combination in which such Atmel product or services might be or are used.

Mailing Address: Atmel Corporation

2325 Orchard Parkway San Jose, CA 95131



Atmel Corporation

2325 Orchard Parkway San Jose, CA 95131 USA

Tel: (+1)(408) 441-0311 **Fax:** (+1)(408) 487-2600

www.atmel.com

Atmel Asia Limited

Unit 01-5 & 16, 19F BEA Tower, Millennium City 5 418 Kwun Tong Road Kwun Tong, Kowloon HONG KONG

Tel: (+852) 2245-6100 **Fax:** (+852) 2722-1369

Atmel Munich GmbH

Business Campus Parkring 4 D-85748 Garching b. Munich GERMANY

Tel: (+49) 89-31970-0 **Fax:** (+49) 89-3194621

Atmel Japan

9F, Tonetsu Shinkawa Bldg. 1-24-8 Shinkawa Chuo-ku, Tokyo 104-0033 JAPAN

Tel: (+81)(3) 3523-3551 **Fax:** (+81)(3) 3523-7581

© 2011 Atmel Corporation. All rights reserved. / Rev.: 8741A-CRYPTO-3/11

Atmel[®], logo and combinations thereof, CryptoAuthentication™ and others are registered trademarks or trademarks of Atmel Corporation or its subsidiaries. Other terms and product names may be trademarks of others.

Disclaimer: The information in this document is provided in connection with Atmel products. No license, express or implied, by estoppel or otherwise, to any intellectual property right is granted by this document or in connection with the sale of Atmel products. EXCEPT AS SET FORTH IN THE ATMEL TERMS AND CONDITIONS OF SALES LOCATED ON THE ATMEL WEBSITE, ATMEL ASSUMES NO LIABILITY WHATSOEVER AND DISCLAIMS ANY EXPRESS, IMPLIED OR STATUTORY WARRANTY RELATING TO ITS PRODUCTS INCLUDING, BUT NOT LIMITED TO, THE IMPLIED WARRANTY OF MERCHANTABILITY, FITNESS FOR A PARTICULAR PURPOSE, OR NON-INFRINGEMENT. IN NO EVENT SHALL ATMEL BE LIABLE FOR ANY DIRECT, INDIRECT, CONSEQUENTIAL, PUNITIVE, SPECIAL OR INCLIDENTA, WITHOUT LIMITATION, DAMAGES FOR LOSS AND PROFITS, BUSINESS INTERRUPTION, OR LOSS OF INFORMATION) ARISING OUT OF THE USE OR INABILITY TO USE THIS DOCUMENT, EVEN IF ATMEL HAS BEEN ADVISED OF THE POSSIBILITY OF SUCH DAMAGES. Atmel makes no representations or warranties with respect to the accuracy or completeness of the contents of this document and reserves the right to make changes to specifications and products descriptions at any time without notice. Atmel does not make any commitment to update the information contained herein. Unless specifically provided otherwise, Atmel products are not suitable for, and shall not be used in, automotive applications. Atmel products are not intended, authorized, or warranted for use as components in applications intended to support or sustain life.

X-ON Electronics

Largest Supplier of Electrical and Electronic Components

Click to view similar products for Security / Authentication Development Tools category:

Click to view products by Atmel manufacturer:

Other Similar products are found below:

5962-9326704M2A MAX16984EVKIT# MAXREFDES132# DS28E25EVKIT# DS28E15EVKIT# DS28E22EVKIT# DS28E15EVKIT#

OM67201ULUL MAX5868EXE+ MAX20010EVKIT# STM32HSM-V2BE STM32HSM-V2ML STM32HSM-V2AE MAX98091EVKIT#

MAX15068EVKIT# SLB9665TT20FW500XUMA2 ATECC108XPLAINED MAXREFDES34# DS28C36EVKIT# DS28E38EVKIT#

ATAFERO-MOD2-XPRO MIKROE-2761 MAXREFDES155# MIKROE-2760 MAXQ1061-KIT# MIKROE-2522 MIKROE-2733 cs
pastilda-01 DS28E36EVKIT# IPL-003WR 4314 4351 AT88CK460WHITE cs-ifnoise-01 CS-SOMU-02 BLOCKCHAIN10CARDSTOBO1

BLOCKCHAINSTARTKITTOBO1 IRID9670TPM12LINUXTOBO1 IRID9670TPM20LINUXTOBO1 IRIDIUM9645TPM12CTOBO1

IRIDIUMSLM9670TPM20TOBO1 OPTIGATRUSTEEVALKITTOBO1 OPTIGATRUSTMEVALKITTOBO1

S2GOOPTIGAMCLOUDTOBO1 S2GOSECURITYOPTIGAETOBO1 S2GOSECURITYOPTIGAXTOBO1 TPM65XENONBOARDTOBO1

MAX66240EVKIT# MAX66242EVKIT# DS28C16EVKIT#