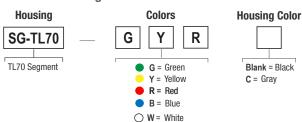
# TL70 Multicolor Tower Light Module



# Datasheet

## Models





## Example Models:

SG-TL70-GYR (3 color: green, yellow, red) SG-TL70-GR (2 colors: green, red) SG-TL70-GY (2 colors: green, yellow)

For more information regarding TL70 Modular Tower Light Final Assemblies, refer to the following documents:

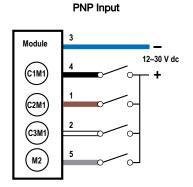
- TL70 Modular Tower Light Final Assembly Datasheet (p/n 182214)
- TL70 Wireless Modular Tower Light Datasheet (p/n 185469)
- TL70 Modular Tower Light Final Assembly For AC Datasheet (p/n 191349)

# Configuring the Module

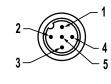
	Assembly Options		DIP Switches	
			1	2
nn nn	Light Module Flash Rate	3 Hz	ON	OFF
O N		1.5 Hz	ON	ON
1 2		Solid On*	OFF	OFF

<sup>\*</sup> Factory default setting

# Wiring Diagrams



# M12 Male Pinouts



### Key

1 = brown

2 = white

3 = blue

4 = black

5 = gray

C1M1 = Color 1 Module 1

C2M1 = Color 2 Module 1

C3M1 = Color 3 Module 1

M2 = Module 2

# Specifications

### Supply Voltage and Current

12 V dc to 30 V dc

Indicators - Maximum current per LED color:

Blue, Green, White: 420 mA at 12 V dc; 150 mA at 30 V dc

Red, Yellow: 285 mA at 12 V dc; 120 mA at 30 V dc

### Supply Protection Circuitry

Protected against transient voltages

#### Indicator Response Time

Off Response: 150 µs (maximum) at 12 V dc to 30 V dc

On Response: 180 ms (maximum) at 12 V dc; 50 ms (maximum) at 30 V dc

#### Indicator Characteristics

Color	Dominant Wavelength (nm) or Color Temperature (CCT)	Lumen Output (Typical at 25° C)
Green	525 nm	92
Red	625 nm	40
Yellow	590 nm	22
Blue	470 nm	32
White	5000 K	125

#### Construction

Bases, segments, covers: polycarbonate

#### Indicators

2 or 3 colors depending on model: Green, Red, Yellow, Blue, and White Flash rates: 1.5 Hz  $\pm10\%$  and 3 Hz  $\pm10\%$  LEDs are independently selected

### **Operating Conditions**

 $-40~{}^{\circ}\textrm{C}$  to +50 °C (–40 °F to +122 °F) 95% at +50 °C maximum relative humidity (non-condensing)

### **Environmental Rating**

IEC IP65

#### Vibration and Mechanical Shock

Vibration 10 Hz to 55 Hz 0.5 mm p-p amplitude per IEC 60068-2-6 Shock 15G 11 ms duration, half sine wave per IEC 60068-2-27

#### Required Overcurrent Protection



**WARNING:** Electrical connections must be made by qualified personnel in accordance with local and national electrical codes and regulations.

Overcurrent protection is required to be provided by end product application per the supplied table.

Overcurrent protection may be provided with external fusing or via Current Limiting, Class 2 Power Supply.

Supply wiring leads < 24 AWG shall not be spliced.

For additional product support, go to www.bannerengineering.com.

Supply Wiring (AWG)	Required Overcurrent Protection (Amps)	
20	5.0	
22	3.0	
24	2.0	
26	1.0	
28	0.8	
30	0.5	

#### Certifications





# Banner Engineering Corp. Limited Warranty

Banner Engineering Corp. warrants its products to be free from defects in material and workmanship for one year following the date of shipment. Banner Engineering Corp. will repair or replace, free of charge, any product of its manufacture which, at the time it is returned to the factory, is found to have been defective during the warranty period. This warranty does not cover damage or liability for misuse, abuse, or the improper application or installation of the Banner product.

THIS LIMITED WARRANTY IS EXCLUSIVE AND IN LIEU OF ALL OTHER WARRANTIES WHETHER EXPRESS OR IMPLIED (INCLUDING, WITHOUT LIMITATION, ANY WARRANTY OF MERCHANTABILITY OR FITNESS FOR A PARTICULAR PURPOSE), AND WHETHER ARISING UNDER COURSE OF PERFORMANCE, COURSE OF DEALING OR TRADE USAGE.

This Warranty is exclusive and limited to repair or, at the discretion of Banner Engineering Corp., replacement. IN NO EVENT SHALL BANNER ENGINEERING CORP. BE LIABLE TO BUYER OR ANY OTHER PERSON OR ENTITY FOR ANY EXTRA COSTS, EXPENSES, LOSSES, LOSS OF PROFITS, OR ANY INCIDENTAL, CONSEQUENTIAL OR SPECIAL DAMAGES RESULTING FROM ANY PRODUCT DEFECT OR FROM THE USE OR INABILITY TO USE THE PRODUCT, WHETHER ARISING IN CONTRACT OR WARRANTY, STATUTE, TORT, STRICT LIABILITY, NEGLIGENCE, OR OTHERWISE.

Banner Engineering Corp. reserves the right to change, modify or improve the design of the product without assuming any obligations or liabilities relating to any product previously manufactured by Banner Engineering Corp. Any misuse, abuse, or improper application or installation of this product or use of the product for personal protection applications when the product is identified as not intended for such purposes will void the product warranty. Any modifications to this product without prior express approval by Banner Engineering Corp will void the product warranties. All specifications published in this document are subject to change; Banner reserves the right to modify product specifications or update documentation at any time. Specifications and product information in English supersed that which is provided in any other language. For the most recent version of any documentation, refer to:



# **X-ON Electronics**

Largest Supplier of Electrical and Electronic Components

Click to view similar products for Tower Lights category:

Click to view products by Banner manufacturer:

Other Similar products are found below:

5125 TL50BGYRQ TL50GYRAQ LD6A-3DQB-RYG LD6A-3DZQB-RYG 790520900 LD6A-3WQB-RYG LD6A-0PZQB 2994

TL50HRQP 4000-76501-5310000 TL50GRAQ TL50GYRQ TL50GYR LD6A-3WZQB-RYG TL70GYRQ C30-Q01 HD90-Q01 HD90-Q31 B-TL70B-Q5 B-TL70B-Q8 LCA130T3-TL50GYR300Q LCA130T3-TL50GYR600Q LCA130T3-TL50GYRAJ300Q LCA130T3-TL50GYRAJ900Q LCA130T4-TL50BGYRAJ900Q LCA130T4-TL50BGYRAJ900Q LCA130T4-TL50BGYRAJ900Q LCA130T4-TL50BGYRAJ900Q LCA130T4-TL50BGYRAJ900Q LCA130T4-TL50BGYRAJ900Q LCA130T4-TL50BGYRAJ900Q LCA130T4-TL50BGYRAJ900Q LCA130T4-TL50GYRAJ900Q LCA130T4-TL50GYRAJ900Q LCA130T4-TL50GYRAJ900Q LCA130T4-TL50GYRAJ900Q LCA130T5-TL50BGYRAJ900Q LCA130T5-TL50BGYRAJ900Q LCA130T5-TL50BGYRAJ900Q LCA130T5-TL50BGYRAJ900Q LCA130T5-TL50BGYRAJ900Q SG-TL70-A SG-TL70B-A SG-TL70B-B SG-TL70B-G SG-TL70B-R SG-TL70B-W SG-TL70B-Y SG-TL70-W SG-TL70-O SG-TL70-O SG-TL70-Y