

# 716TX

The N-TRON ® 716TX Industrial Ethernet switch combines outstanding performance and ease of use. It is ideally suited for connecting Ethernet enabled industrial and/or security equipment and is a fully managed switch.

#### PRODUCT FEATURES

- Sixteen 10/100BaseTX RJ-45 Ports
- -40°C to 70°C Operating temperature
- ESD and Surge Protection Diodes on all Ports
- Auto Sensing 10/100BaseTX, Duplex, and MDIX
- Store-and-forward Technology
- Rugged DIN-Rail Enclosure
- Redundant Power Inputs (10-30VDC)
- Configurable Alarm Contact & Bi-Color Fault Status LED

#### **Fully Managed Features:**

- SNMP v1, v2, v3 and Web Browser Management
- Detailed Ring Map and Fault Location Charting
- N-Ring<sup>™</sup> Technology with ~30ms Healing
- N-View<sup>™</sup> OPC Monitoring
- N-Link<sup>™</sup> Redundant N-Ring Coupling
- Plug-and-play IGMP Support
- 802.1Q tag VLAN and Port VLAN
- 802.1p QoS and Port QoS
- EtherNet/IPTM CIP Messaging
- LLDP (Link Layer Discovery Protocol)
- Port Trunking
- · Port Mirroring
- 802.1d, 802.1w, 802.1D RSTP
- DHCP Server, Option 82 relay, Option 61

#### **Management Features**

The 716TX offers several management functions that can be easily configured using a web browser.

**IGMP Snooping** - Internet Group Management Protocol is a feature that allows the *716TX* switch to forward and filter multicast traffic intelligently.

**VLAN** - Virtual Local Area Network allows you to segment the switch in order to create two or more separate local area network domains.

**QoS** - Quality of Service provides prioritization of network traffic in order to provide better network service. The primary goal of QoS is to improve the latency of prioritized Ethernet packets required for ring management, real-time, and other interactive applications.

**Port Trunking** - Trunking (link aggregation) enables multiple physical ports to be linked together and function as one uplink to another *N-TRON* trunking capable switch configured in the same manner, thereby increasing the bandwidth between switches. This configuration can provide increased bandwidth and redundancy to applications requiring high levels of fault tolerant operation.

**Port Mirroring -** This function allows the traffic on one port to be duplicated and sent to a designated mirror port. Port mirroring can be used to monitor Ethernet traffic on the designated source port using the assigned mirror port.

**DHCP**-DHCP Server / Client automates the assignment of IP addresses. DHCP Option 82 assures that if a device on a specific port is replaced, the replacement receives the same IP address as the original device.



#### **Rapid Spanning Tree Protocol**

RSTP allows the switch to be configured in a ring or mesh topology, and provides support for redundant path communications with high speed (rapid) healing.

#### **Remote Monitoring Options**

For ease of configuration and monitoring, the 716TX offers web browser management and N-View OLE for process control (OPC) server software. The N-TRON N-View software can be combined with popular HMI software packages to add network traffic monitoring, trending, and alarming to any application using N-TRON switches. In addition, SNMP is available for switch link and status monitoring. The alarm contact and status LED can be configured to respond to power failure on power input 1 or input 2, N-Ring broken, partial break high, partial break low, or if multiple ring managers are detected.

#### N-Ring Technology

*N-TRON's 716TX* ring manager using *N-TRON's N-Ring* technology offers expanded ring size capacity, detailed fault diagnostics, and a standard healing time of ~30ms. The *716TX* ring manager periodically checks the health of the ring via packets. If the ring manager stops receiving these health check packets, it converts the ring to a linear topology within ~30ms. When all switches in the ring are *N-TRON* fully managed switches, a detailed ring map and fault location chart will also be provided on the ring manager's web browser and OPC server to identify the health status of the ring. *N-Link* <sup>TM</sup> allows the linking of two *N-Rings*. Up to 250 fully managed *N-TRON* switches can participate in *N-Ring* topologies.

#### **Industrial Packaging and Specifications**

The 716TX is designed to operate in industrial environments. It is housed in a rugged steel DIN-Rail enclosure. It has extended industrial specifications and features to meet or exceed the operating parameters of connected equipment. These include extended temperature ratings, extended shock and vibration specs, redundant power inputs, and high MTBF (greater than 2M hours).

#### Ease of Use

The 10/100BaseTX ports are auto sensing and auto configuring. Each copper port is automatically negotiated for maximum speed and performance by default, but can also be hard coded through the user interface. A high speed processor allows wire speed capability on all





## QUALITY MANAGEMENT SYSTEM CERTIFIED BY DNV

=== ISO 9001:2000 ===

### 716TX Industrial Ethernet Switch Ordering Information

716TX Sixteen 10/100BaseTX Ports

700-PM Panel Mount kit

URMK Universal Rack Mount Kit

NTPS-24-1.3 N-TRON Power Supply - (1.3 Amp @ 24VDC)

#### 716TX Specifications

**Switch Properties** 

Number of MAC Addresses: 8000

Aging Time: Programmable

Latency Typical: 2.6 µs

Switching Method: Store-and-Forward

**Case Dimensions** 

 Height:
 2.3" (5.8 cm)

 Width:
 8.3" (21.0 cm)

 Depth:
 4.8" (12.1 cm)

 Weight (max):
 3.3 lbs (1.5 kg)

DIN-Rail Mount: 35mm

**Electrical** 

Redundant Input Voltage: 10-30 VDC (Regulated)
Input Current (max): 620mA max. @ 24VDC
N-TRON Power Supply: NTPS-24-1.3 (1.3A@24V)

**Environmental** 

Operating Temperature: -40°C to 70°C Storage Temperature: -40°C to 85°C Operating Humidity: 5% to 95%

(Non Condensing)

Operating Altitude: 0 to 10,000 ft.

Shock and Vibration (bulkhead mounted)

Shock: 200g @ 10ms

Vibration/Seismic: 50g, 5-200Hz, Triaxial

Reliability

MTBF: >2 Million Hours

**Network Media** 

10BaseT: >Cat3 Cable 100BaseTX: >Cat5 Cable

**Connectors** 

10/100BaseTX: Sixteen (16) RJ-45 Copper Ports

**Recommended Wiring Clearance** 

Front: 4" (10.16 cm) Side: 1" (2.54 cm)

**Regulatory Approvals** 

FCC Title 47, Part 15, Subpart B - Class A; ICES-003 - Class A UL Listed (US and Canada) 1604; ANSI/ISA-12.12.01-2007

Class I, Div 2, Groups A, B, C, D, and T4A

CE: EN61000-6-2:2001: EN61000-4-2, 3, 4, 5, 6

EN55011:1998+A1:1999+A2:2002-Class A

EN50155 for Railway applications

GOST-R Certified, RoHS Compliant

Designed to comply with:

IEEE 1613 for Electric Utility Substations
NEMA TS1/ TS2 for Traffic control

#### Contact Information

Secure online ordering 24/7/365 from



International Headquarters: 707 Dayton Road - PO Box 1040 - Ottawa, IL 61350 USA 815-433-5100 Fax 815-433-5104 www.bb-elec.com orders@bb-elec.com support@bb-elec.com European Headquarters: Westlink Commercial Park - Oranmore Co. Galway - Ireland +353 91 792444 Fax +353 91 792445 www.bb-europe.com orders@bb-europe.com support@bb-europe.com

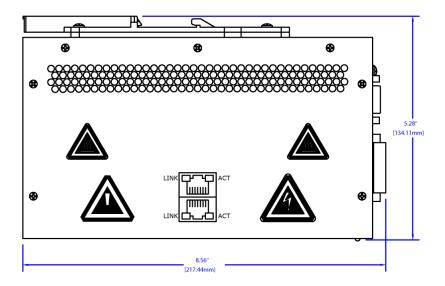
Email: N-TRON\_info@n-tron.com

REV 090805

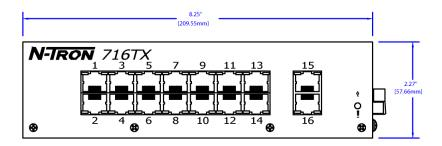


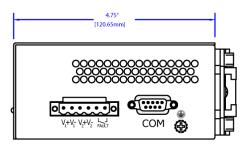
# QUALITY MANAGEMENT SYSTEM CERTIFIED BY DNV

=== ISO 9001:2000 ==



716TX







### **X-ON Electronics**

Largest Supplier of Electrical and Electronic Components

Click to view similar products for Ethernet Modules category:

Click to view products by B+B SmartWorx manufacturer:

Other Similar products are found below:

TDKEZW3 V23993-USB1029A 100-POE4 I210T1BLK X520QDA1 BCM84794A1KFSBG X520DA2OCP 808-38157 7506GX2 TC

EXTENDER 2001 ETH-2S 105FX-SC-MDR 110FX2-SC 7000-P3201-P050150 750-1515 750-494 750-495 750-497 750-501 750-612

750-613 750-627 750-643 750-940 753-440 753-540 753-650/003-000 852-1322 852-1328 852-1812 852-1813 852-1816 LANTICK PE
0-16 LANTICK PE-16-0 RBMTXLITE-L4X2.X.X.X.X. USR-TCP232-T2 2017008 EKI-7708E-4F-AE EKI-7708E-4FP-AE EKI-7708G
4FP-AE 2352903-2 753-620 EGU-0702-SFP-T EKI-2706G-1GFPI-BE SW-125 SW-525 SW-725 7000-74712-4780030 7000-74712
4780060 7000-74712-4780100 7000-74712-4780150