


AT-7000-EUR **Advanced Wire Tracer** Wire Tracing Reinvented

Get accurate results in minutes with new features and technologies that simplify wire tracing and breaker identification. The Receiver's patented Smart Sensor,™ with its innovative new antenna design and advanced signal processor, clearly displays the location and orientation of energized wires in walls, floors and ceilings on the large color TFT LCD screen. The powerful Transmitter utilizes two optimal frequencies for both energized and de-energized wire and breaker tracing, delivering consistently accurate results for novice users and experts alike. The new Scan and Locate feature clearly identifies the one correct breaker or fuse, eliminating the confusion from multiple false positive readings common in older technology tracing tools.



AT-7000-RE Receiver



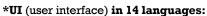
AT-7000-EUR Features

- · Traces wires in walls, ceilings, floors and corners
- Locates breakers and fuses
- Pinpoints shorts and opens
- · High resolution 8.89 cm (3.5 in) TFT LCD color display
- Three power modes
 - "High" power mode for normal circuits
 - "Low" power mode for precision tracing in difficult areas
 - "Clamp" power mode provides a boosted signal using signal clamp
- Two automatically selected frequency modes for optimal tracing on energized and de-energized circuits
- Signal booster rechargeable battery pack (BR-7000-T) increases transmitter signal strength
- Clamp-on attachment (SC-7000-EUR) for inducing signal into wires without access to bare conductors
- · Embedded help screens make set-up easy and error free













































Tip Sensor

The shape of the tip sensor allows tracing in hard to reach areas, corners & tight spaces, as well as precise circuit breaker and fuse identification. By utilizing two different types of antennas (inductive coil and capacitive), the tip sensor enables optimal tracing results of both energized and deenergized circuits, which are automatically selected by operating mode.



Smart Sensor™

Quickly and easily determine the precise direction and location of energized wires in walls, floors and ceilings with the patented Smart Sensor™. Combined with a fast signal processor that measures small changes in the detected signal multiple times per second, this new technology provides unmatched precision and ease of use for tracing energized wires.

Signal Clamp

When there's no access to bare conductors, use the SC-7000-EUR signal clamp to induce a signal into either energized or de-energized circuits for wire tracing and load locating. The AT-7000-TE transmitter's "clamp" mode provides a boosted 6 kHz signal through the clamp to further improve accuracy and performance.

AT-7000-TE Transmitter

Featuring three power modes "high", "low", and "clamp" and two output frequencies (6kHz and 33 kHz), the AT-7000-TE incorporates the best technologies available for optimal wire tracing and breaker identification on both energized and de-energized circuits. The AT-7000-TE automatically sets the frequency based on detected voltage, and prompts the user to set the power level based on their application. The color TFT LCD screen displays the detected voltage, frequency output and power mode.

The AT-7000-EUR Advanced Wire Tracer is available in two feature-packed kits

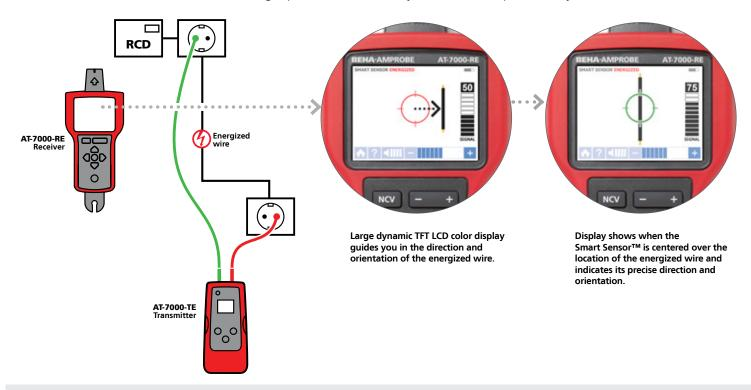
Features	AT-7020-EUR Kit	AT-7030-EUR Kit
Traces Energized and De-Energized Wires	•	•
Locates Energized and De-Energized Breakers	•	•
Pinpoints Shorts and Opens	•	•
Three Power Modes "High" power mode for normal circuits "Low" power mode for precision tracing in difficult areas "Clamp" power mode provides a boosted induction signal via the signal clamp Two Frequency Modes for Optimal Tracing 6 kHz for energized circuits 33 kHz for de-energized circuits	•	•
 Signal Booster Rechargeable Battery Pack (BR-7000-T) Longer life LI-ION battery Recharges when AT-7000-TE transmitter plugged into energized circuit Improved signal for open and energized tracing Boosted signal when in "Clamp" mode 	(optional)	•
Signal Clamp (SC-7000-EUR) Clamp-on attachment for inducing signal into wires without access to bare conductors	(optional)	•



Quick and Easy Wire Tracing with the Smart Sensor™

Tracing Wires in Walls, Ceilings and Floors

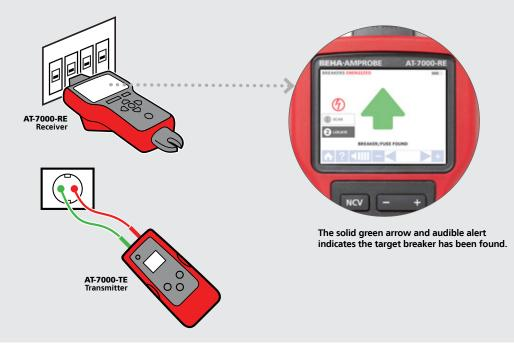
Tracing wires can be a challenge. The Beha-Amprobe AT-7000-EUR makes tracing energized wires easier and more accurate than ever before. The Smart Sensor's™ patented sensor array and advanced signal processor provides instant feedback of wire location and direction on the large TFT LCD color display. Easily determine the direction and orientation of wires in walls, floors and ceilings up to 5 cm /2 in accuracy even on circuits protected by RCDs..



Clear and Accurate Breaker Identification

Identifying breakers and fuses

Combined with our powerful transmitter utilizing optimal frequencies for energized and de-energized tracing, the new Scan and Locate feature identifies the one correct breaker or fuse with the highest recorded signal. This eliminates the confusion from multiple false positive readings common in older technology tracing tools.







Trace energized or de-energized wires by removing the junction box cover.

Trace Wires Inside Conduit

Trace energized and de-energized wires enclosed in metal conduit by removing the junction box cover and using the AT-7000-RE Receiver's Tip Sensor to identify the specific wire carrying the transmitted signal generated by the AT-7000-TE Transmitter. Wires in non-metal conduit can be traced directly without opening the junction box and using the AT-7000-RE Receiver's Smart Sensor™.

Induce signal with the signal clamp when there is no bare conductor

Trace energized wires without access to exposed conductors

The SC-7000-EUR signal clamp accessory can be used with the AT-7000-TE Transmitter to induce a signal into energized and de-energized wires when there is no access to bare conductors. Simply clamp around the desired wire to induce the signal, then begin tracing.



Use the Tip Sensor to trace wires in hard to reach areas

Use the Tip Sensor to trace wires in hard to reach areas


When used with the AT-7000-TE Transmitter, the Tip Sensor pinpoints the location of energized and de-energized wires in tight, hard to reach spaces. It easily and accurately traces the targeted energized and de-energized wires in junction boxes, corners, walls, floors and ceilings to a depth of up to 6.1 meters (20 feet).



Non-contact voltage (NCV) detection.

Non-contact voltage (NCV) detection

The NCV feature extends functionality of the AT-7000-RE Receiver by detecting energized wires from 90 to 600 V and 40 to 400 Hz without the use of the AT-7000-TE Transmitter. Its adjustable sensitivity fits a range of applications, from detecting presence of voltage (higher sensitivity) to precisely pinpointing a hot wire in a bundle (lower sensitivity).



Insulation Stick attachment

A standard insulation stick can be attached to the AT-7000-RE Receiver to easily trace wires in high ceilings, walls, and along floors. The stick can be purchased from electrical distributors.*



Trace wires in hard to reach places with insulation stick.



AT-7000-EUR Advanced Wire Tracer

		1-1000-EUR AQVa	
Specifications	AT-7000-RE Receiver	AT-7000-TE Transmitter	SC-7000-EUR Signal Clamp
TFT LCD Color Display size	8.89 cm (3.5 in)	4.5 cm (1.77 in)	-
TFT LCD Color Display Dimensions	7.01 x 5.26 cm (2.76 x 2.07 in)	2.79 x 3.51 cm (1.1 x 1.38 in)	-
TFT LCD Color Display Resolution	320px x 240px	128px x 160px	-
TFT LCD Color Display type	TFT LCD	RGB x TFT	-
TFT LCD Color Display	•	•	-
Backlight	•	•	-
mDDR	64 MB	64 MB	-
FLASH memory	128 MB	128 MB	-
Audio	95 dB	-	-
Operating Temperature range	-17.77 °C to 49°C (0 to 120°F)	-17.77°C to 49°C (0 to 120°F)	-17.77°C to 49°C (0 to 120°F)
Storage Temperature	-40 to 65.5°C (-40 to 150°F)	-40 to 65.5°C (-40 to 150°F)	-40 to 65.5°C (-40 to 150°F)
Operating Humidity	95% R.H max	95% R.H max	95% R.H max
Operating altitude	2000 m	2000 m	2000 m
Measurement Category	CAT IV 600 V	CAT IV 300 V	CAT IV 600 V
Transient protection	-	6.00 kV (1.2/50 uS surge)	-
Pollution degree	2	2	2
Drop test	1 m (3.28 ft)	1 m (3.28 ft)	1 m (3.28 ft)
Power Supply	4xAA Alkaline battery	90-270 V AC/DC, 40-400 Hz AT-7030 : BR-7000-T: LI-ION, 7.2 V, 2.2 Ah AT-7020 : 6x AA Alkaline Battery	-
Power consumption	4xAA battery: 2W	AT-7030: BR-7000-T battery: 2W AT-7020: 6xAA battery: 2W AC line voltage (Charging state): 10W AC line voltage: 3W	-
Charging voltage (BR-7000-T)	-	90-270 V	-
Charging duration (BR-7000-T)	-	16 h	-
Power up time	30 s	20 s	-
Non-Rechargeable Battery lifetime	9 h	9 h	-
Rechargeable Battery lifetime (BR-7000-T)	10 h	10 h	-
Leakage current (non-rechargeable)	1.1 to 2.6 uA	6 to 14 uA	-
Leakage current (rechargeable)	1.2 to 2.6 uA	1.2 to 4 uA	_
IP Rating	IP52	IP40	IP52
Sampling rate	6.25 kHz Signal : 62.5 kSPS 32.768 kHz : 256 kSPS NCV : 62.5 kSPS	6.25 kHz Signal : 62.5 kSPS 32.768 kHz : 256 kSPS NCV : 62.5 kSPS	-
Signal Response	Audible beep, bargraph display, numeric display	Numeric display	-
Response time	Smart mode: 750 ms Tip Sensor Energized: 300 ms Tip Sensor De-Energized: 750 ms NCV: 500 ms, Battery monitoring: 5 s	Voltage measurement: 1.5 s Battery monitoring: 5 s	Instantaneous
Voltage Measurement	-	9-300 V, DC to 400 Hz Accurac y: 9-109V AC/DC (+ - 10%) 110-300V AC/DC (+ - 5%) Over-range indication: "OL" (>330V)	-
Non-Contact Voltage (NCV)	90-600 V AC (+ - 5%)	_	-
LED Indicator	Green Flashing: Signal Detection	Red: Energized OFF: De-Energized Orange: Over voltage	-
Operating Frequency	Energized: 6.25 kHz De-Energized: 32.768 kHz	Voltage measurement: 40-400 Hz Energized: 6.25 kHz De-Energized: 32.768 kHz	Energized: 6.25 kHz De-Energized: 32.768 kHz
Acoustic Indication	1 kHz Piezo Buzzer		_
Range Detection (Open air)	-	-	-
Smart mode	Pinpointing: Around 5 cm (1.97 in) radius (+ - 2%) Direction indication: Up to 1.52 m (5 ft) (+ - 2%)	-	-
TIP Sensor: Energized	Pinpointing: Around 5 cm (1.97 in) (+ - 1%) Detection: Up to 6.71 m (22 ft) (+ - 1%)	-	-
TIP Sensor: De-Energized	Detection: Up to 4.27 m (14 ft) (+ - 5%)	-	-
NCV	Pinpointing: Around 5 cm (1.97 in) radius (+ - 5%) Detection: Up to 1.22 m (4 ft) (+ - 5%)	-	-
Current Output (Low) Energized	-	53 mA rms	-
Current Output (High) Energized	_	92 mA rms	_
Current output (Low)			
with BR-7000-T Energized Current output (High)	-	53 mA rms	-
with BR-7000-T Energized	-	120 mA rms	_
Voltage output (Low) De-Energized	-	60 Vp-p	-
Voltage output (High) De-Energized	-	120 Vp-p	-
Voltage output (Clamp) De-Energized	-	180 Vp-p	1.5 Vp-p
Jaw Opening	_		5.08 cm (2 in)
Fuse	_	3.15A, 600V MAX, SLOW 5X20MM	
	27.75 x 11.25 x 6.483 cm	21.59 x 10.16 x 5.59 cm	20.83 x 8.13 x 4.27 cm
Dimensions	(10.92 x 4.43 x 2.55 in)	(8.5 x 4 x 2.2 in)	(8.2 x 3.2 x 1.68 in)
Weight	0.544 kg (1.20 lb)	0.593 kg (1.30 lb)	0.294 kg (0.648 lb)
	• • •	• , , ,	• '





AT-7030-EUR Advanced Wire Tracer Kit

AT-7000-EUR Wire Tracer Kits

AI-1000-EUK WITE TTACET KIIS				
	AT-7020-EUR Kit	AT-7030-EUR Kit	Description	
AT-7000-RE Receiver	•	•	Receiver unit with Smart Sensor, Tip Sensor and color TFT LCD display	
AT-7000-TE Transmitter	•	•	Transmitter with two transmission frequencies (6 kHz and 33 kHz) and three power modes (High, Low, Clamp)	
TL-7000-EUR Test Leads	•	•	Red test lead (1.9 m (6.4 ft), green test lead (7.7 m (25 ft), set of black and red alligator clips, set of black and red test probes, and special test lead	
CC-7000-EUR Carrying Case	•	•	Custom Beha-Amprobe hard carrying case that securely holds transmitter, receiver, signal clamp, test leads and accessories	
SC-7000-EUR Signal Clamp	(optional)	•	Signal Clamp accessory for inducing a signal into wires without access to bare conductors	
HS-1 Hanger	(optional)	•	Three-way magnetic hanger for AT-7000-TE transmitter, allowing for convenient hanging of unit, placement on belt or as a stand	
BR-7000-T Booster Battery	(optional)	•	Signal Booster Rechargeable Battery Pack (LI-ION, 7.2 V, 2.2 Ah), provides increased signal transmission power in High and Clamp modes	
BR-7000C Battery Charger	(optional)	(optional)	External battery charger for BR-7000-T	
TL-7000-25M Test Lead	(optional)	(optional)	25 m Test lead	
Kit Specifications				
Kit Weight	4.06 kg (8.95 lb)	4.67 kg (10.30 lb)		
Case Size	40.6 x 33 x 17.8 cm (16 x 13 x 7 in)	40.6 x 33 x 17.8 cm (16 x 13 x 7 in)		

www.Beha-Amprobe.com

X-ON Electronics

Largest Supplier of Electrical and Electronic Components

Click to view similar products for Beha-Amprobe manufacturer:

Other Similar products are found below:

1175D 15XP-B 2100-ACCS 2100-ACCS PROBE 2100-ALPHA 2100-BETA 2100-DELTA 2100-GAMMA 2100-GAMMA PRO 30XR 30XR-A 33XR 33XR-A 34XR 34XR-A 35XP 35XP-A 37XR 37XR-A 38XR 38XR-A 5XP 5XP-A 9072-D ACDC-100TRMS ADPTR-B15-EUR ADPTR-B22-EUR ADPTR-GU10-EUR ADPTR-PE-EUR ADPTR-SCT-EUR ADVANCED KIT AM-500-EUR AM-510-EUR AM-520-EUR AM-535-EUR AM-555-EUR AMP-220-EUR KIT2 AMP-330-EUR AT-6010-RE AT-6030-EUR BAT-250-EUR CC-2100 DAA-16 DM73B DM73C DM78A EU-200 EV-520-D FP100 FT300005790D