

## DMS-TP™ Dry-mated Sealed Connectors

### The Cinch Advantage

Cinch's Mil/Aero Circulars DMS-TP™ connectors meet the highest standards of safety for the harsh environment applications. Designed as a solution for obstacles encountered in the Oil and Gas industry, it has proven effective in harsh environment applications with prolonged use in the presence of oil, gas, sand, mud, hydrocarbons, and salt. It is ideal where extreme changes in temperature, pressure, humidity and intense vibration are present.

These dry-mated sealed connectors provide high performance with cost efficiency. Nickel-plated brass shells are suited for excellent corrosion resistance, high electrical conductivity and resistance to biological fouling while providing reliable water tightness via two O-rings in the coupling interface. They are easy to mate and unmate, even with high contact density layouts. The scoop proof design makes blind mating possible and increases pin integrity.

Cinch Connectivity Solutions Mil/Aero Circular connectors provide the ideal solution in harsh or demanding environments against physical and environmental conditions.

### Features

- 500 hours salt spray
- Sealed and reliable connectors
- Scoop proof for pin protection while mating
- High-performance sealing and mechanical retention
- High-grade materials for short term immersion

### Applications

- Downhole oil and gas
- Offshore drilling
- Harsh environment applications
- Heavy industry applications



# Specifications

## Mechanical

<b>Material</b>	<b>Insert</b>	Nylatron (PA66 + M0S2)
	<b>Contacts</b>	Copper Alloy
	<b>Shell and Subcomponents</b>	Brass 360 per ASTM B16
<b>Finish</b>	<b>O-Ring</b>	Gland Seal - Neoprene
	<b>Plunger</b>	Hard Gold per MIL-DTL-45204, over Nickel underplate per QQ-N-290
	<b>Contact</b>	Electroless Nickel per AMS-C-26074

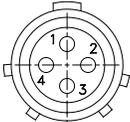
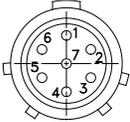
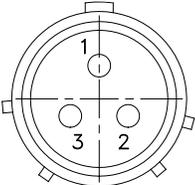
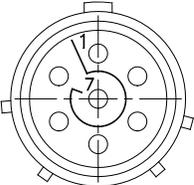
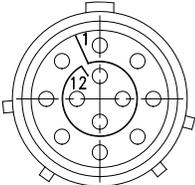
## Electrical

<b>Dielectric Withstanding Voltage</b>	<b>Service 1</b>	1500V RMS 50Hz
	<b>Service 2</b>	2300V RMS 50Hz
<b>Operating Voltage</b>	<b>Service 1</b>	600V RMS 50Hz
	<b>Service 2</b>	1000V RMS 50Hz
<b>Insulation Resistance</b>		10,000 Mega ohms (MIN)
<b>Contact Current Rating (Max per contact)</b>	<b>Size 20</b>	7.5 amps
	<b>Size 16</b>	13 amps
	<b>Size 14</b>	17 amps
	<b>Size 12</b>	23 amps

## Environmental

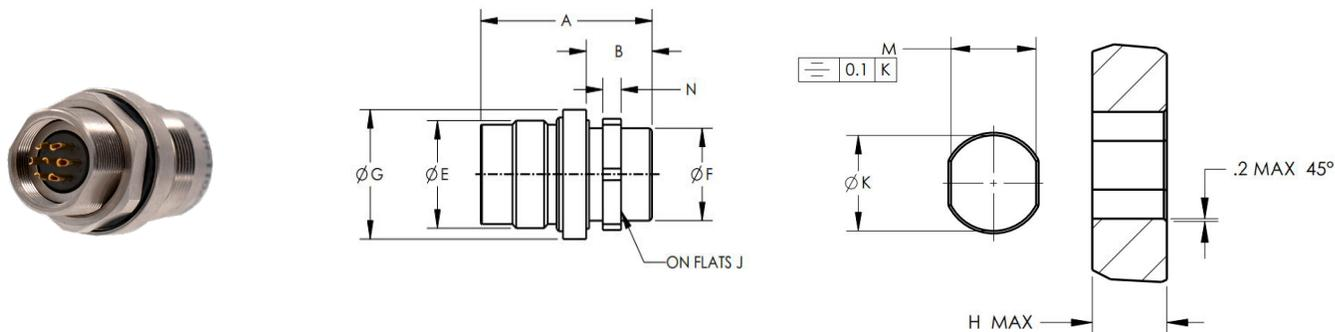
<b>Operating Temperature</b>	-20°C to +85°C	
<b>Salt Spray</b>	500 Hours	
<b>Durability</b>	500 Mating cycles	
<b>Shock</b>	Static acceleration of 120g on each axis	
<b>Fluid Resistance</b>	Oil, Alcohol, Petrol, Diesel Fuel, Sea Water	
<b>Water Tightness Service Rating</b>	Unmated: 72 PSI, Mated: 435 PSI	
<b>Vibration (1 hour each Axis)</b>	<b>1 – 5 Hz</b>	Acceleration = 0.1g
	<b>5 – 22 Hz</b>	Amplitude = 1mm
	<b>22 – 50 Hz</b>	Acceleration = 2g

## Contact Arrangement

<b>Size 10</b>	<b>04-16</b>		<b>07-20</b>			
		4 Contact - 16GA Service 1		7 Contacts - 20GA Service 1		
<b>Size 14</b>	<b>03-12</b>		<b>07-14</b>		<b>12-16</b>	
		3 Contact - 12GA Service 2		7 Contact - 14GA Service 2		12 Contact - 16GA Service 21

# Jam Nut Receptacle Specifications

## Mechanical Dimensions



Dimensions in mm (in)										
Shell Size	A	B	ØE	ØF	ØG	H max	on flats J	ØK <sup>+0.1/-0</sup>	M <sup>+0.1/-0</sup>	N
10	37 (1.457)	14 (0.551)	M21 x 1	M18 x 0.75	25 (0.984)	10 (0.394)	22 (0.866)	18.2 (0.716)	16.2 (0.638)	4 (0.156)
14	37 (1.457)	13 (0.521)	M29 x 1	M25 x 0.75	34 (1.339)	9 (0.354)	30 (1.182)	25.2 (0.992)	23.2 (0.913)	4 (0.156)

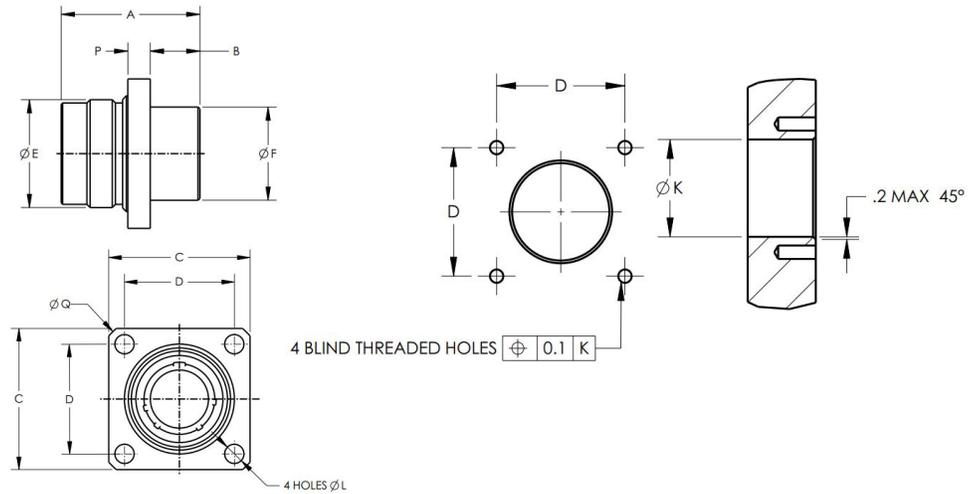
## Ordering Information

Cinch Part Number	Receptacle	Type	Size	Contact Arrangement	TP Series P/N (Ref)
500-7009-N10	Male	Jam Nut	10	07 - 20	RER-M-10TPN-07-20
500-7011-N10	Female	Jam Nut	10	07 - 20	RER-F-10TPN-07-20
500-7018-N10	Male	Jam Nut	10	04 - 16	RER-M-10TPN-04-16
500-7019-N10	Female	Jam Nut	10	04 - 16	RER-F-10TPN-04-16
500-7004-N14	Male	Jam Nut	14	12 - 16	RER-M-14TPN-12-16
500-7007-N14	Female	Jam Nut	14	12 - 16	RER-F-14TPN-12-16
500-7010-N14	Male	Jam Nut	14	03 - 12	RER-M-14TPN-03-12
500-7008-N14	Female	Jam Nut	14	03 - 12	RER-F-14TPN-03-12
500-7018-N14	Male	Jam Nut	14	07 - 14	RER-M-14TPN-07-14
500-7019-N14	Female	Jam Nut	14	07 - 14	RER-F-14TPN-07-14

# Flange Mount Receptacle Specifications



## Mechanical Dimensions



Shell Size	Dimensions in mm (in)										
	A	B	C	D	ØE	ØF	ØK <sup>+0.1/-0</sup>	ØL	P	ØQ Max	R
10	37 (1.457)	14 (0.551)	32 (1.260)	24 (0.945)	M21 x 1	18 (0.708)	18.2 (0.716)	4.3 (0.169)	5 (0.197)	42.5 (1.673)	M4
14	37 (1.457)	13 (0.521)	40 (1.575)	31 (1.220)	M29 x 1	25 (0.989)	25.2 (0.992)	5.3 (0.209)	6 (0.236)	53.5 (2.106)	M5

## Ordering Information

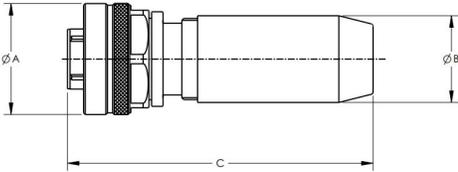
Cinch Part Number	Receptacle	Type	Size	Contact Arrangement	TP Series P/N (Ref)
500-0009-N10	Male	Flange Mount	10	07 - 20	REC-M-10TPN-07-20
500-0011-N10	Female	Flange Mount	10	07 - 20	REC-F-10TPN-07-20
500-0018-N10	Male	Flange Mount	10	04 - 16	REC-M-10TPN-04-16
500-0019-N10	Female	Flange Mount	10	04 - 16	REC-F-10TPN-04-16
500-0004-N14	Male	Flange Mount	14	12 - 16	REC-M-14TPN-12-16
500-0007-N14	Female	Flange Mount	14	12 - 16	REC-F-14TPN-12-16
500-0010-N14	Male	Flange Mount	14	03 - 12	REC-M-14TPN-03-12
500-0008-N14	Female	Flange Mount	14	03 - 12	REC-F-14TPN-03-12
500-0018-N14	Male	Flange Mount	14	07 - 14	REC-M-14TPN-07-14
500-0019-N14	Female	Flange Mount	14	07 - 14	REC-F-14TPN-07-14



# Plug Specifications

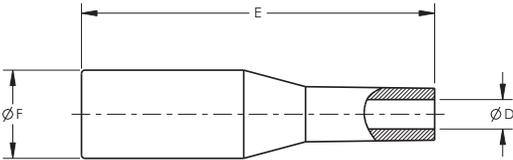


## Mechanical Dimensions



Dimensions in mm (in)			
Shell Size	ØA	ØB	C
10	24.5 (0.965)	19.55 (0.770)	72 (2.835)
14	33.5 (1.319)	28.55 (1.124)	90 (3.543)

## Boot Mechanical Dimensions



Dimensions in mm (in)				
Shell Size	Part Number	ØD	E	ØF
10	999-0600-101	5 (0.197)	81.28 (3.2)	20.32 (0.8)
	999-0600-102	6.8 (0.268)	81.28 (3.2)	20.32 (0.8)
	999-0600-103	8.5 (0.335)	81.28 (3.2)	20.32 (0.8)
14	999-0600-141	9 (0.354)	113.03 (4.45)	28.96 (1.14)
	999-0600-142	11 (0.433)	113.03 (4.45)	28.96 (1.14)
	999-0600-143	13 (0.512)	113.03 (4.45)	28.96 (1.14)



# Plug Specifications



## Ordering Information

Cinch Part Number	Plug	Type	Size	Contact Arrangement	Cable OD	TP Series P/N (Ref)	Boot Part Number
500-0016-N10-97	Female	Straight	10	07 - 20	9.7 mm	FED-F-10TPN-07-20-A97	999-0600-103
500-0016-N10	Female	Straight	10	07 - 20	8.7 mm	FED-F-10TPN-07-20-A87	999-0600-102
500-0016-N10-75	Female	Straight	10	07 - 20	7.5 mm	FED-F-10TPN-07-20-A75	999-0500-101
500-0017-N10-97	Male	Straight	10	07 - 20	9.7 mm	FED-M-10TPN-07-20-A97	999-0600-103
500-0017-N10	Male	Straight	10	07 - 20	8.7 mm	FED-M-10TPN-07-20-A87	999-0600-102
500-0017-N10-75	Male	Straight	10	07 - 20	7.5 mm	FED-M-10TPN-07-20-A75	999-0500-101
500-0020-N10	Male	Straight	10	04 - 16	9.7 mm	FED-M-10TPN-04-16-A97	999-0600-103
500-0020-N10-87	Male	Straight	10	04 - 16	8.7 mm	FED-M-10TPN-04-16-A87	999-0600-102
500-0020-N10-75	Male	Straight	10	04 - 16	7.5 mm	FED-M-10TPN-04-16-A75	999-0500-101
500-0021-N10	Female	Straight	10	04 - 16	9.7 mm	FED-F-10TPN-04-16-A97	999-0600-103
500-0021-N10-87	Female	Straight	10	04 - 16	8.7 mm	FED-F-10TPN-04-16-A87	999-0600-102
500-0021-N10-75	Female	Straight	10	04 - 16	7.5 mm	FED-F-10TPN-04-16-A75	999-0500-101
500-0003-N14-97	Male	Straight	14	12 - 16	9.7 mm	FED-M-14TPN-12-16-A97	999-0600-141
500-0003-N14	Male	Straight	14	12 - 16	11.0 mm	FED-M-14TPN-12-16-A110	999-0600-141
500-0003-N14-138	Male	Straight	14	12 - 16	13.8 mm	FED-M-14TPN-12-16-A138	999-0600-142
500-0012-N14-97	Female	Straight	14	12 - 16	9.7 mm	FED-F-14TPN-12-16-A97	999-0600-141
500-0012-N14	Female	Straight	14	12 - 16	11.0 mm	FED-F-14TPN-12-16-A110	999-0600-141
500-0012-N14-138	Female	Straight	14	12 - 16	13.8 mm	FED-F-14TPN-12-16-A138	999-0600-142
500-0013-N14-97	Female	Straight	14	07 - 14	9.7 mm	FED-F-14TPN-07-14 A97	999-0600-141
500-0013-N14-110	Female	Straight	14	07 - 14	11.0 mm	FED-F-14TPN-07-14 A110	999-0600-141
500-0013-N14	Female	Straight	14	07 - 14	13.8 mm	FED-F-14TPN-07-14 A138	999-0600-142
500-0015-N14-97	Male	Straight	14	07 - 14	9.7 mm	FED-M-14TPN-07-14-A97	999-0600-141
500-0015-N14-110	Male	Straight	14	07 - 14	11.0 mm	FED-M-14TPN-07-14-A110	999-0600-141
500-0015-N14	Male	Straight	14	07 - 14	13.8 mm	FED-M-14TPN-07-14-A138	999-0600-142
500-0020-N14	Male	Straight	14	03 - 12	9.7 mm	FED-M-14TPN-03-12-A97	999-0600-141
500-0020-N14-110	Male	Straight	14	03 - 12	11.0 mm	FED-M-14TPN-03-12-A110	999-0600-141
500-0020-N14-138	Male	Straight	14	03 - 12	13.8 mm	FED-M-14TPN-03-12-A138	999-0600-142
500-0021-N14	Female	Straight	14	03 - 12	9.7 mm	FED-F-14TPN-03-12-A97	999-0600-141
500-0021-N14-110	Female	Straight	14	03 - 12	11.0 mm	FED-F-14TPN-03-12-A110	999-0600-141
500-0021-N14-138	Female	Straight	14	03 - 12	13.8 mm	FED-F-14TPN-03-12-A138	999-0600-142

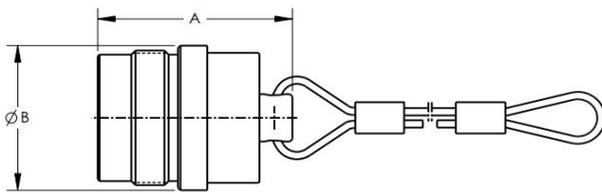


# Dust Cap Specifications

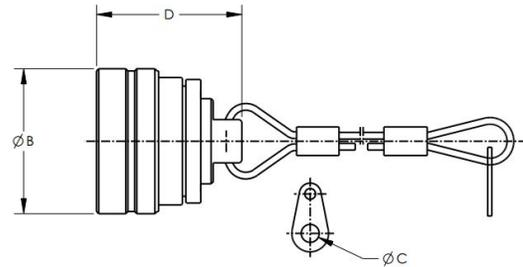
## Mechanical Dimensions



Plug



Receptacle



Dimensions in mm (in)					
Shell Size	A	B	ØC	D	E
10	39 (1.535)	24 (0.945)	4.2 (0.165)	34 (1.339)	25 (0.984)
14	40 (1.575)	32 (1.260)	4.2 (0.165)	34 (1.339)	34 (1.339)

## Ordering Information

Cinch Part Number	Description	Type	Size	TP Series P/N (Ref)
500-PSCC-N10	Plug	Cap	10	BEFC-10TP
500-RSCC-N10	Receptacle	Cap	10	BERC-10TP
500-PSCC-N14	Plug	Cap	14	BEFC-14TP
500-RSCC-N14	Receptacle	Cap	14	BERC 14TP

## X-ON Electronics

Largest Supplier of Electrical and Electronic Components

*Click to view similar products for [Circular MIL Spec Connector](#) category:*

*Click to view products by [Bel Fuse](#) manufacturer:*

Other Similar products are found below :

[0025-262-542](#) [0025-264-3014](#) [58-570121-04S](#) [0134-202-1200](#) [0134-207-1206](#) [0134-207-1800](#) [0134-207-2207](#) [0134-213-0806](#) [0134-213-1007](#) [0134-213-1009](#) [0134-213-1208](#) [0134-213-1800](#) [0134-213-2209](#) [0025-258-000](#) [015-9516-002](#) [60-042217-10P](#) [60-042722-19P](#) [0114-201-1278](#) [602GB06EG24-61SN](#) [0134-201-1207](#) [0134-201-1806](#) [0134-201-2006](#) [0134-201-2007](#) [0134-201-2010](#) [0134-202-1400](#) [0134-207-0809](#) [0134-207-1208](#) [0134-207-2009](#) [0134-213-1006](#) [6104-207-2302](#) [6104-208-1902](#) [6131-202-19149P](#) [6131-204-21149P](#) [6131-207-13149P](#) [6131-208-13149P](#) [6131-209-17149P](#) [6131-210-11149P](#) [6131-211-19149P](#) [6131-216-19149P](#) [6131-220-25149P](#) [6131-259-11149P](#) [6131-259-21149P](#) [6131-259-23149P](#) [6131-263-19149P](#) [6131-265-17149P](#) [6131-265-19149P](#) [6134-203-21149](#) [CS3102A-20-15P](#) [CS3102A-20-15S](#) [CS3102A-28-15S](#)