## 3mm (T1) Package Discrete LED SUPER GREEN, Extended Profile



#### 3SG<mark>X</mark>-201-<mark>X</mark>

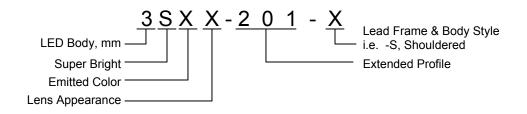
- Industry Standard 3mm (T1) Package
- RoHS Compliant
- Water Clear (C) and Diffused (D) Lenses
- Available in a Shouldered (S) Lead Frame Style
- Up to 50 mcd Luminous Intensity at 20 mA
- Ideal for Status Indication and Display



Bivar 3mm T1 Package Extended Profile LED may be used in higher ambient lighting applications and provides additional protrusion for those applications with thicker face plates. Bivar offers water clear LED lens for maximum light output and diffused LED lens for uniform light output. The Shouldered Lead frame LED is ideal for vertical spacer assemblies without lead bends and also has a built in strain relief feature which is ideal for right angle holder assemblies that require lead bends.

Part Number	Material	Emitted Color	Peak. Wavelength λp(nm) TYP.	Lens Appearance	Viewing Angle		
3SGC-201-S	GaP/GaP	GREEN	568nm	Water Clear	20°		
3SGD-201-S	Gar/Gar	GREEN	5001111	Green Diffused	35°		

### **Part Number Designation**





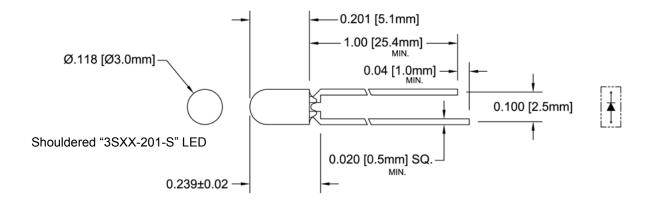
# 3mm (T1) Package Discrete LED SUPER GREEN, Extended Profile



だただたただだたただだたたたたたたたた

ベベベベベベベベベ

### **Outline Dimensions**



5	
Hole Size = Ø.032 <sup>+.003</sup>	

Outline Drawings Notes:

- 1. All dimensions are in inches [millimeters].
- Standard tolerance: ±0.010" unless otherwise noted.
  Tolerance of overall epoxy outline: ±0.020" unless otherwise noted.
- 4. Epoxy meniscus may extend to 0.060" max.



## **Absolute Maximum Ratings**

 $T_A$  = 25°C unless otherwise noted

Power Dissipation	80 mW
Forward Current ( DC )	30 mA
Peak Forward Current <sup>1</sup>	150 mA
Reverse Voltage	5 V
Operating Temperature Range	-25 ~ +85°C
Storage Temperature Range	-30 ~ +100°C
Lead Soldering Temperature ( 3 mm from the base of the epoxy bulb ) <sup>2</sup>	260°C

Notes: 1. 10% Duty Cycle, Pulse Width  $\leq$  0.1 msec. 2. Solder time less than 5 seconds at temperature extreme.

### **Electrical / Optical Characteristics**

 $T_A = 25^{\circ}C \& I_F = 20 \text{ mA}$  unless otherwise noted

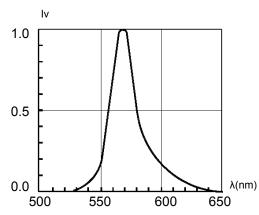
Part Number	Forward Voltage (V) <sup>1</sup>		Recommend Forward Current (mA)		Reverse Current (µA)	Dominant		Luminous Intensity Iv (mcd)			Viewing Angle 2 O ½ (deg)			
	MIN	TYP	MAX	MIN	TYP	MAX	MAX	MIN	ТҮР	MAX	MIN	TYP	MAX	ТҮР
3SGC-201-S	/	/ 2.1	2.8	/	20	/	100	/	1	/	/	50	/	20
3SGD-201-S								/	/	/	/	30	/	35

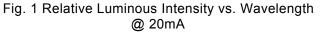
Notes: 1. Tolerance of forward voltage : ±0.05V. 2. Tolerance of dominant wavelength : ±1.0nm.



## **Typical Electrical / Optical Characteristics**

 $T_A = 25^{\circ}C$  unless otherwise noted





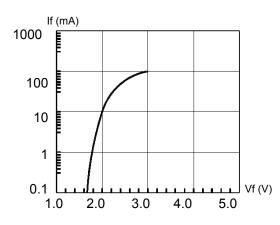
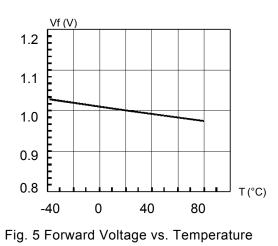


Fig. 3 Forward Current vs. Forward Voltage



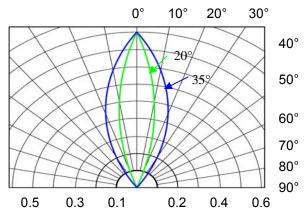


Fig. 2 Directivity Radiation Diagram

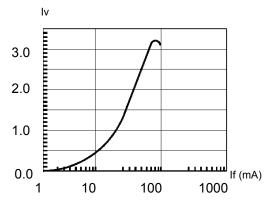


Fig. 4 Relative Luminous Intensity vs. Forward Current Normalize @ 20 mA

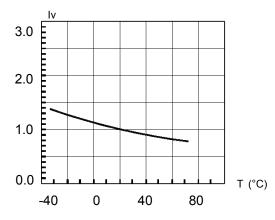
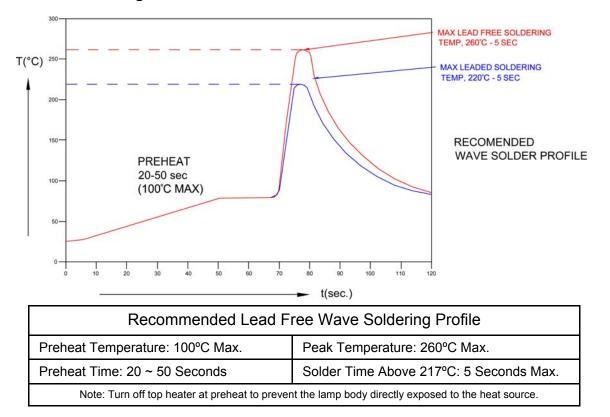


Fig. 6 Relative Luminous Intensity vs. Temperature

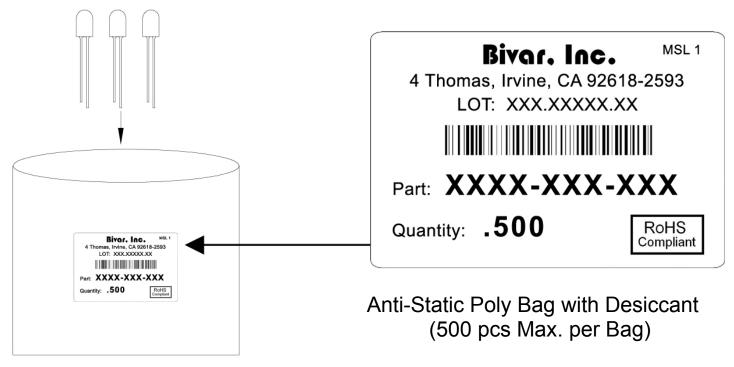
# 3mm (T1) Package Discrete LED SUPER GREEN, Extended Profile



#### **Recommended Soldering Conditions**



#### Packaging and Labeling Plan



#### **X-ON Electronics**

Largest Supplier of Electrical and Electronic Components

Click to view similar products for Standard LEDs - Through Hole category:

Click to view products by Bivar manufacturer:

Other Similar products are found below :

LTL-10254W LTL-1214A LTL-3251A LTL-4262N LTL-433P LTL-5234 LTL87HTBK LTW-87HD4B HLMP-EL30-PS0DD 1L0532V23G0TD001 NSPW500CS NTE30036 NTE30044 NTE30059 NTE3020 LD CQDP-1U3U-W5-1-K LO566UHR3-70G-A3 LP379PPG1C0G0300001 SLX-LX3044GD SLX-LX3044ID SLX-LX3044YD 1.90690.3330000 SSS-LX4673ID-410B 1L0532Y24I0TD001 264-7SYGD/S530-E2 HLMP1385 LTL-10224W LTL-1224A LTL-1234A LTL-2251AT LTL-307YE-012 LTL-403HR LTL-4222 LU7-E-B 4380H1 TLHY44K1L2 HLMP-3962-F0002 HLMP-GG15-R0000 323-2SURD/S530-A3 L53SRC/E-Z L-7679C1ZGC 4302T1-5V 4306D23 4363D1/5 WP1503SRC/J4 WP153GDT WP153YDT WP1543SGC WP1543SURC WP53MGD