5mm (T1 ¾) Package Discrete LED GREEN, Ultra Bright

5SUGC-X

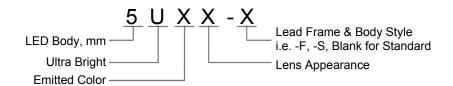
- ♦ Industry Standard 5mm (T1 ¾) Package
- RoHS Compliant
- ♦ Water Clear Lens
- ◆ Available in Flange (F) and Standard (Blank) Lead Frame styles
- Up to 400 mcd Luminous Intensity at 20 mA
- Ideal for Back Lighting, Status Indication, and Display



Bivar 5mm T1 ¾ Package Ultra Bright LED is ideal for those applications where intensive ambient lighting exists such as Back Lighting, Signage, and Sunlight Readable applications. Bivar offers water clear LED lens for maximum light output. The Flanged LED is ideal for Panel Mount Clip & Ring assemblies and the Standard Lead frame LED is ideal for vertical spacer assemblies without lead bends.

Part Number	Material	Emitted Color	Peak. Wavelength λp(nm) TYP.	Lens Appearance	Viewing Angle	
5SUGC-F	5SUGC-F AlGaInP		570nm	Water Clear	35°	
5SUGC		GREEN	5701111	Water Clear	35°	

Part Number Designation





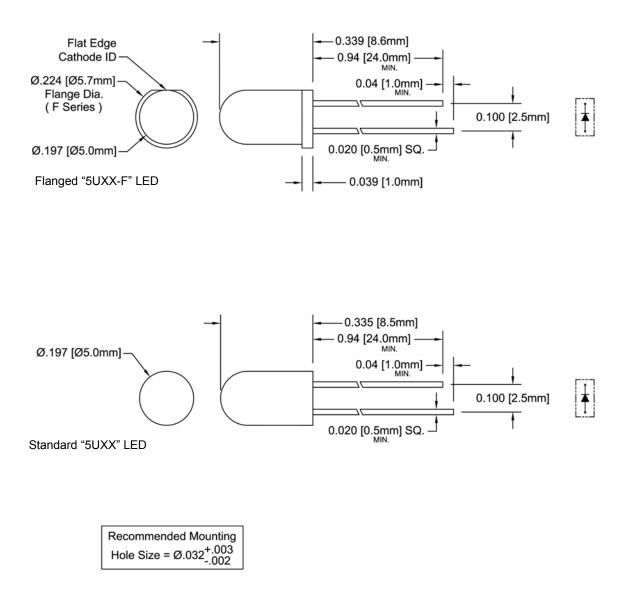




5mm (T1 ¾) Package Discrete LED GREEN, Ultra Bright



Outline Dimensions



Outline Drawings Notes:

1. All dimensions are in inches [millimeters].

2. Standard tolerance: ±0.010" unless otherwise noted.

3. Tolerance of overall epoxy outline: ±0.020" unless otherwise noted.

4. Epoxy meniscus may extend to 0.060" max.

5mm (T1 ¾) Package Discrete LED GREEN, Ultra Bright



Absolute Maximum Ratings

 $T_A = 25^{\circ}C$ unless otherwise noted

Power Dissipation	100 mW	
Forward Current (DC)	30 mA	
Peak Forward Current ¹	150 mA	
Reverse Voltage	5 V	
Operating Temperature Range	-25 ∼ +85°C	
Storage Temperature Range	-30 ~ +100°C	
Lead Soldering Temperature (3 mm from the base of the epoxy bulb) 2	260°C	

Notes: 1. 10% Duty Cycle, Pulse Width ≤ 0.1 msec. 2. Solder time less than 5 seconds at temperature extreme.

Electrical / Optical Characteristics

 $T_A = 25^{\circ}C \& I_F = 20 \text{ mA}$ unless otherwise noted

Part Number		orwai Itage	- 4	F	comm orwai rent (rd	Reverse Current (µA)	Dominant Wavelength (nm) ²		Luminous Intensity Iv (mcd)			Viewing Angle 2 Θ ½ (deg)	
	MIN	TYP	MAX	MIN	TYP	MAX	MAX	MIN	TYP	MAX	MIN	TYP	MAX	TYP
5SUGC-F	,	/ 0.4	2.4 /	,	/ 20	/	100	1	1	/	1	300	/	35
5SUGC	/ 2.1	۷.۱		/				/	1	/	/	400	/	35

Notes: 1. Tolerance of forward voltage: ±0.05V.

2. Tolerance of dominant wavelength: ±1.0nm.

5mm (T1 ¾) Package Discrete LED GREEN, Ultra Bright



Typical Electrical / Optical Characteristics

 $T_A = 25$ °C unless otherwise noted

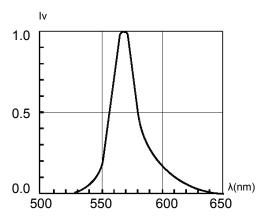


Fig. 1 Relative Luminous Intensity vs. Wavelength @ 20mA

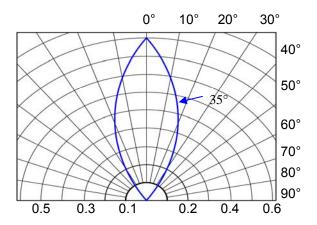


Fig. 2 Directivity Radiation Diagram

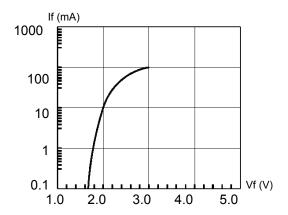


Fig. 3 Forward Current vs. Forward Voltage

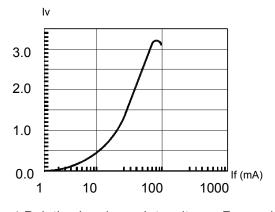


Fig. 4 Relative Luminous Intensity vs. Forward Current Normalize @ 20 mA

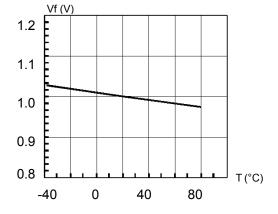


Fig. 5 Forward Voltage vs. Temperature

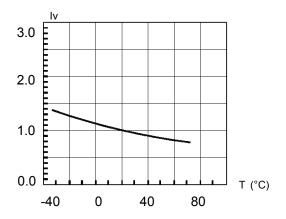
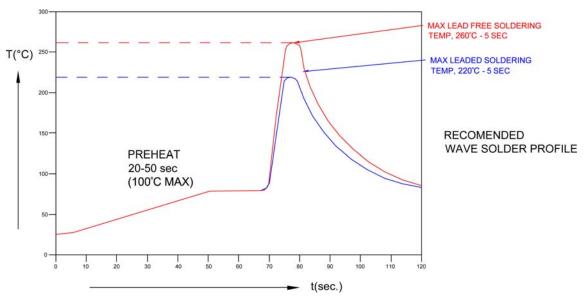


Fig. 6 Relative Luminous Intensity vs. Temperature

5mm (T1 ¾) Package Discrete LED GREEN, Ultra Bright

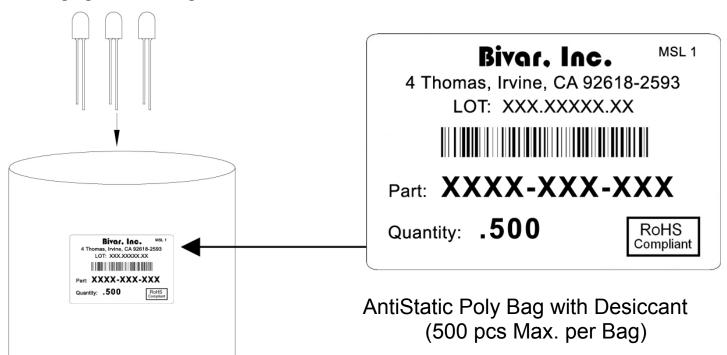


Recommended Soldering Conditions



Recommended Lead Free Wave Soldering Profile				
Preheat Temperature: 100°C Max.	Peak Temperature: 260°C Max.			
Preheat Time: 20 ~ 50 Seconds	Solder Time Above 217°C: 5 Seconds Max.			
Note: Turn off top heater at preheat to prevent the lamp body directly exposed to the heat source.				

Packaging and Labeling Plan



Bivar reserves the right to make changes at any time without notice

X-ON Electronics

Largest Supplier of Electrical and Electronic Components

Click to view similar products for Standard LEDs - Through Hole category:

Click to view products by Bivar manufacturer:

Other Similar products are found below:

LTL-10254W LTL-1214A LTL-3251A LTL-4262N LTL-433P LTL-5234 LTL87HTBK LTW-87HD4B HLMP-EL30-PS0DD

1L0532V23G0TD001 NSPW500CS NTE30036 NTE30044 NTE30059 NTE3020 LD CQDP-1U3U-W5-1-K LO566UHR3-70G-A3

LP379PPG1C0G0300001 SLX-LX3044GD SLX-LX3044ID SLX-LX3044YD 1.90690.3330000 SSS-LX4673ID-410B 1L0532Y24I0TD001

264-7SYGD/S530-E2 HLMP1385 LTL-10224W LTL-1224A LTL-1234A LTL-2251AT LTL-307YE-012 LTL-403HR LTL-4222 LU7-E
B 4380H1 TLHY44K1L2 HLMP-3962-F0002 HLMP-GG15-R0000 323-2SURD/S530-A3 L53SRC/E-Z L-7679C1ZGC 4302T1-5V

4306D23 4363D1/5 WP1503SRC/J4 WP153GDT WP153YDT WP1543SGC WP1543SURC WP53MGD