5mm (T1 ³/₄) Package Discrete LED YELLOW, 12V



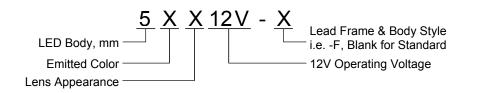
5Y<mark>X</mark>12V-<mark>X</mark>

- Industry Standard 5mm (T1 ³/₄) Package
- RoHS Compliant
- Water Clear (C) and Diffused (D) Lenses
- Available in Flange (F) and Standard (Blank) Lead Frame styles
- 12V Operating Voltage
- Ideal for Status Indication and Display

Bivar 5mm T1 ³/₄ Package 12V LED is ideal for applications equipped with regular 12V power supplies such as servers and computer peripherals, and applications operated by 12V batteries such as automobiles and boats. Bivar offers water clear LED lens for maximum light output and diffused LED lens for uniform light output. The Flanged LED is ideal for Panel Mount Clip & Ring assemblies and the Standard Lead frame LED is ideal for vertical spacer assemblies without lead bends.

Part Number	Material	Emitted Color	Peak. Wavelength λp(nm) TYP.	Lens Appearance	Viewing Angle
5YC12V-F		YELLOW		Water Clear	35°
5YD12V-F			FOOnm	Yellow Diffused	40°
5YC12V	GaAsP/GaP		590nm	Water Clear	35°
5YD12V				Yellow Diffused	45°

Part Number Designation



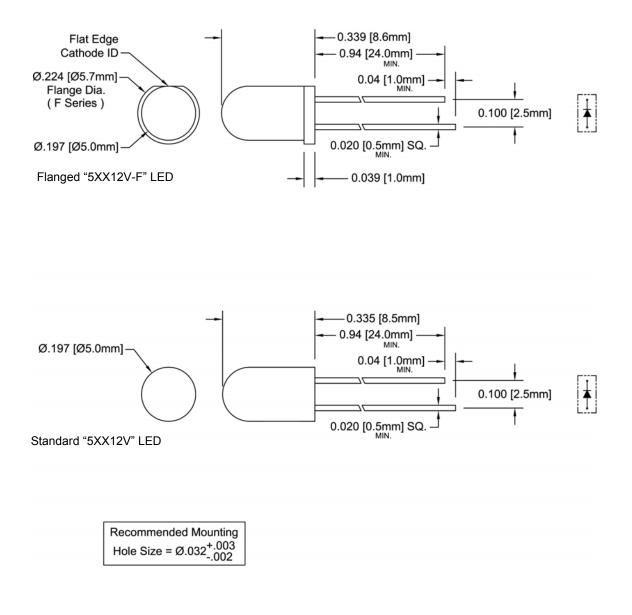


Bivar reserves the right to make changes at any time without notice.



だだだだだだたた だた だんだ だい たいだい

Outline Dimensions



- Outline Drawings Notes:

 1. All dimensions are in inches [millimeters].

 2. Standard tolerance: ±0.010" unless otherwise noted.

 3. Tolerance of overall epoxy outline: ±0.020" unless otherwise noted.

 4. Epoxy meniscus may extend to 0.060" max.



Absolute Maximum Ratings

 T_A = 25°C unless otherwise noted

Power Dissipation	/ mW
Forward Current (DC)	10mA
Peak Forward Current ¹	12 mA
Reverse Voltage	5 V
Operating Temperature Range	-25 ~ +85°C
Storage Temperature Range	-30 ~ +100°C
Lead Soldering Temperature (3 mm from the base of the epoxy bulb) ²	260°C

Notes: 1. 10% Duty Cycle, Pulse Width \leq 0.1 msec. 2. Solder time less than 5 seconds at temperature extreme.

Electrical / Optical Characteristics

 $T_A = 25^{\circ}C \& Vf = 12V$ unless otherwise noted

Part Number	Forward Voltage (V) ¹		Recommend Forward Current (mA)		Reverse Current (µA)	Dominant Wavelength (nm) ²		Luminous Intensity Iv (mcd)			Viewing Angle 2 O ½ (deg)				
	MIN	TYP	MAX	MIN	TYP	MAX	MAX	MIN	TYP	MAX	MIN	TYP	MAX	ТҮР	
5YC12V-F	/	,	,	12	,	,	,	100	/	/	/	/	25	/	35
5YD12V-F		/	12	/	/	/	100	/	1	/	/	20	/	40	
5YC12V	,	/ /	12	,		/	100	/	/	/	/	25	/	35	
5YD12V	/			7				/	1	/	/	20	/	45	

Notes: 1. Tolerance of forward voltage : ±0.05V. 2. Tolerance of de

2. Tolerance of dominant wavelength : ±1.0nm.

ivar reserves the right to make changes at any time without notice.



Typical Electrical / Optical Characteristics

 $T_A = 25^{\circ}C$ unless otherwise noted

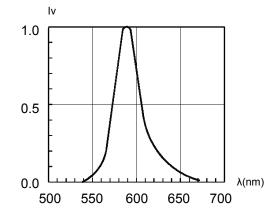


Fig. 1 Relative Luminous Intensity vs. Wavelength

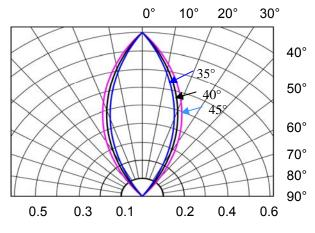
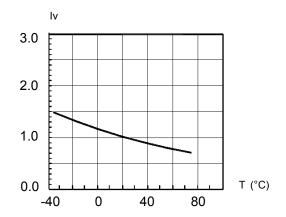
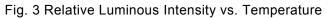


Fig. 2 Directivity Radiation Diagram

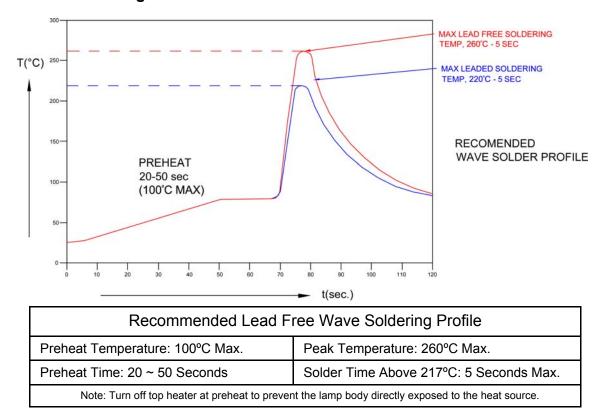




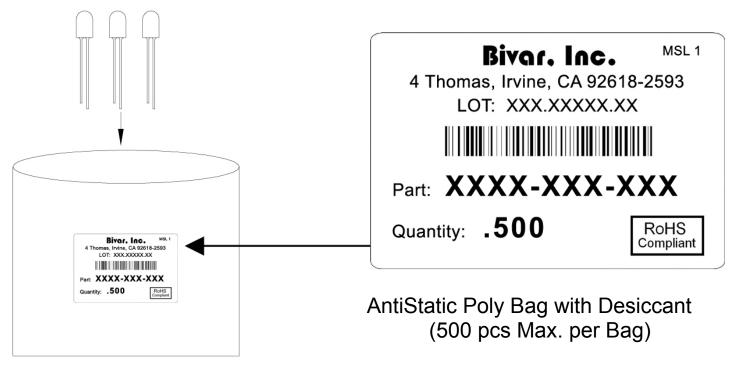
Bivar reserves the right to make changes at any time without notice.



Recommended Soldering Conditions



Packaging and Labeling Plan



Bivar reserves the right to make changes at any time without notice.

X-ON Electronics

Largest Supplier of Electrical and Electronic Components

Click to view similar products for Standard LEDs - Through Hole category:

Click to view products by Bivar manufacturer:

Other Similar products are found below :

LTL-10254W LTL-1214A LTL-3251A LTL-4262N LTL-433P LTL-5234 LTL87HTBK LTW-87HD4B HLMP-EL30-PS0DD 1L0532V23G0TD001 NSPW500CS NTE30036 NTE30044 NTE30059 NTE3020 LD CQDP-1U3U-W5-1-K LO566UHR3-70G-A3 LP379PPG1C0G0300001 SLX-LX3044GD SLX-LX3044ID SLX-LX3044YD 1.90690.3330000 SSS-LX4673ID-410B 1L0532Y24I0TD001 264-7SYGD/S530-E2 HLMP1385 LTL-10224W LTL-1224A LTL-1234A LTL-2251AT LTL-307YE-012 LTL-403HR LTL-4222 LU7-E-B 4380H1 TLHY44K1L2 HLMP-3962-F0002 HLMP-GG15-R0000 323-2SURD/S530-A3 L53SRC/E-Z L-7679C1ZGC 4302T1-5V 4306D23 4363D1/5 WP1503SRC/J4 WP153GDT WP153YDT WP1543SGC WP1543SURC WP53MGD