# Rectangular Package Discrete LED GREEN, 2 x 4 mm



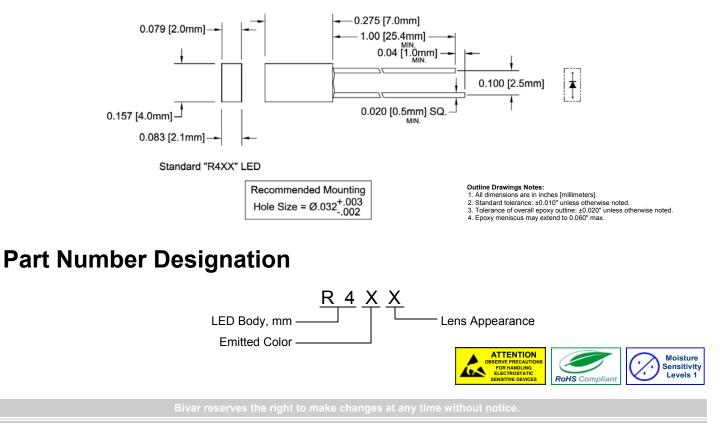
#### R4PG<mark>X</mark>

- Rectangular Package
- RoHS Compliant
- Water Clear (C), Diffused (D), and Tinted (T) Lenses
- Available in Standard Lead Frame style
- Ideal for Status Indication and Bar Graph Displays

Bivar Rectangular 2 x 4mm Package LED may be used in almost any application and is ideal for creating bar graph displays when arranged in linear LED arrays. Bivar offers water clear LED lens for maximum light output, diffused LED lens for uniform light output, and tinted lens to identify the color of the LED. The Standard Lead frame LED is ideal for vertical spacer assemblies and Right Angle Holder assemblies that require lead bends.

Part Number	Material	Emitted Color	Peak. Wavelength λp(nm) TYP.	Lens Appearance	Viewing Angle	
R4PGC				Water Clear	100°	
R4PGD	GaP/GaP	GREEN	555nm	Green Diffused	120°	
R4PGT				Green Tinted	100°	

## **Outline Dimensions**



Bivar, Inc. — 4 Thomas, Irvine, California 92618, U.S.A. Phone: (949) 951-8808 Fax: (949) 951-3974 E-mail: bivar@bivar.com Web: www.bivar.com



## Absolute Maximum Ratings

 $T_A = 25^{\circ}C$  unless otherwise noted

Power Dissipation	80 mW
Forward Current ( DC )	30 mA
Peak Forward Current <sup>1</sup>	150 mA
Reverse Voltage	5 V
Operating Temperature Range	-25 ~ +85°C
Storage Temperature Range	-30 ~ +100°C
Lead Soldering Temperature ( 3 mm from the base of the epoxy bulb ) $^2$	260°C

Notes: 1. 10% Duty Cycle, Pulse Width  $\leq$  0.1 msec. 2. Solder time less than 5 seconds at temperature extreme.

## **Electrical / Optical Characteristics**

 $T_A = 25^{\circ}C \& I_F = 20 \text{ mA}$  unless otherwise noted

Part Number	Forward Voltage (V) <sup>1</sup>		Recommend Forward Current (mA)		Reverse Current (µA)	Dominant Wavelength (nm) <sup>2</sup>		Luminous Intensity Iv (mcd)			Viewing Angle 2 O ½ (deg)			
	MIN	TYP	MAX	MIN	TYP	MAX	MAX	MIN	TYP	MAX	MIN	TYP	MAX	TYP
R4PGC								/	/	/	/	2.5	/	100
R4PGD	/	2.2	2.8	/	20	/	100	/	/	/	/	2	/	120
R4PGT								/	/	/	/	2.5	/	100

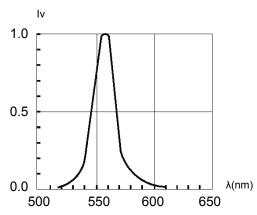
Notes: 1. Tolerance of forward voltage : ±0.05V. 2. Tolerance of dominant wavelength : ±1.0nm.

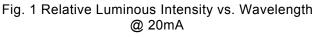
Bivar reserves the right to make changes at any time without notice.



# **Typical Electrical / Optical Characteristics**

 $T_A = 25^{\circ}C$  unless otherwise noted





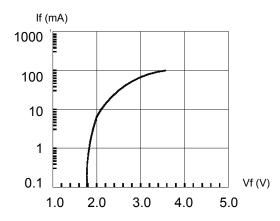
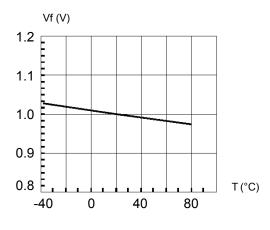


Fig. 3 Forward Current vs. Forward Voltage





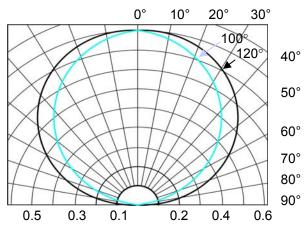


Fig. 2 Directivity Radiation Diagram

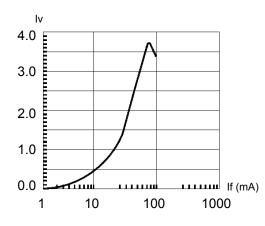
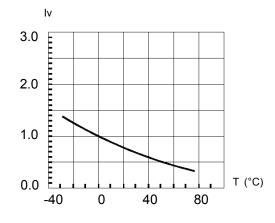
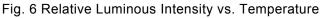


Fig. 4 Relative Luminous Intensity vs. Forward Current Normalize @ 20 mA

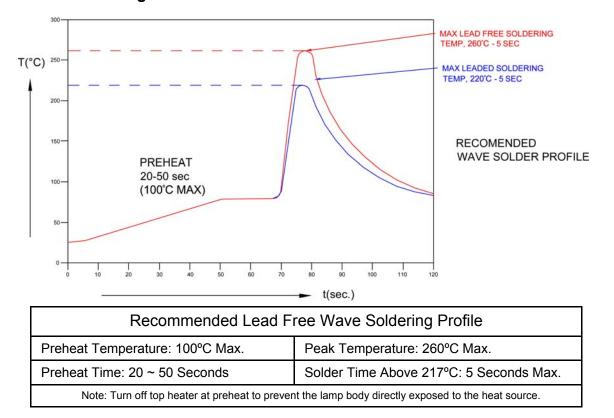




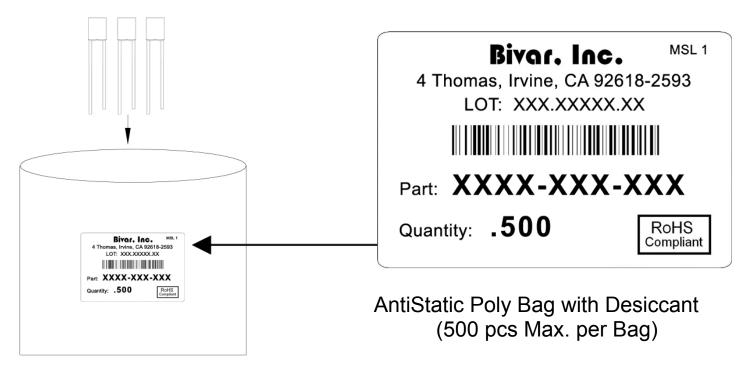
ivar reserves the right to make changes at any time without notice.



#### **Recommended Soldering Conditions**



#### Packaging and Labeling Plan



Bivar reserves the right to make changes at any time without notice.

### **X-ON Electronics**

Largest Supplier of Electrical and Electronic Components

Click to view similar products for Standard LEDs - Through Hole category:

Click to view products by Bivar manufacturer:

Other Similar products are found below :

LTL-10254W LTL-1214A LTL-3251A LTL-4262N LTL-433P LTL-5234 LTL87HTBK LTW-87HD4B HLMP-EL30-PS0DD 1L0532V23G0TD001 NSPW500CS NTE30036 NTE30044 NTE30059 NTE3020 LD CQDP-1U3U-W5-1-K LO566UHR3-70G-A3 LP379PPG1C0G0300001 SLX-LX3044GD SLX-LX3044ID SLX-LX3044YD 1.90690.3330000 SSS-LX4673ID-410B 1L0532Y24I0TD001 264-7SYGD/S530-E2 HLMP1385 LTL-10224W LTL-1224A LTL-1234A LTL-2251AT LTL-307YE-012 LTL-403HR LTL-4222 LU7-E-B 4380H1 TLHY44K1L2 HLMP-3962-F0002 HLMP-GG15-R0000 323-2SURD/S530-A3 L53SRC/E-Z L-7679C1ZGC 4302T1-5V 4306D23 4363D1/5 WP1503SRC/J4 WP153GDT WP153YDT WP1543SGC WP1543SURC WP53MGD