BIVAR



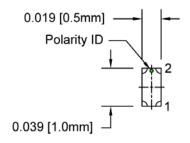
- ♦ Industry Standard 0402 Package
- **♦** RoHS Compliant
- ♦ Small Package and Footprint
- **♦** Water Clear Lens
- **♦ Wide Viewing Angle**
- ♦ Ideal for Status Indication, Display, and Backlighting

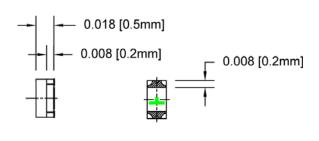


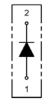
Bivar Surface Mount 0402 package LED can be used in nearly any lighting or indication application. It's ultra-miniature packaging makes it ideal for smaller handheld devices, small back panel displays, and any other size constraint applications. Low power consumption and excellent long life reliability makes it excellent for battery powered equipment and applications. Bivar offers water clear LED lens for maximum luminous intensity. The SM0402 LED is packaged in standard tape and reels for pick and place assemblers.

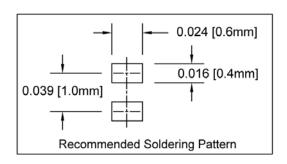
Part Number	r Material Emitted		Peak Wavelength λp (nm) TYP.	Lens Appearance	Luminous Intensity (mcd) TYP.	Viewing Angle	
SM0402RC	AlGaInP	RED	645	Water Clear	90	130°	

Outline Dimensions









Outline Drawings Notes:

- 1. All dimensions are in inches [millimeters].
- 2. Standard tolerance: ±0.010" unless otherwise noted.







Bivar reserves the right to make changes at any time without notice



Absolute Maximum Ratings

 $T_A = 25^{\circ}C$ unless otherwise noted

Power Dissipation	78 mW		
Continuous Forward Current	30 mA		
Peak Forward Current ¹	100 mA		
Reverse Voltage	5 V		
Derating Linear From 25°C	0.4 mA/°C		
Electrostatic Discharge (HBM)	2000 V		
Operating Temperature Range	-30 ~ +80°C		
Storage Temperature Range	-40 ~ +85°C		
Lead Soldering Temperature ²	260°C		

Notes: 1. ≤ 10% Duty Cycle, Pulse Width ≤ 0.1 msec.

2. Solder time less than 5 seconds at temperature extreme.

Electrical / Optical Characteristics

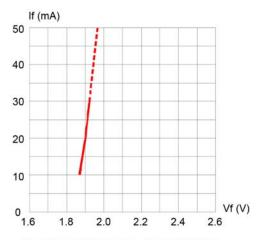
 $T_A = 25$ °C & $I_F = 20$ mA unless otherwise noted

Part Number	Forward Voltage (V)		Recommend Forward Current (mA)		Reverse Current (µA)	Dominant		-	Luminous Intensity Iv (mcd)			Viewing Angle 2 Θ ½ (deg)		
	MIN	TYP	MAX	MIN	TYP	MAX	MAX	MIN	TYP	MAX	MIN	TYP	MAX	TYP
SM0402RC	/	2.1	2.6	/	20	/	10	/	631	/	57	90	/	130



Typical Electrical / Optical Characteristics

 $T_A = 25$ °C unless otherwise noted



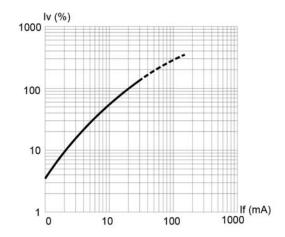
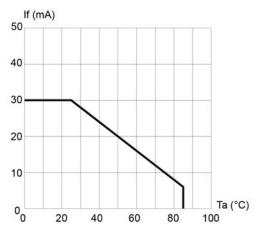


Fig. 1 Forward Current vs. Forward Voltage

Fig. 2 Relative Luminous Intensity vs. Forward Current





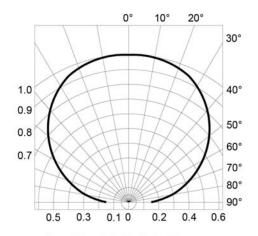
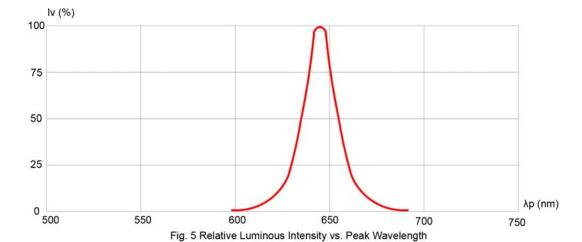


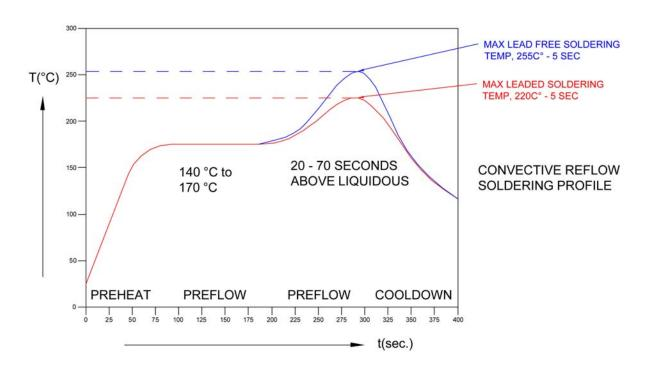
Fig. 4 Directivity Radiation Diagram



Bivar reserves the right to make changes at any time without notice

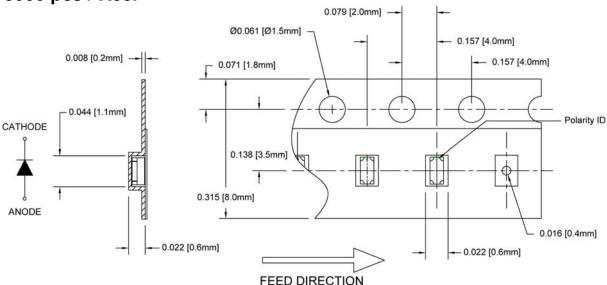


Recommended Soldering Conditions



Tape and Reel Dimensions

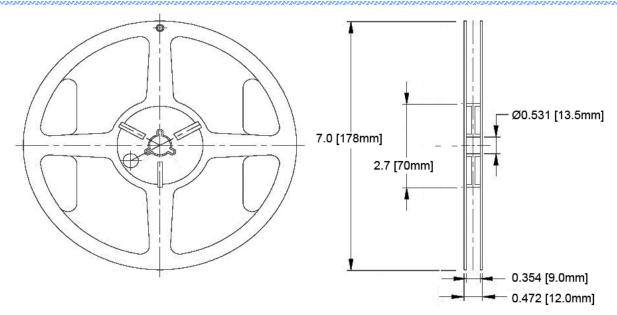
Note: 5000 pcs / Reel



Outline Drawings Notes:

- 1. All dimensions are in inches [millimeters].
- 2. Standard tolerance: ±0.010" unless otherwise noted.



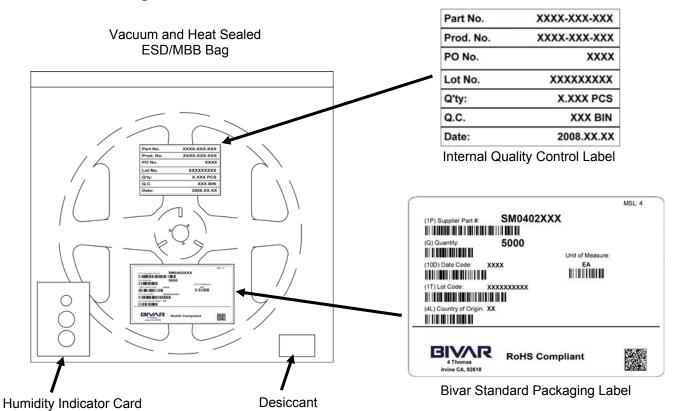


Outline Drawings Notes:

- 1. All dimensions are in inches [millimeters].
- 2. Standard tolerance unless otherwise noted: X.XXX ± 0.010" X.X ± 0.1"

Packaging and Labeling Plan

Note: 1 Reel / Bag



Bivar reserves the right to make changes at any time without notice

X-ON Electronics

Largest Supplier of Electrical and Electronic Components

Click to view similar products for Standard LEDs - SMD category:

Click to view products by Bivar manufacturer:

Other Similar products are found below:

LTST-C19GD2WT LTST-N683GBEW LTW-170ZDC LTW-M140SZS40 598-8110-100F 598-8170-100F 598-8610-202F 67
22VRVGC/TR8 AAAF5060QBFSEEZGS HLMP-6305-L0011 ALMD-LB36-SV002 APT1608QGW 15-21UYC/S530-A3/TR8

EASV1803BA0 LS A676-P2S1-1 SML310BATT86 SML-512VWT86A SML-LX0606SISUGC/A SML-LXL1307SRC-TR SML
LXR851SIUPGUBC LT1ED53A FAT801-S AM27ZGC03 APB3025SGNC APFA3010SURKCGKQBDC APHK1608VGCA

APT2012QGW CLX6D-FKB-CN1R1H1BB7D3D3 LTST-C250KGKT LTW-020ZDCG LTW-21TS5 LTW-220DS5 JANTXM19500/521-02

UYGT801-S LO T67F-V1AB-24-1 YGFR411-H SML-LX0402IC-TR CMDA20AYAA7D1S CMDA16AYDR7A1X 339
1SURSYGW/S530-A2 598-8040-100F 598-8070-100F 598-8140-100F 598-8610-200F EAPL3527GA5 67-11/BHC-M1N2B8Y/2A0 SML
LXL1209SYC/ATR EASV3020YGA0 EAST16086YA5 CMD91-21VRC/TR7