

SM0603YC

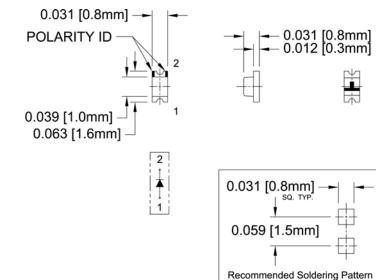
- Industry Standard 0603 Package
- RoHS Compliant
- Small Package and Footprint
- Water Clear Lens
- Wide Viewing Angle
- Ideal for Status Indication, Display, and Backlighting



Bivar Surface Mount 0603 package LED may be used in nearly any lighting or indication application. The miniature package is ideal for small scale applications such as general indication and backlighting. Low power consumption and excellent long life reliability are suitable for battery powered equipment. Bivar offers water clear LED lens for maximum luminous intensity. Wide variety of wavelength and intensity combinations are available to meet any illumination need. The SM0603 LED is packaged in standard tape and reels for pick and place assemblies.

Part Number	Material	Emitted Color	Peak Wavelength λp(nm) TYP.	Lens Appearance	Luminous Intensity (mcd) TYP.	Viewing Angle	
SM0603YC	GaAsP	YELLOW	583	Water Clear	6	130°	

Outline Dimensions



Outline Drawings Notes:

- 1. All dimensions are in inches [millimeters].
- 2. Standard tolerance: ±0.010" unless otherwise noted.



Bivar reserves the right to make changes at any time without notice.



Absolute Maximum Ratings

 $T_A = 25^{\circ}C$ unless otherwise noted

78 mW
30 mA
100 mA
5 V
-30 ~ +80°C
-40 ~ +85°C
260°C

Notes: 1. 10% Duty Cycle, Pulse Width \leq 0.1 msec. 2. Solder time less than 5 seconds at temperature extreme.

Electrical / Optical Characteristics

 $T_A = 25^{\circ}C \& I_F = 20 \text{ mA}$ unless otherwise noted

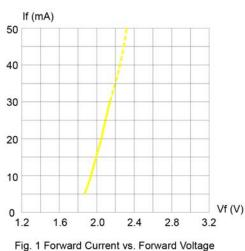
Part Number	Forward Voltage (V) ¹		-	Recommend Forward Current (mA)		Reverse Current (µA)	Dominant		Luminous Intensity Iv (mcd)			Viewing Angle 2 O ½ (deg)		
	MIN	ТҮР	MAX	MIN	TYP	MAX	MAX	MIN	TYP	MAX	MIN	TYP	MAX	ТҮР
SM0603YC	/	2.0	2.6	/	20	/	10	/	585	/	1	6	/	130

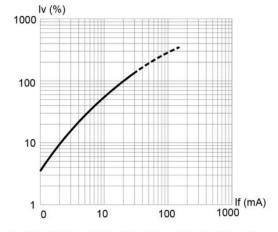
Notes: 1. Tolerance of forward voltage : $\pm 0.05V$. 2. Tolerance of dominant wavelength : ± 1.0 nm.

Bivar reserves the right to make changes at any time without notice.

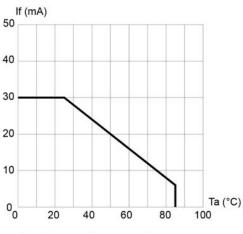


Typical Electrical / Optical Characteristics $T_A = 25^{\circ}C$ unless otherwise noted











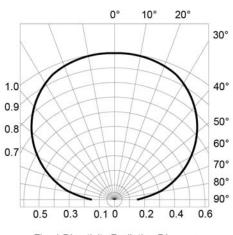
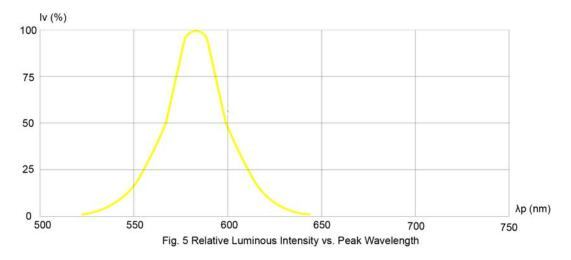
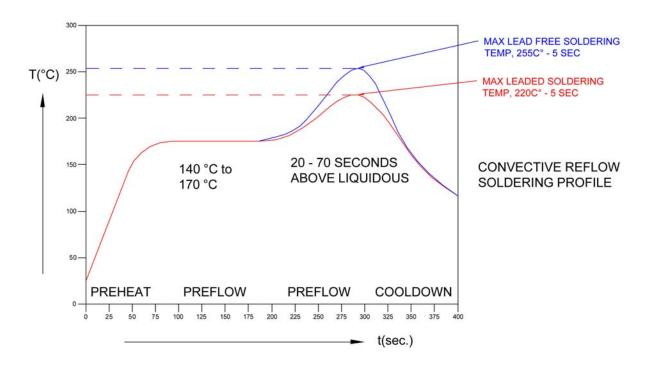


Fig. 4 Directivity Radiation Diagram

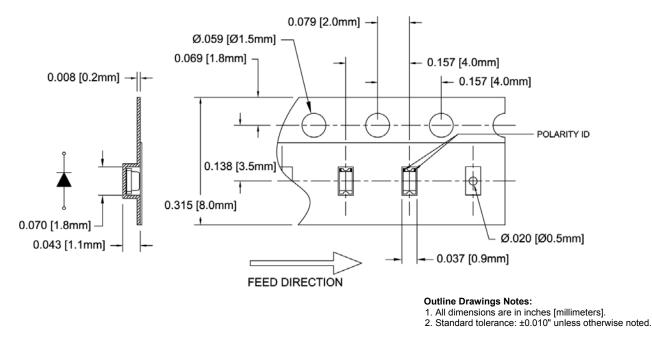




Recommended Soldering Conditions

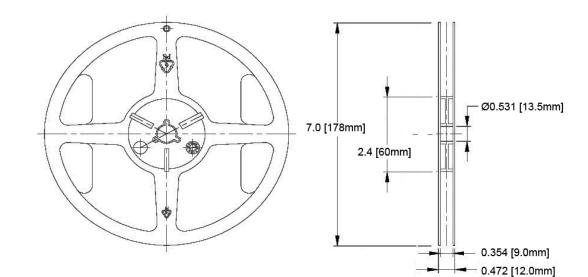


Tape and Reel Dimensions Note: 4000 pcs/Reel



livar reserves the right to make changes at any time without notice



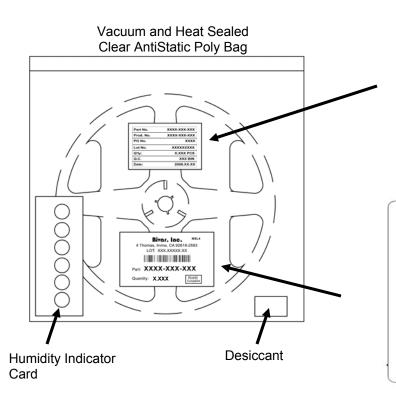


Outline Drawings Notes:

All dimensions are in inches [millimeters].
Standard tolerance unless otherwise noted: X.XXX ± 0.010"

X.X ± 0.01 X.X ± 0.1"

Packaging and Labeling Plan Note: 1 Reel / Bag



Part No.	XXXX-XXX-XXX
Prod. No.	XXXX-XXX-XXX
PO No.	XXXX
Lot No.	XXXXXXXXXX
Q'ty:	X.XXX PCS
Q.C.	XXX BIN
Date:	2008.XX.XX

Internal Quality Control

Bivar. Inc.	MSL4
4 Thomas, Irvine, CA 92618 LOT: XXX XXXXX XX	
Part: XXXX-XXX-X	XX
Quantity: X.XXX	RoHS Compliant

Bivar Standard Packaging Label

Bivar reserves the right to make changes at any time without notice.

X-ON Electronics

Largest Supplier of Electrical and Electronic Components

Click to view similar products for Standard LEDs - SMD category:

Click to view products by Bivar manufacturer:

Other Similar products are found below :

LTST-C19GD2WT LTST-N683GBEW LTW-170ZDC LTW-M140SZS40 598-8110-100F 598-8170-100F 598-8610-202F 67-22VRVGC/TR8 AAAF5060QBFSEEZGS HLMP-6305-L0011 ALMD-LB36-SV002 APT1608QGW 15-21UYC/S530-A3/TR8 EASV1803BA0 LG M67K-H1J2-24-0-2-R18-Z LS A676-P2S1-1 SML-512VWT86A SML-LX0606SISUGC/A SML-LXL1307SRC-TR SML-LXR851SIUPGUBC LT1ED53A FAT801-S AM27ZGC03 APB3025SGNC APFA3010SURKCGKQBDC APHK1608VGCA APT2012QGW CLX6D-FKB-CN1R1H1BB7D3D3 LTST-C250KGKT LTW-020ZDCG LTW-21TS5 LTW-220DS5 JANTXM19500/521-02 UYGT801-S 42-21UYC/S530-A3/TR8 LO T67F-V1AB-24-1 YGFR411-H SML-LX0402IC-TR CMDA20AYAA7D1S CMDA16AYDR7A1X 339-1SURSYGW/S530-A2 598-8040-100F 598-8070-100F 598-8140-100F 598-8610-200F EAPL3527GA5 67-11/BHC-M1N2B8Y/2A0 SML-LXL1209SYC/ATR EASV3020YGA0 EAST16086YA5