


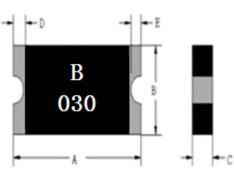
SMD1812-030C-30V

RoHS 🤝

atu	re				
•	Resettable over current and	over temperature protection	Low resistance		
•	Small size of 1812		 Fast time-to-trip 		
•	Small footprint		RoHS complaint		
plie	cation				
٠	Computer	 Industrial controls 	Multimedia		
٠	Battery	Automotive	Game machines		
٠	Mobile phones	Portable electronics	Telephony and broadband		
rt N	Numbering				
D 1	812 — C				



Product Dimensions in Millimeter



Part Number		Α	В		С		D		E	
Fait Number	Min	Max	Min	Max	Min	Max	Min	Max	Min	Max
SMD1812-030C-30V	4.37	4.73	3.07	3.41	0.50	1.10	0.30		0.25	

Electrical Characteristics

	I(A	A)	V _{max}	I _{max}	\mathbf{Pd}_{typ}	T _{trip}		R_{min}	R _{1max}
Part Number	25 ℃			-	-	25 ℃		25 ℃	
	Hold	Trip	(V)	(A)	(W)	Current(A)	Time(S)	(Ω)	(Ω)
SMD1812-030C-30V	0.30	0.60	30.0	40	0.8	8.0	0.10	0.250	3.00



Surface-Mount Device

SMD1812-030C-30V

RoHS 📚

 I_{H} =Hold current: maximum current at which the device will not trip at 25 °C still air reflow soldering of 260 °C for 20 sec. I_{T} =Trip current: minimum current at which the device will always trip at 25 °C still air reflow soldering of 260 °C for 20 sec. V_{max} =Maximum continuous voltage device can withstand without damage at rated current

I_{max}=Maximum fault current device can withstand without damage at rated voltage.

 T_{trip} =Maximum time to trip(s) at assigned current reflow soldering of 260 $^\circ$ C for 20 sec.

Pd_{typ}=Typical power dissipation: typical amount of power dissipated by the device when in state air environment.

R_{min}= Minimum resistance of device in initial (un-soldered) state.

 R_{1max} =Maximum resistance of device at 25 $^\circ$ C measured one hour after reflow soldering of 260 $^\circ$ C for 20 sec.

Value specified is determined by using the PWB with 0.030 *1.5oz copper traces.

Caution: Operation beyond the specified rating may result in damage and possible arcing and flame.

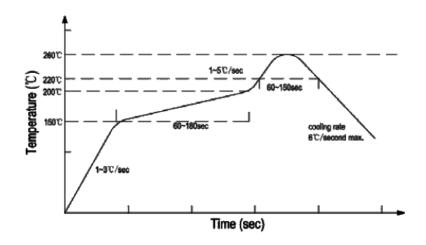
Environmental Specifications

Test	Test Conditions	Accept /Reject Criteria
Recommended storage conditions	40°C max, 70% R.H. max	No change
Passive aging:	85°C, 1000 hours	≤ R _{1max}
Moisture Resistance	85% RH,85℃,1000hrs	≤ R _{1max}
Thermal Shock	MIL-STD-202 Method 107G +85°C /-40°C 20 times	≤ R _{1max}
Vibration	MIL-STD-883C, Method 2007.1, Condition A	No change
Solvent Resistance	MIL-STD-202, Method 215	No change
Moisture Level Sensitivity	Level 1, J-STD-020C	No change

Thermal Derating [Hold Current (A) at Ambient Temperature (°C)]

Dert Number	Maximum Ambient Operating Temperature ($^\circ \! \mathbb{C}$)								
Part Number	-40	-20	0	25	40	50	60	70	85
SMD1812-030C-30V	0.44	0.39	0.35	0.30	0.26	0.23	0.21	0.18	0.15

Solder Reflow Recommendation



Reflow --curve



Surface-Mount Device

SMD1812-030C-30V

RoHS 🍉

Recommended reflow methods:IR,hot air oven ,nitrogen oven

Devices can be cleaned using standard industry methods and solvents.

NOTE:

If reflow temperatures exceed the recommended profile, devices may not meet the performance requirements.

Caution: Operation beyond the rated voltage or current may result in rupture electrical arcing or flame

Packaging Quantity and Marking

Device	Marking	Standard Quantity (pcs)
SMD1812-030C-30V	B 030	1500

NOTE:

BNstar Co.,Ltd. makes no representations or warranties with respect to the accuracy or completeness of the contents of this publication and reserves the right to make changes to specifications and product descriptions at any time without notice. The products described in this document are not designed, intended, authorized or warranted for use as components in systems intended for surgical implant into the body, or in other applications intended to support or sustain life, or where malfunction of

BNstar's product may result in direct physical harm, injury, or death to a person or severe property or environmental damage. BNstar Co.,Ltd., reserves the right to discontinue or make changes to its products at any time without notice.

Website: http://www.bnstar.net

For additional information, please contact your local Sales Representative.

©Copyright 2006, BNstar Co.,Ltd.

CAUTION:

Operation beyond the maximum ratings or improper use may result in device damage and possible electrical arcing and flame. The devices are intended for protection against occasional over-current or over temperature fault conditions and should not be used when repeated fault conditions or prolonged trip events are anticipated. Device performance can be impacted negatively if devices are handled in a manner inconsistent with recommended electronic, thermal, and mechanical procedures for electronic components.

Contact information

BNSTAR NEW MATERIALS CO., LTD. 130Meilong Road Shanghai, P.R.China Tel:86-021-64251576 Fax: 86-021-64250020 EMAIL: info@bnstar.net

Rev. letter		Date	
Design	Check	Audit	Approve

X-ON Electronics

Largest Supplier of Electrical and Electronic Components

Click to view similar products for Resettable Fuses - PPTC category:

Click to view products by BNstar manufacturer:

Other Similar products are found below :

 RF0077-000
 RF2534-000
 RF3256-000
 RF3281-000
 RF3301-000
 RF3344-000
 RF3382-000
 SMD125-2
 RF2171-000
 RF2531-000
 RF2873

 000
 RF3060-000
 TR600-150Q-B-0.5-0.130
 RXE090
 5E4795/04-1502
 TRF250-080T-B-1.0-0.125
 SMD100-2
 NIS5452MT1TXG

 NIS5431MT1TXG
 SMD250-2
 0ZCM0001FF2G
 0ZCM0003FF2G
 0ZCM0004FF2G
 BK60-017-DZ-E0.6
 F95456-000
 LVR100S
 RS30-090

 RS30-600
 RS30-700
 RS30-800
 RS30-900
 RS60RB-005
 RS60RB-010
 RS60RB-025
 RS60RB-050
 RS60RB-075
 RS60RB

 160
 SMD1206-300C-12V
 KRL1200050SBY
 SB250-145
 SB250-030
 SB250-200
 SB250-600
 SMD0805-005-24V
 SMD0805

 050-16V
 SMD1210-005-60V
 SMD0805-005
 R60-375
 SMD0805 SMD0805-005
 R60-375