

## **Features**

- Multiturn / Wirewound / Sealed
- <u>Listed on the QPL</u> for style <u>RT22</u> per MIL-R-27208 and <u>RTR22</u> per High-Rel MIL-R-39015
- Panel mount option available
- RoHS compliant\*

■ For trimmer applications/processing guidelines, <u>click here</u>

## 3250 - 1/2 "Square Trimpot® Trimming Potentiometer

#### **Electrical Characteristics**

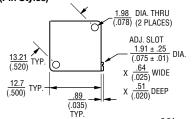
**Environmental Characteristics** Power Rating @ 85 °C ...... 1.0 watt Power Rating @ 150 °C .....0 watt Temperature Range ... -65 °C to +150 °C Temperature Coefficient ..... ±50 ppm/°C Seal Test ...... 85 °C Fluorinert† (pin styles only) Humidity ......MIL-STD-202 Method 106 (2 % ΔTR; 100 Megohms IR) Vibration ...... 30 G (1 %  $\Delta$ TR; 0.5 % + resolution  $\Delta$ VR) Shock ...... 100 G (1 %  $\Delta$ TR; 0.5 % + resolution  $\Delta$ VR) Load Life ......1,000 hours 1.0 watt @ 85 °C (2 % ΔTR; 500 ohms ENR) Rotational Life ......200 cycles (2 % ΔTR; 500 ohms ENR)

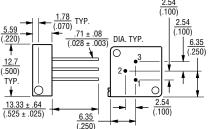
### **Physical Characteristics**

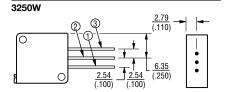
•
Torque
Mechanical StopsWiper idles
Terminals Solderable printed circuit pins
Flexible leads (7 strands of 30 AWG)
Weight 0.06 oz.
Machine Screw Mounting
Torque12 oz-in. max.
MarkingManufacturer's trademark,
resistance code, terminal numbers,
date code, manufacturer's model
number and style
Wiper 50 % (Actual TR) ±10 %
FlammabilityU.L. 94V-0
Standard Packaging
P&W Styles25 pcs. per tube
L Style25 pcs. per bag
Adjustment ToolH-90

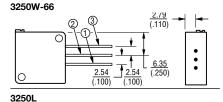
#### **Product Dimensions**

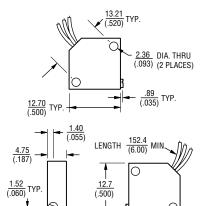
3250P Common Dimensions (Pin Styles)











# How To Order 3250 L - 1 - 103 M Model Style Standard or Modified Product Indicator -1 = Standard Product Resistance Code

Optional Suffix Letter -

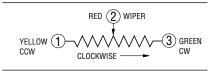
M = Panel Mount - Factory Installed (Only Available for L, W & X Terminal Styles)

Consult factory for other available options.

#### **Standard Resistance Table**

Resistance (Ohms)	Resistance Code	Nominal Resolution (Percent)
10	100	1.30
20	200	1.00
50	500	0.80
100	101	0.90
200	201	0.70
500	501	0.60
1,000	102	0.40
2,000	202	0.30
5,000	502	0.25
10,000	103	0.19
20,000	203	0.16
25,000	253	0.14
50,000	503	0.13

Popular values listed in boldface. Special resistances available.



DIMENSIONS:	(INCHES)
TOLERANCES: $\pm \frac{0.25}{(.010)}$	EXCEPT WHERE NOTED



WARNING Cancer and Reproductive Harm www.P65Warnings.ca.gov

REV. 08/19

\* RoHS Directive 2015/863, Mar. 31, 2015 and Annex "Trimpot" is a trademark of Bourns, Inc. †"Fluorinert" is a registered trademark of 3M Co. Specifications are subject to change without notice. Users should verify actual device performance in their specific applications. The products described herein and this document are subject to specific legal disclaimers as set forth on the last page of this document, and at <a href="https://www.bourne.org/dischipmers.

## **Legal Disclaimer Notice**

BOURNS

This legal disclaimer applies to purchasers and users of Bourns® products manufactured by or on behalf of Bourns, Inc. and its affiliates (collectively, "Bourns").

Unless otherwise expressly indicated in writing, Bourns® products and data sheets relating thereto are subject to change without notice. Users should check for and obtain the latest relevant information and verify that such information is current and complete before placing orders for Bourns® products.

The characteristics and parameters of a Bourns® product set forth in its data sheet are based on laboratory conditions, and statements regarding the suitability of products for certain types of applications are based on Bourns' knowledge of typical requirements in generic applications. The characteristics and parameters of a Bourns® product in a user application may vary from the data sheet characteristics and parameters due to (i) the combination of the Bourns® product with other components in the user's application, or (ii) the environment of the user application itself. The characteristics and parameters of a Bourns® product also can and do vary in different applications and actual performance may vary over time. Users should always verify the actual performance of the Bourns® product in their specific devices and applications, and make their own independent judgments regarding the amount of additional test margin to design into their device or application to compensate for differences between laboratory and real world conditions.

Unless Bourns has explicitly designated an individual Bourns® product as meeting the requirements of a particular industry standard (e.g., ISO/TS 16949) or a particular qualification (e.g., UL listed or recognized), Bourns is not responsible for any failure of an individual Bourns® product to meet the requirements of such industry standard or particular qualification. Users of Bourns® products are responsible for ensuring compliance with safety-related requirements and standards applicable to their devices or applications.

Bourns® products are not recommended, authorized or intended for use in nuclear, lifesaving, life-critical or life-sustaining applications, nor in any other applications where failure or malfunction may result in personal injury, death, or severe property or environmental damage. Unless expressly and specifically approved in writing by two authorized Bourns representatives on a case-by-case basis, use of any Bourns® products in such unauthorized applications might not be safe and thus is at the user's sole risk. Life-critical applications include devices identified by the U.S. Food and Drug Administration as Class III devices and generally equivalent classifications outside of the United States.

Bourns expressly identifies those Bourns® standard products that are suitable for use in automotive applications on such products' data sheets in the section entitled "Applications." Unless expressly and specifically approved in writing by two authorized Bourns representatives on a case-by-case basis, use of any other Bourns® standard products in an automotive application might not be safe and thus is not recommended, authorized or intended and is at the user's sole risk. If Bourns expressly identifies a sub-category of automotive application in the data sheet for its standard products (such as infotainment or lighting), such identification means that Bourns has reviewed its standard product and has determined that if such Bourns® standard product is considered for potential use in automotive applications, it should only be used in such sub-category of automotive applications. Any reference to Bourns® standard product in the data sheet as compliant with the AEC-Q standard or "automotive grade" does not by itself mean that Bourns has approved such product for use in an automotive application.

Bourns® standard products are not tested to comply with United States Federal Aviation Administration standards generally or any other generally equivalent governmental organization standard applicable to products designed or manufactured for use in aircraft or space applications. Bourns expressly identifies Bourns® standard products that are suitable for use in aircraft or space applications on such products' data sheets in the section entitled "Applications." Unless expressly and specifically approved in writing by two authorized Bourns representatives on a case-by-case basis, use of any other Bourns® standard product in an aircraft or space application might not be safe and thus is not recommended, authorized or intended and is at the user's sole risk.

The use and level of testing applicable to Bourns® custom products shall be negotiated on a case-by-case basis by Bourns and the user for which such Bourns® custom products are specially designed. Absent a written agreement between Bourns and the user regarding the use and level of such testing, the above provisions applicable to Bourns® standard products shall also apply to such Bourns® custom products.

Users shall not sell, transfer, export or re-export any Bourns® products or technology for use in activities which involve the design, development, production, use or stockpiling of nuclear, chemical or biological weapons or missiles, nor shall they use Bourns® products or technology in any facility which engages in activities relating to such devices. The foregoing restrictions apply to all uses and applications that violate national or international prohibitions, including embargos or international regulations. Further, Bourns® products and Bourns technology and technical data may not under any circumstance be exported or re-exported to countries subject to international sanctions or embargoes. Bourns® products may not, without prior authorization from Bourns and/or the U.S. Government, be resold, transferred, or re-exported to any party not eligible to receive U.S. commodities, software, and technical data.

To the maximum extent permitted by applicable law, Bourns disclaims (i) any and all liability for special, punitive, consequential, incidental or indirect damages or lost revenues or lost profits, and (ii) any and all implied warranties, including implied warranties of fitness for particular purpose, non-infringement and merchantability.

For your convenience, copies of this Legal Disclaimer Notice with German, Spanish, Japanese, Traditional Chinese and Simplified Chinese bilingual versions are available at:

Web Page: http://www.bourns.com/legal/disclaimers-terms-and-policies

PDF: http://www.bourns.com/docs/Legal/disclaimer.pdf

# **X-ON Electronics**

Largest Supplier of Electrical and Electronic Components

Click to view similar products for Trimmer Resistors - Through Hole category:

Click to view products by Bourns manufacturer:

Other Similar products are found below:

64W205 M63M103KB40 M63X104KB40 76PR500K 79PR5K PT15NV24-103A2020 CT6P-103 CB10MV473ME 4270W105K
56PR2MEG 82PR2KLFTB 62MR100 72XWR20K 9702-2SL-1 89PHR10K 78SR5K CT15NV15103M 78SBWR1K 343P10 PT15NH02104A2020-S VG039NSNXTB103 PTC15NH05-103A2020 PTC15NV02-104A2020 PTC15LV02-103A2020 PT15GV02-27402 RJ-5EW202
3292W-1-201M 3362F-1-205LF 3362X-1-272LF 3386H-EY5-202LF 3059Y-1-200LF 3386X-DF6-503LF 3260W-1-500 3329S-1-204LF
PT10MV10-203A2020-S PT15NV02-503A2020-E-S PTC10MV10-472A0505 PV36W103C01B00 CN-15.1-100K CN-15.1-22K CN-15.13K3 CN-15.2-10K CN-15.2-470R R0141-2-100K R0141-2-10K R0141-2-1K R0141-2-20K R0141-2-5K 1028F-500K R16148-1A-1-A22K