

Features

- Multiturn / Wirewound / Sealed
- Listed on the QPL for style RT22 per MIL-R-27208 and RTR22 per High-Rel MIL-R-39015
- Panel mount option available
- RoHS compliant*

For trimmer applications/processing guidelines, click here

3250 - 1/2 " Square Trimpot® Trimming Potentiometer

Electrical Characteristics

Standard Resistance Range
(see standard resistance table) Resistance Tolerance
Absolute Minimum Resistance
0.1 % or 1 ohm max.
(whichever is greater)
Noise100 ohms ENR max.
Resolution See Resistance Table
Insulation Resistance
1,000 megohms min.
Dielectric Strength Sea Level
Environmental Characteristics
Power Rating @ 85 °C 1.0 watt Power Rating @ 150 °C0 watt Temperature Range65 °C to +150 °C Temperature Coefficient ±50 ppm/°C Seal Test
HumidityMIL-STD-202 Method 106 (2 % ∆TR; 100 Megohms IR)
Vibration
$(1 \% \Delta TR; 0.5 \% + resolution \Delta VR)$
Shock 100 G
(1 % Δ TR: 0.5 % + resolution Δ VR)

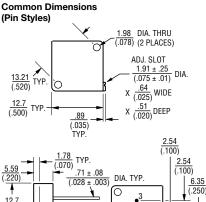
Power Rating @ 150 °C 0 watt
Temperature Range65 °C to +150 °C
Temperature Coefficient ±50 ppm/°C
Seal Test 85 °C Fluorinert [†]
(pin styles only)
Humidity MIL-STD-202 Method 106
(2 % ΔTR; 100 Megohms IR)
Vibration
(1 % Δ TR; 0.5 % + resolution Δ VR)
Shock 100 G
(1 % Δ TR; 0.5 % + resolution Δ VR)
Load Life
1,000 hours 1.0 watt @ 85 °C
(2 % ∆TR; 500 ohms ENR)
Rotational Life200 cycles
(2 % ΔTR; 500 ohms ENR)

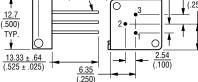
Physical Characteristics

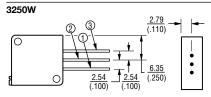
· · · , · · · · · · · · · · · · · · · · · · ·
Torque5.0 oz-in. max. Mechanical StopsWiper idles TerminalsSolderable printed circuit pins Flexible leads (7 strands of 30 AWG) Weight
Torque12 oz-in. max.
MarkingManufacturer's trademark,
resistance code, terminal numbers,
date code, manufacturer's model
number and style
Wiper 50 % (Actual TR) ±10 %
FlammabilityU.L. 94V-0
Standard Packaging
P&W Styles25 pcs. per tube L Style25 pcs. per bag Adjustment Tool
,

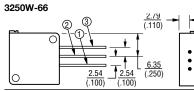
Product Dimensions

3250P

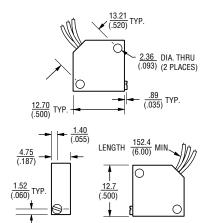








3250L



How To Order

	3250	Ļ - 1	- 10)3	M
Model					
Style					
Standard or Modified Product Indicator -1 = Standard Product	uct				
Resistance Code					
Optional Suffix Letter					

M = Panel Mount - Factory Installed (Only Available for L, W & X Terminal Styles)

Consult factory for other available options.

Standard Resistance Table

Resistance (Ohms)	Resistance Code	Nominal Resolution (Percent)
10	100	1.30
20	200	1.00
50	500	0.80
100	101	0.90
200	201	0.70
500	501	0.60
1,000	102	0.40
2,000	202	0.30
5,000	502	0.25
10,000	103	0.19
20,000	203	0.16
25,000	253	0.14
50,000	503	0.13

Popular values listed in boldface. Special resistances available.

DIMENSIONS:	MM (INCHES)
TOLERANCES: $\pm \frac{0.25}{(.010)}$	EXCEPT WHERE NOTED



REV. 08/19

RoHS Directive 2015/863, Mar. 31, 2015 and Annex "Trimpot" is a trademark of Bourns, Inc. +"Fluorinert" is a registered trademark of 3M Co. Specifications are subject to change without notice. Users should verify actual device performance in their specific applications. The products described herein and this document are subject to specific legal disclaimers as set forth on the last page of this document, and at www. bourns.com/docs/leg aimer.pdf

Legal Disclaimer Notice

This legal disclaimer applies to purchasers and users of Bourns[®] products manufactured by or on behalf of Bourns, Inc. and its affiliates (collectively, "Bourns").

Unless otherwise expressly indicated in writing, Bourns[®] products and data sheets relating thereto are subject to change without notice. Users should check for and obtain the latest relevant information and verify that such information is current and complete before placing orders for Bourns[®] products.

The characteristics and parameters of a Bourns[®] product set forth in its data sheet are based on laboratory conditions, and statements regarding the suitability of products for certain types of applications are based on Bourns' knowledge of typical requirements in generic applications. The characteristics and parameters of a Bourns[®] product in a user application may vary from the data sheet characteristics and parameters due to (i) the combination of the Bourns[®] product with other components in the user's application, or (ii) the environment of the user application itself. The characteristics and parameters of a Bourns[®] product always verify the actual performance of the Bourns[®] product in their specific devices and applications, and make their own independent judgments regarding the amount of additional test margin to design into their device or application to compensate for differences between laboratory and real world conditions.

Unless Bourns has explicitly designated an individual Bourns[®] product as meeting the requirements of a particular industry standard (e.g., ISO/TS 16949) or a particular qualification (e.g., UL listed or recognized), Bourns is not responsible for any failure of an individual Bourns[®] product to meet the requirements of such industry standard or particular qualification. Users of Bourns[®] products are responsible for ensuring compliance with safety-related requirements and standards applicable to their devices or applications.

Bourns[®] products are not recommended, authorized or intended for use in nuclear, lifesaving, life-critical or life-sustaining applications, nor in any other applications where failure or malfunction may result in personal injury, death, or severe property or environmental damage. Unless expressly and specifically approved in writing by two authorized Bourns representatives on a case-by-case basis, use of any Bourns[®] products in such unauthorized applications might not be safe and thus is at the user's sole risk. Life-critical applications include devices identified by the U.S. Food and Drug Administration as Class III devices and generally equivalent classifications outside of the United States.

Bourns expressly identifies those Bourns[®] standard products that are suitable for use in automotive applications on such products' data sheets in the section entitled "Applications." Unless expressly and specifically approved in writing by two authorized Bourns representatives on a case-by-case basis, use of any other Bourns[®] standard products in an automotive application might not be safe and thus is not recommended, authorized or intended and is at the user's sole risk. If Bourns expressly identifies a sub-category of automotive application in the data sheet for its standard products (such as infotainment or lighting), such identification means that Bourns has reviewed its standard product and has determined that if such Bourns[®] standard product is considered for potential use in automotive applications, it should only be used in such sub-category of automotive applications. Any reference to Bourns[®] standard product in the data sheet as compliant with the AEC-Q standard or "automotive grade" does not by itself mean that Bourns has approved such product for use in an automotive application.

Bourns[®] standard products are not tested to comply with United States Federal Aviation Administration standards generally or any other generally equivalent governmental organization standard applicable to products designed or manufactured for use in aircraft or space applications. Bourns expressly identifies Bourns[®] standard products that are suitable for use in aircraft or space applications on such products' data sheets in the section entitled "Applications." Unless expressly and specifically approved in writing by two authorized Bourns representatives on a case-by-case basis, use of any other Bourns[®] standard product in an aircraft or space application might not be safe and thus is not recommended, authorized or intended and is at the user's sole risk.

The use and level of testing applicable to Bourns[®] custom products shall be negotiated on a case-by-case basis by Bourns and the user for which such Bourns[®] custom products are specially designed. Absent a written agreement between Bourns and the user regarding the use and level of such testing, the above provisions applicable to Bourns[®] standard products shall also apply to such Bourns[®] custom products.

Users shall not sell, transfer, export or re-export any Bourns[®] products or technology for use in activities which involve the design, development, production, use or stockpiling of nuclear, chemical or biological weapons or missiles, nor shall they use Bourns[®] products or technology in any facility which engages in activities relating to such devices. The foregoing restrictions apply to all uses and applications that violate national or international prohibitions, including embargos or international regulations. Further, Bourns[®] products and Bourns technology and technical data may not under any circumstance be exported or re-exported to countries subject to international sanctions or embargoes. Bourns[®] products may not, without prior authorization from Bourns and/or the U.S. Government, be resold, transferred, or re-exported to any party not eligible to receive U.S. commodities, software, and technical data.

To the maximum extent permitted by applicable law, Bourns disclaims (i) any and all liability for special, punitive, consequential, incidental or indirect damages or lost revenues or lost profits, and (ii) any and all implied warranties, including implied warranties of fitness for particular purpose, non-infringement and merchantability.

For your convenience, copies of this Legal Disclaimer Notice with German, Spanish, Japanese, Traditional Chinese and Simplified Chinese bilingual versions are available at:

Web Page: http://www.bourns.com/legal/disclaimers-terms-and-policies PDF: http://www.bourns.com/docs/Legal/disclaimer.pdf

X-ON Electronics

Largest Supplier of Electrical and Electronic Components

Click to view similar products for Trimmer Resistors - Through Hole category:

Click to view products by Bourns manufacturer:

Other Similar products are found below :

56PR250K
M63M102KB30T607
M63M103KB40
M63M501KB40
M63P102KB30T607
M63P105KB30T607
M63P202KB40

M63P203KB30T607
M63P203KB40
M63P205KB30T607
M63P501KB40
M63P502KB40
M63S102KB40
M63S103KB40
M63X101KB40

M63X103KB40
M63X104KB40
M63X501KB40
M63X503KB40
M70Y102KB25
76PR500K
79PR5K
P8PY103KB25
CT6P-103

M63M102KB40
M63M104KB40
M63M502KB40
M63P102KB40
M63P103KB30T640
M63P103KB40
M63P104KB30T607

M63P104KB40
M63P504KB40
M63S203KB40
M63S502KB40
M63X105KB40
M63X502KB40
M63S502KB40
M63X105KB40
M63X502KB40
M63X502KB40
M63X105KB40
M63X502KB40
M63X502KB40
M63X105KB40
M63X502KB40
M63X105KB40
M63X502KB40
M63X502KB40
M63X105KB40
M63X502KB40
M63X502K