

Electrical Characteristics (@ 25 °C)

### **Features**

- Non-contacting magnetic technology
- Highly resistant to vibration/shock
- Highly resistant to fluid/dust ingress
- Programmable at factory for zero position
- Robust design for industrial applications
- Highly repeatable

- Dual ball bearing
- RoHS compliant\*

# **AMS22U Non-Contacting Analog Rotary Position Sensor**

Electrical Characteristics <sup>1</sup> (@	25 °C)
VDD Supply Voltage	5 V ± 10 %
Supply Current 2	
For Low Speed Processing (Code	L) 10 mA max.
For High Speed Processing (Code	e H) 20 mA max.
Output Signal (Single)	Analog
	±0.5 %
	(±0.3 % available on request)
	0.2 % VDD max.
	340 °
	1 to 99 % VDD ±1 %
	12 bit @ 360 °
	10K ohms to $\infty$
	+20 VDC
Reverse Voltage Protection	10 VDC
<b>Environmental Characteristics</b>	S
Operating Temperature	40 ° to +125 °C
	MIL-STD-202, Method 106
Insulation Resistance @ 500 VAC	500 MΩ min.
Rotational Life (Shaft Revolutions)	100 million
Vibration	15 G
	50 G
	IP50
ESD Safe	2 kV max.
Mechanical Characteristics (@	<sup>25 °C)</sup>
Mechanical Angle	
Shaft/RPM	1000 RPM max.
Torque (Starting & Running)	1.06 N-cm. (1.5 oz-in.) max.
	Stainless steel
Terminals	Brass / 100 % matte tin over Ni Strike (e3)
	Dual ball bearing
Soldering Condition	
Manual Soldering	96.5Sn/3.0Ag/0.5Cu solid wire or no-clean
	rosin cored wire; 370 °C (700 °F) max. for 3 seconds
Wave Soldering	

<sup>&</sup>lt;sup>1</sup>At room ambient: +25 °C nominal and 50 % relative humidity nominal, except as noted.

# Rotational Life vs. Side Load | Solution | Control | Co

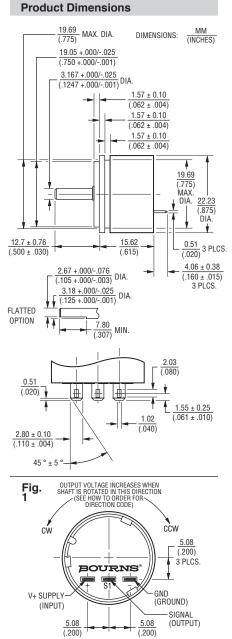
\*RoHS Directive 2015/863, Mar 31, 2015 and Annex. Specifications are subject to change without notice.

260 °C (500 °F) max. for 5 seconds

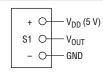
.....Not recommended

Users should verify actual device performance in their specific applications.

The products described herein and this document are subject to specific legal disclaimers as set forth on the last page of this document, and at <a href="https://www.bourns.com/docs/legal/disclaimer.pdf">www.bourns.com/docs/legal/disclaimer.pdf</a>.









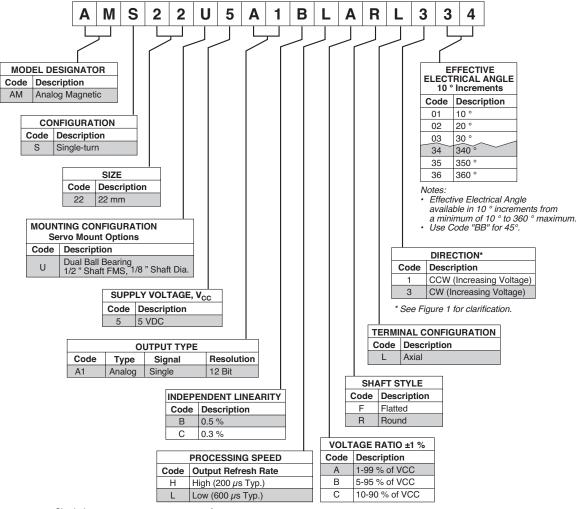
 $<sup>^{2}\ \</sup>mbox{See}$  "Processing Speed" in How to Order selection guide.

<sup>&</sup>lt;sup>3</sup> Other Effective Electrical Angles available. See How to Order selection guide.

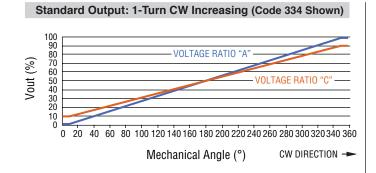
# **AMS22U Non-Contacting Analog Rotary Position Sensor**

## **BOURNS**®

### **How To Order**



Shaded areas represent most common features.



R	esc	olut	tion

EEA	Resolution		EEA	Resolution	
10	114		130	1479	
20	228		140	1593	
30	341		150	1707	
40	455		160	1820	
45	512		170	1934	
50	569		180	2048	
60	683		190	2162	
70	796		200	2276	
80	910		210	2389	
90	1024		220	2503	
100	1138		230	2617	
110	1252		240	2731	

250

2844

EEA	Resolution
260	2958
270	3072
280	3186
290	3300
300	3413
310	3527
320	3641
330	3755
340	3868
350	3982
360	4096

REV. 06/20

Specifications are subject to change without notice.

Users should verify actual device performance in their specific applications.

120

1365

## **Legal Disclaimer Notice**



This legal disclaimer applies to purchasers and users of Bourns® products manufactured by or on behalf of Bourns, Inc. and its affiliates (collectively, "Bourns").

Unless otherwise expressly indicated in writing, Bourns® products and data sheets relating thereto are subject to change without notice. Users should check for and obtain the latest relevant information and verify that such information is current and complete before placing orders for Bourns® products.

The characteristics and parameters of a Bourns® product set forth in its data sheet are based on laboratory conditions, and statements regarding the suitability of products for certain types of applications are based on Bourns' knowledge of typical requirements in generic applications. The characteristics and parameters of a Bourns® product in a user application may vary from the data sheet characteristics and parameters due to (i) the combination of the Bourns® product with other components in the user's application, or (ii) the environment of the user application itself. The characteristics and parameters of a Bourns® product also can and do vary in different applications and actual performance may vary over time. Users should always verify the actual performance of the Bourns® product in their specific devices and applications, and make their own independent judgments regarding the amount of additional test margin to design into their device or application to compensate for differences between laboratory and real world conditions.

Unless Bourns has explicitly designated an individual Bourns® product as meeting the requirements of a particular industry standard (e.g., ISO/TS 16949) or a particular qualification (e.g., UL listed or recognized), Bourns is not responsible for any failure of an individual Bourns® product to meet the requirements of such industry standard or particular qualification. Users of Bourns® products are responsible for ensuring compliance with safety-related requirements and standards applicable to their devices or applications.

Bourns® products are not recommended, authorized or intended for use in nuclear, lifesaving, life-critical or life-sustaining applications, nor in any other applications where failure or malfunction may result in personal injury, death, or severe property or environmental damage. Unless expressly and specifically approved in writing by two authorized Bourns representatives on a case-by-case basis, use of any Bourns® products in such unauthorized applications might not be safe and thus is at the user's sole risk. Life-critical applications include devices identified by the U.S. Food and Drug Administration as Class III devices and generally equivalent classifications outside of the United States.

Bourns expressly identifies those Bourns® standard products that are suitable for use in automotive applications on such products' data sheets in the section entitled "Applications." Unless expressly and specifically approved in writing by two authorized Bourns representatives on a case-by-case basis, use of any other Bourns® standard products in an automotive application might not be safe and thus is not recommended, authorized or intended and is at the user's sole risk. If Bourns expressly identifies a sub-category of automotive application in the data sheet for its standard products (such as infotainment or lighting), such identification means that Bourns has reviewed its standard product and has determined that if such Bourns® standard product is considered for potential use in automotive applications, it should only be used in such sub-category of automotive applications. Any reference to Bourns® standard product in the data sheet as compliant with the AEC-Q standard or "automotive grade" does not by itself mean that Bourns has approved such product for use in an automotive application.

Bourns® standard products are not tested to comply with United States Federal Aviation Administration standards generally or any other generally equivalent governmental organization standard applicable to products designed or manufactured for use in aircraft or space applications. Bourns expressly identifies Bourns® standard products that are suitable for use in aircraft or space applications on such products' data sheets in the section entitled "Applications." Unless expressly and specifically approved in writing by two authorized Bourns representatives on a case-by-case basis, use of any other Bourns® standard product in an aircraft or space application might not be safe and thus is not recommended, authorized or intended and is at the user's sole risk.

The use and level of testing applicable to Bourns® custom products shall be negotiated on a case-by-case basis by Bourns and the user for which such Bourns® custom products are specially designed. Absent a written agreement between Bourns and the user regarding the use and level of such testing, the above provisions applicable to Bourns® standard products shall also apply to such Bourns® custom products.

Users shall not sell, transfer, export or re-export any Bourns® products or technology for use in activities which involve the design, development, production, use or stockpiling of nuclear, chemical or biological weapons or missiles, nor shall they use Bourns® products or technology in any facility which engages in activities relating to such devices. The foregoing restrictions apply to all uses and applications that violate national or international prohibitions, including embargos or international regulations. Further, Bourns® products and Bourns technology and technical data may not under any circumstance be exported or re-exported to countries subject to international sanctions or embargoes. Bourns® products may not, without prior authorization from Bourns and/or the U.S. Government, be resold, transferred, or re-exported to any party not eligible to receive U.S. commodities, software, and technical data.

To the maximum extent permitted by applicable law, Bourns disclaims (i) any and all liability for special, punitive, consequential, incidental or indirect damages or lost revenues or lost profits, and (ii) any and all implied warranties, including implied warranties of fitness for particular purpose, non-infringement and merchantability.

For your convenience, copies of this Legal Disclaimer Notice with German, Spanish, Japanese, Traditional Chinese and Simplified Chinese bilingual versions are available at:

Web Page: http://www.bourns.com/legal/disclaimers-terms-and-policies

PDF: http://www.bourns.com/docs/Legal/disclaimer.pdf

# **X-ON Electronics**

Largest Supplier of Electrical and Electronic Components

Click to view similar products for Industrial Motion & Position Sensors category:

Click to view products by Bourns manufacturer:

Other Similar products are found below:

595002M9474 01071901 D02318603 70U1N048S104U FE-41164 G8652 G8744 GA1T040F103UA GA1T100F502UA-A
GA2E056P102UA GA2G140F252UA-A GA2T044S103UA-B GPS8627 GS2T032F253BA GS4P048F503UC GS4T040F503UC GS8367B
GS8819 9811405 JA3G032P501UA-A KJ5-M18MB60-AZS 27M226 9810825 9870706 F07008036 SPSN048P202U F65118112
GA2G042F103UA GA2M028S102MC GA2M028S502RA GA2T056F502UA GH8810 25M921 GS8368B CM47070 CR121250 31M573
380000M8643 385500M9303 388037M6962 388281M9646 388517025480039 388580038670069 388818078120022 388860073800031
388C11M9548 388C24160090003 389504075810001 389767001230861 389A85084750001