

# POWrTherm™ BN-LG13Y Series Features

- Power NTC thermistor for Inrush Current Limiting (ICL)
- 13 mm disc diameter with wide resistance range
- Highly stable electrical characteristics
- Flame retardant coating material meets UL 94V-0 requirements
- RoHS\* compliant and halogen free\*\*
- Agency recognition: c 🕄 us



# **BN-LG13Y Series – Power NTC Thermistors for ICL**

#### **Electrical Characteristics**

Model	Resistance @ 25 °C (Ω)	Resistance Tolerance <sup>1</sup>	I <sub>max</sub> (A)	R <sub>Imax</sub> @ 25 °C (Ω)	Max. Load Capacitance @ 240 VAC (µF)	P <sub>max</sub> Typical (W)	Dissipation Factor Typical δ (mW/°C)	Thermal Time Constant Typical (sec.)	Operating Temperature Range (°C)
BN-LG13Y1R0Mx	1.0	±20 %	7.0	0.042		3.2	3.2 Approx. 18	Approx. 60	-40 to +200
BN-LG13Y1R3Mx	1.3	±20 %	7.0	0.055					
BN-LG13Y2R0Mx	2.0	±20 %	5.0	0.141					
BN-LG13Y2R5Mx	2.5	±20 %	6.0	0.101					
BN-LG13Y3R0Mx	3.0	±20 %	6.0	0.104					
BN-LG13Y4R0Mx	4.0	±20 %	5.0	0.124	330				
BN-LG13Y4R7Mx	4.7	±20 %	5.0	0.146	330				
BN-LG13Y5R0Mx	5.0	±20 %	5.0	0.115					
BN-LG13Y6R0Mx	6.0	±20 %	5.0	0.138					
BN-LG13Y7R0Mx	7.0	±20 %	4.0	0.174	560 470				
BN-LG13Y8R0Mx	8.0	±20 %	4.0	0.199					
BN-LG13Y100Mx	10.0	±20 %	5.0	0.129					
BN-LG13Y120Mx	12.0	±20 %	4.0	0.302					
BN-LG13Y150Mx	15.0	±20 %	3.0	0.317					
BN-LG13Y160Mx	16.0	±20 %	3.0	0.338					
BN-LG13Y180Mx	18.0	±20 %	3.0	0.360					
BN-LG13Y200Mx	20.0	±20 %	2.8	0.400					
BN-LG13Y250Mx	25.0	±20 %	2.0	0.763	F60				
BN-LG13Y500Mx	50.0	±20 %	2.0	0.636	560				

#### Notes:

# **BOURNS**®

Asia-Pacific: Tel: +886-2 2562-4117 • Email: asiacus@bourns.com

EMEA: Tel: +36 88 885 877 • Email: eurocus@bourns.com

The Americas: Tel: +1-951 781-5500 • Email: americus@bourns.com

www.bourns.com



WARNING Cancer and Reproductive Harm www.P65Warnings.ca.gov

\*RoHS Directive 2015/863, Mar 31, 2015 and Annex.

"POWrTherm" is a trademark of Bourns, Inc.

Specifications are subject to change without notice.

Users should verify actual device performance in their specific applications.

The products described herein and this document are subject to specific legal disclaimers as set forth on the last page of this document, and at <a href="https://www.bourns.com/docs/legal/disclaimer.pdf">www.bourns.com/docs/legal/disclaimer.pdf</a>.

## **Additional Information**

Click these links for more information:

PRODUCT TECHNICAL INVENTORY SAMPLES











2.01011

**Agency Recognition** 

File number: E307915
File number: R50571116
(Test for EN 60539-1:2016)

## **Environmental Characteristics**

Storage Conditions

otorago corrantiono	
Temperature	+15 °C to +40 °C
Humidity	
Moistura Sansitivity I ava	1 1

<sup>&</sup>quot;x" denotes lead type. "Y" = Kinked, "S" = Straight.

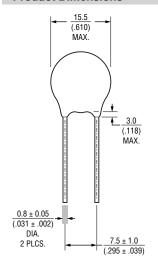
<sup>&</sup>lt;sup>1</sup> ±15 % resistance tolerance is available upon request.

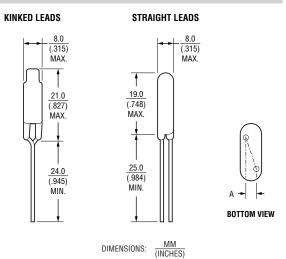
<sup>\*\*</sup>Bourns considers a product to be "halogen free" if (a) the Bromine (Br) content is 900 ppm or less; (b) the Chlorine (Cl) content is 900 ppm or less; and (c) the total Bromine (Br) and Chlorine (Cl) content is 1500 ppm or less.

# **BN-LG13Y Series – Power NTC Thermistors for ICL**

# **BOURNS**®

## **Product Dimensions**



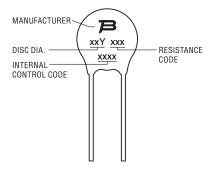


R <sub>25</sub> Ω	A dim.
1.0	$\frac{1.7 \pm 0.8}{(.067 \pm .031)}$
1.3	
2.0	
2.5	1.9 ± 0.8
3.0	(.075 ± .031)
4.0	
4.7	

R <sub>25</sub> Ω	A dim.
5.0	$2.0 \pm 0.8$
6.0	(.079 ± .031)
7.0	
8.0	$2.2 \pm 0.8$
10	(.087 ± .031)
12	
15	$\frac{2.6 \pm 0.8}{(.102 \pm .031)}$

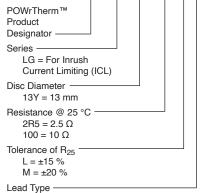
R <sub>25</sub> Ω	A dim.		
16	$\frac{2.6 \pm 0.8}{(.102 \pm .031)}$		
18	$\frac{2.9 \pm 0.8}{(.114 \pm .031)}$		
20	$\frac{2.7 \pm 0.8}{(.106 \pm .031)}$		
25	$\frac{3.1 \pm 0.8}{(.122 \pm .031)}$		
50	$\frac{2.9 \pm 0.8}{(.114 \pm .031)}$		

# **Typical Part Marking**



#### **How to Order**

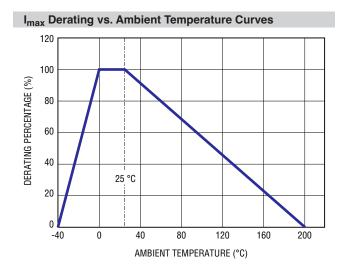
#### BN - LG 13Y 2R5 M Y B



Y = Kinked S = Straight

Packaging Type — B = Bulk R = Tape & Reel M = Ammo Pack

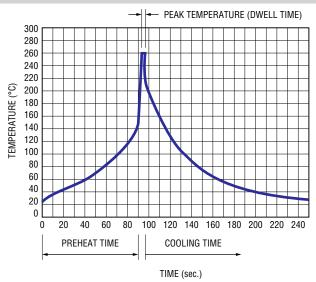
# BN-LG13Y Series – Power NTC Thermistors for ICL



# **Standard Packaging Quantities**

	Packaging Type				
Resistance R <sub>25</sub>	Bulk pcs./box	Tape & Reel pcs./reel	Ammo Pack pcs./box		
1R0 ~ 1R3	2,000				
2R0 ~ 4R7	1,500	750			
5R0	2,000	750			
6R0 ~ 8R0			500		
100 ~ 160	1.500	500			
180 ~ 250	1,500	750			
500		500			

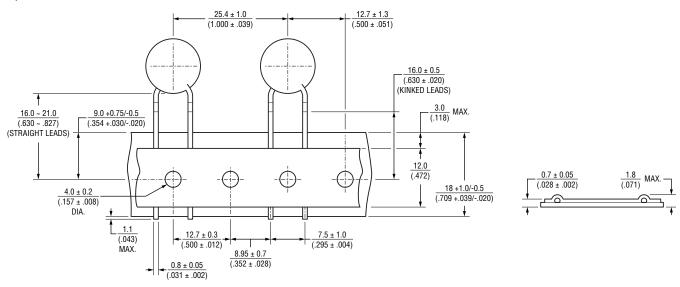
### **Solder Reflow Recommendations**

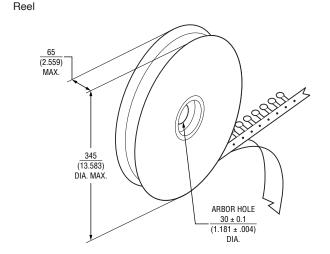


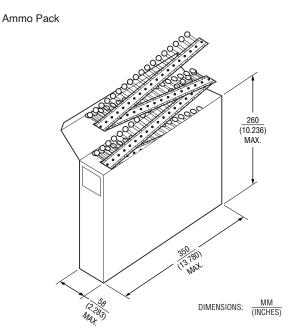
Profile Feature	Pb-Free Assembly
Preheat	_
Temperature Max. (T <sub>smax</sub> )	150 °C
Time (t <sub>s</sub> ) from (T <sub>smin</sub> to T <sub>smax</sub> )	60~90 seconds
Solder Pot Temperature	260 °C max.
Solder Dwell Time	2-3 seconds

# **Packaging Specifications**

Tape







# **Legal Disclaimer Notice**



This legal disclaimer applies to purchasers and users of Bourns® products manufactured by or on behalf of Bourns, Inc. and its affiliates (collectively, "Bourns").

Unless otherwise expressly indicated in writing, Bourns® products and data sheets relating thereto are subject to change without notice. Users should check for and obtain the latest relevant information and verify that such information is current and complete before placing orders for Bourns® products.

The characteristics and parameters of a Bourns® product set forth in its data sheet are based on laboratory conditions, and statements regarding the suitability of products for certain types of applications are based on Bourns' knowledge of typical requirements in generic applications. The characteristics and parameters of a Bourns® product in a user application may vary from the data sheet characteristics and parameters due to (i) the combination of the Bourns® product with other components in the user's application, or (ii) the environment of the user application itself. The characteristics and parameters of a Bourns® product also can and do vary in different applications and actual performance may vary over time. Users should always verify the actual performance of the Bourns® product in their specific devices and applications, and make their own independent judgments regarding the amount of additional test margin to design into their device or application to compensate for differences between laboratory and real world conditions.

Unless Bourns has explicitly designated an individual Bourns® product as meeting the requirements of a particular industry standard (e.g., ISO/TS 16949) or a particular qualification (e.g., UL listed or recognized), Bourns is not responsible for any failure of an individual Bourns® product to meet the requirements of such industry standard or particular qualification. Users of Bourns® products are responsible for ensuring compliance with safety-related requirements and standards applicable to their devices or applications.

Bourns® products are not recommended, authorized or intended for use in nuclear, lifesaving, life-critical or life-sustaining applications, nor in any other applications where failure or malfunction may result in personal injury, death, or severe property or environmental damage. Unless expressly and specifically approved in writing by two authorized Bourns representatives on a case-by-case basis, use of any Bourns® products in such unauthorized applications might not be safe and thus is at the user's sole risk. Life-critical applications include devices identified by the U.S. Food and Drug Administration as Class III devices and generally equivalent classifications outside of the United States.

Bourns expressly identifies those Bourns® standard products that are suitable for use in automotive applications on such products' data sheets in the section entitled "Applications." Unless expressly and specifically approved in writing by two authorized Bourns representatives on a case-by-case basis, use of any other Bourns® standard products in an automotive application might not be safe and thus is not recommended, authorized or intended and is at the user's sole risk. If Bourns expressly identifies a sub-category of automotive application in the data sheet for its standard products (such as infotainment or lighting), such identification means that Bourns has reviewed its standard product and has determined that if such Bourns® standard product is considered for potential use in automotive applications, it should only be used in such sub-category of automotive applications. Any reference to Bourns® standard product in the data sheet as compliant with the AEC-Q standard or "automotive grade" does not by itself mean that Bourns has approved such product for use in an automotive application.

Bourns® standard products are not tested to comply with United States Federal Aviation Administration standards generally or any other generally equivalent governmental organization standard applicable to products designed or manufactured for use in aircraft or space applications. Bourns expressly identifies Bourns® standard products that are suitable for use in aircraft or space applications on such products' data sheets in the section entitled "Applications." Unless expressly and specifically approved in writing by two authorized Bourns representatives on a case-by-case basis, use of any other Bourns® standard product in an aircraft or space application might not be safe and thus is not recommended, authorized or intended and is at the user's sole risk.

The use and level of testing applicable to Bourns® custom products shall be negotiated on a case-by-case basis by Bourns and the user for which such Bourns® custom products are specially designed. Absent a written agreement between Bourns and the user regarding the use and level of such testing, the above provisions applicable to Bourns® standard products shall also apply to such Bourns® custom products.

Users shall not sell, transfer, export or re-export any Bourns® products or technology for use in activities which involve the design, development, production, use or stockpiling of nuclear, chemical or biological weapons or missiles, nor shall they use Bourns® products or technology in any facility which engages in activities relating to such devices. The foregoing restrictions apply to all uses and applications that violate national or international prohibitions, including embargos or international regulations. Further, Bourns® products and Bourns technology and technical data may not under any circumstance be exported or re-exported to countries subject to international sanctions or embargoes. Bourns® products may not, without prior authorization from Bourns and/or the U.S. Government, be resold, transferred, or re-exported to any party not eligible to receive U.S. commodities, software, and technical data.

To the maximum extent permitted by applicable law, Bourns disclaims (i) any and all liability for special, punitive, consequential, incidental or indirect damages or lost revenues or lost profits, and (ii) any and all implied warranties, including implied warranties of fitness for particular purpose, non-infringement and merchantability.

For your convenience, copies of this Legal Disclaimer Notice with German, Spanish, Japanese, Traditional Chinese and Simplified Chinese bilingual versions are available at:

Web Page: http://www.bourns.com/legal/disclaimers-terms-and-policies

PDF: http://www.bourns.com/docs/Legal/disclaimer.pdf

# **X-ON Electronics**

Largest Supplier of Electrical and Electronic Components

Click to view similar products for NTC (Negative Temperature Coefficient) Thermistors category:

Click to view products by Bourns manufacturer:

Other Similar products are found below:

118-253FAJ-P01 121-202EAC-P01 123-802EAJ-P01 128-105NDP-Q02 B57234S330M NTCLE410E3103F 199-303KAF-A02 30054-4
M09N038F B57401V2103H062 500-52AA04-101 526-31AA19-104 526-31AN12-202 103AT-5-1P-FT 10K3A542I 111-802EAJ-901 112103FAG-H02 112-104KAG-B01 111-182CAG-H01 112-103FAF-H01 112-104KBF-F01 526-31AA79-102 B57621C5472J62 44015RC
194303KEVA01 B57359V2224J260 50070974-003-01 B57621C5472K062 135-105QAF-J02 B57230V2103H260 NTCS0603E3333FHT
118-802EAJ-P01 121-103FAC-Q02 144-101FAG-001 521-53AW02-104 GA10K3D232 CL109R4120 GA100K6D234 USUR1000-502G-06
GA10K3MR1I USUR1000-203G-06 NTCS0603E3333HHT GA1K7CG3 NXFT15WB473FEAB030 GA10K3A542I NTCLE213E3103JHT1
A1504AS26P2A PANR103338-490 NTCALUG02A502FA 01C3001SFC3