

Features

- 3/4 "Rectangular / Multiturn / Cermet / Industrial / Sealed
- Low PC board profile only 1/4 "high
- Panel mount option available
- Transparent housing available, can be set visually without hook-up and instrumentation ("P" style only)

RoHS compliant* version available

■ For trimmer applications/processing guidelines, click here

3006 - Trimpot[®] Trimming Potentiometer

(.130) 5.08

> 3 30 (.130) 5.08

1.40 3∮

 $\frac{7.62}{(.300)}$

.64

(.200)

 $\frac{1.40}{(.055)}$

Electrical Characteristics

Standard Resistance Range		
10 to 5 megohms		
(see standard resistance table)		
Resistance Tolerance±10 % std.		
(tighter tolerance available)		
Absolute Minimum Resistance		
1.0 % or 2 ohms max.		
(whichever is greater)		
Contact Resistance Variation		
1.0 % or 1 ohm max.		
(whichever is greater)		
Adjustability		
voitage ±0.01 %		
Voltage ±0.01 % Resistance ±0.05 %		
Resistance±0.05 %		
Resistance ±0.05 % Resolution Infinite		
Resistance		

Environmental Characteristics

Power Rating (400 volts max.)
70 °C0.75 watt
125 °C0 watt
Temperature Range55 °C to +125 °C
Temperature Coefficient ±100 ppm/°C
Seal Test
Humidity MIL-STD-202 Method 103
96 hours
(3 % ΔTR, 20 Megohms IR)
Vibration 20 G (2 % Δ TR; 2 % Δ VR)
Shock 50 G (2 % ΔTR; 2 % ΔVR)
Load Life1,000 hours 0.75 watt 70 °C
(4 % ΔTR)
Rotational Life200 cycles
(3 % ∆TR; 1 % or 1 ohm,
whichever is greater, CRV)

Physical Characteristics

Torque5.0 oz-in. max.
Mechanical StopsWiper idles
TerminalsSolderable pins
Weight 0.04 oz.
Marking Manufacturer's
trademark, resistance code,
terminal numbers, date code,
manufacturer's model number
and style
Wiper 50 % (Actual TR) ±10 %
FlammabilityU.L. 94V-0
Packaging

Standard25 pcs. per tube 3006W w/Panel Mount

.....72 pcs. per box Adjustment Tool......H-90



WARNING Cancer and **Reproductive Harm** www.P65Warnings.ca.gov

Product Dimensions

Common Dimensions

3006P

3006W

3006Y

 $\frac{12.70}{(.500)}$

(100

(.200)12.70 (500

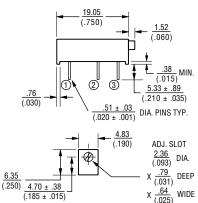
2.54

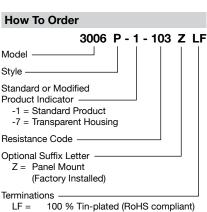
(.100)

17.78

(.700)

Ø





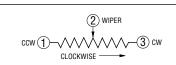
Blank = 90 % Tin / 10 % Lead-plated (Standard)

Consult factory for other available options.

Standard Resistance Table

Resistance (Ohms)	Resistance Code
10	100
20	200
50	500
100	101
200	201
500	501
1,000	102
2,000	202
5,000	502
10,000	103
20,000	203
25,000	253
50,000	503
100,000	104
200,000	204
250,000	254
500,000	504
1,000,000	105
2,000,000	205

Popular distribution values listed in boldface. Special resistances available.



MM DIMENSIONS: (INCHES) 0.25 EXCEPT WHERE NOTED TOLERANCES: ± (.010)

REV. 08/19

*RoHS Directive 2015/863, Mar. 31, 2015 and Annex

Ø

"Trimpot" is a registered trademark of Bourns, Inc.

+"Fluorinert" is a registered trademark of 3M Co.

Specifications are subject to change without notice.

Users should verify actual device performance in their specific applications.

The products described herein and this document are subject to specific legal disclaimers as set forth on the last page of this document, and at www.bourns.com/docs/legal/disclaimer.pdf

Legal Disclaimer Notice

This legal disclaimer applies to purchasers and users of Bourns[®] products manufactured by or on behalf of Bourns, Inc. and its affiliates (collectively, "Bourns").

Unless otherwise expressly indicated in writing, Bourns[®] products and data sheets relating thereto are subject to change without notice. Users should check for and obtain the latest relevant information and verify that such information is current and complete before placing orders for Bourns[®] products.

The characteristics and parameters of a Bourns[®] product set forth in its data sheet are based on laboratory conditions, and statements regarding the suitability of products for certain types of applications are based on Bourns' knowledge of typical requirements in generic applications. The characteristics and parameters of a Bourns[®] product in a user application may vary from the data sheet characteristics and parameters due to (i) the combination of the Bourns[®] product with other components in the user's application, or (ii) the environment of the user application itself. The characteristics and parameters of a Bourns[®] product time. Users should always verify the actual performance of the Bourns[®] product in their specific devices and applications, and make their own independent judgments regarding the amount of additional test margin to design into their device or application to compensate for differences between laboratory and real world conditions.

Unless Bourns has explicitly designated an individual Bourns[®] product as meeting the requirements of a particular industry standard (e.g., ISO/TS 16949) or a particular qualification (e.g., UL listed or recognized), Bourns is not responsible for any failure of an individual Bourns[®] product to meet the requirements of such industry standard or particular qualification. Users of Bourns[®] products are responsible for ensuring compliance with safety-related requirements and standards applicable to their devices or applications.

Bourns[®] products are not recommended, authorized or intended for use in nuclear, lifesaving, life-critical or life-sustaining applications, nor in any other applications where failure or malfunction may result in personal injury, death, or severe property or environmental damage. Unless expressly and specifically approved in writing by two authorized Bourns representatives on a case-by-case basis, use of any Bourns[®] products in such unauthorized applications might not be safe and thus is at the user's sole risk. Life-critical applications include devices identified by the U.S. Food and Drug Administration as Class III devices and generally equivalent classifications outside of the United States.

Bourns expressly identifies those Bourns[®] standard products that are suitable for use in automotive applications on such products' data sheets in the section entitled "Applications." Unless expressly and specifically approved in writing by two authorized Bourns representatives on a case-by-case basis, use of any other Bourns[®] standard products in an automotive application might not be safe and thus is not recommended, authorized or intended and is at the user's sole risk. If Bourns expressly identifies a sub-category of automotive application in the data sheet for its standard products (such as infotainment or lighting), such identification means that Bourns has reviewed its standard product and has determined that if such Bourns[®] standard product is considered for potential use in automotive applications, it should only be used in such sub-category of automotive applications. Any reference to Bourns[®] standard product in the data sheet as compliant with the AEC-Q standard or "automotive grade" does not by itself mean that Bourns has approved such product for use in an automotive application.

Bourns[®] standard products are not tested to comply with United States Federal Aviation Administration standards generally or any other generally equivalent governmental organization standard applicable to products designed or manufactured for use in aircraft or space applications. Bourns expressly identifies Bourns[®] standard products that are suitable for use in aircraft or space applications on such products' data sheets in the section entitled "Applications." Unless expressly and specifically approved in writing by two authorized Bourns representatives on a case-by-case basis, use of any other Bourns[®] standard product in an aircraft or space application might not be safe and thus is not recommended, authorized or intended and is at the user's sole risk.

The use and level of testing applicable to Bourns[®] custom products shall be negotiated on a case-by-case basis by Bourns and the user for which such Bourns[®] custom products are specially designed. Absent a written agreement between Bourns and the user regarding the use and level of such testing, the above provisions applicable to Bourns[®] standard products shall also apply to such Bourns[®] custom products.

Users shall not sell, transfer, export or re-export any Bourns[®] products or technology for use in activities which involve the design, development, production, use or stockpiling of nuclear, chemical or biological weapons or missiles, nor shall they use Bourns[®] products or technology in any facility which engages in activities relating to such devices. The foregoing restrictions apply to all uses and applications that violate national or international prohibitions, including embargos or international regulations. Further, Bourns[®] products and Bourns technology and technical data may not under any circumstance be exported or re-exported to countries subject to international sanctions or embargoes. Bourns[®] products may not, without prior authorization from Bourns and/or the U.S. Government, be resold, transferred, or re-exported to any party not eligible to receive U.S. commodities, software, and technical data.

To the maximum extent permitted by applicable law, Bourns disclaims (i) any and all liability for special, punitive, consequential, incidental or indirect damages or lost revenues or lost profits, and (ii) any and all implied warranties, including implied warranties of fitness for particular purpose, non-infringement and merchantability.

For your convenience, copies of this Legal Disclaimer Notice with German, Spanish, Japanese, Traditional Chinese and Simplified Chinese bilingual versions are available at:

Web Page: http://www.bourns.com/legal/disclaimers-terms-and-policies PDF: http://www.bourns.com/docs/Legal/disclaimer.pdf

X-ON Electronics

Largest Supplier of Electrical and Electronic Components

Click to view similar products for Potentiometer Tools & Fixings category:

Click to view products by Bourns manufacturer:

Other Similar products are found below :

 7071
 7071E
 7072E
 FKS-1/4
 H-38-3
 1220A
 ACCPOTDBB173190100
 H-858
 H-137-000
 H-37-5
 H-38-1
 7090E
 7074E
 RK14K1240A4S

 HARDWARE
 H-862
 100P8
 H-80-1
 RKZ00020NA
 34-1032-1A
 006-1-0
 1-150
 T4845 09
 T4845 26
 H-38-2
 H-37-1
 DA-01
 P0700-21

 P0700-7
 DA-02
 008T000
 T4845 13
 T4845 18
 T4857
 GSD-675
 H-114P
 H-83P
 H-90
 H-91
 DA-83
 DA-88
 6533E
 6591E
 7070E
 7091E

 5465
 RKZ00023UA
 ZB4BD912
 T4844
 T4847
 T4847
 0