

### **Features**

- Single gang panel control
- RoHS compliant\*
- Carbon element
- Center detent option
- Wide range of resistance tapers
- Insulated shaft styles
- Assortment of pin layouts

### **Applications**

- Audio/TV sets
- Amplifiers/mixers/drum machines/ synthesizers
- PCs/monitors
- Appliances

# PDB12 Series - 12 mm Rotary Potentiometer

#### **Electrical Characteristics**

Taper......Linear, audio
Standard Resistance Range
......1K ohms to 1M ohms
Standard Resistance Tolerance.....±20 %
Residual Resistance.......10 ohms max.

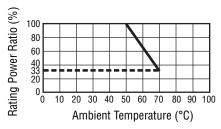
#### **Environmental Characteristics**

#### Power Rating

#### **Mechanical Characteristics**

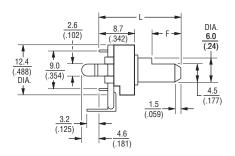
......300 °C max. within 3 seconds Hardware ............ No hardware supplied

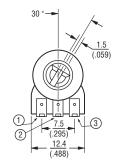
### **Derating Curve**



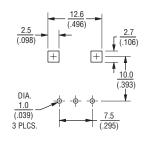
#### **Product Dimensions**

#### PDB12-H





#### RECOMMENDED PCB LAYOUT



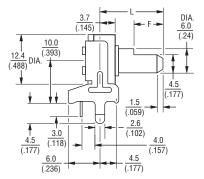
SHAFT SHOWN IN CCW POSITION

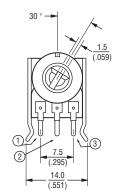
### PDB12 Dimensions

| L | <u>15</u>       | <u>20</u>       | 25                  | 30                  |
|---|-----------------|-----------------|---------------------|---------------------|
|   | (.591)          | (.787)          | (.984)              | (1.181)             |
| F | <u>7</u> (.276) | <u>7</u> (.276) | <u>12</u><br>(.472) | <u>12</u><br>(.472) |

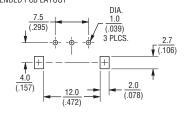
DIMENSIONS:  $\frac{MM}{(INCHES)}$ 

#### PDB12-G

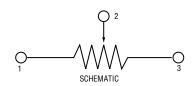




RECOMMENDED PCB LAYOUT



SHAFT SHOWN IN CCW POSITION





# WARNING Cancer and Reproductive Harm

www.P65Warnings.ca.gov \*RoHS Directive 2015/863, Mar 31, 2015 and Annex.

Specifications are subject to change without notice.

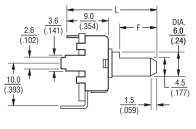
Users should verify actual device performance in their specific applications.

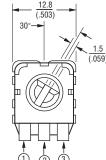
# PDB12 Series - 12 mm Rotary Potentiometer

## BOURNS

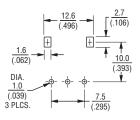
#### **Product Dimensions**

#### PDB12-M





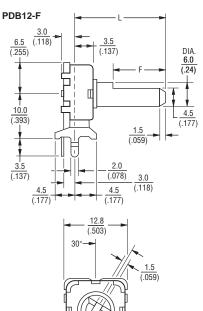
RECOMMENDED PCB LAYOUT

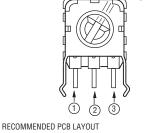


SHAFT SHOWN IN CCW POSITION

DIMENSIONS:  $\frac{MM}{(INCHES)}$ 

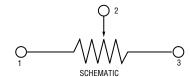
| PDB12 Dimensions |                     |                     |                     |                  |  |
|------------------|---------------------|---------------------|---------------------|------------------|--|
| L                | <u>15</u><br>(.591) | <u>20</u><br>(.787) | <u>25</u><br>(.984) | 30<br>(1.181)    |  |
| F                | <del>7</del> (.276) | <del>7</del> (.276) | <u>12</u><br>(.472) | <u>12</u> (.472) |  |





7.5 (.177) DIA. 1.0 (.039) 3 PLCS. (.118) + 1.6 (.062) (.062)

SHAFT SHOWN IN CCW POSITION



### **How To Order** PDB12 - H 4 20 - 103 A F Model Terminal Config. (see individual drawings) H = PC pins, rear facing snap mount G = PC pins, vertical/ down facing/ snap mount M = PC pins, rear facing F = PC pins, vertical/ down facing/ snap mount Option • 2 = Center Detent • 4 = No Detent Standard Shaft Length • 15 = 15 mm • 20 = 20 mm • 25 = 25 mm • 30 = 30 mm Number of Gangs • 1 = Single Gang Resistance Code (See Table) Resistance Taper · A = Audio Taper

• B = Linear Taper

Shaft Style

• F = Flat Type Insulated Shaft

Other styles available.

#### **Standard Resistance Table**

| Resistance<br>(Ohms) | Resistance<br>Code |  |
|----------------------|--------------------|--|
| 1,000                | 102                |  |
| 2,000                | 202                |  |
| 5,000                | 502                |  |
| 10,000               | 103                |  |
| 20,000               | 203                |  |
| 50,000               | 503                |  |
| 100,000              | 104                |  |
| 200,000              | 204                |  |
| 500,000              | 504                |  |
| 1,000,000            | 105                |  |

### **BOURNS**®

Asia-Pacific: Tel: +886-2 2562-4117 Email: asiacus@bourns.com

EMEA: Tel: +36 88 885 877 Email: eurocus@bourns.com

The Americas: Tel: +1-951 781-5500

Email: americus@bourns.com

www.bourns.com

## **Legal Disclaimer Notice**

BOURNS

This legal disclaimer applies to purchasers and users of Bourns® products manufactured by or on behalf of Bourns, Inc. and its affiliates (collectively, "Bourns").

Unless otherwise expressly indicated in writing, Bourns® products and data sheets relating thereto are subject to change without notice. Users should check for and obtain the latest relevant information and verify that such information is current and complete before placing orders for Bourns® products.

The characteristics and parameters of a Bourns® product set forth in its data sheet are based on laboratory conditions, and statements regarding the suitability of products for certain types of applications are based on Bourns' knowledge of typical requirements in generic applications. The characteristics and parameters of a Bourns® product in a user application may vary from the data sheet characteristics and parameters due to (i) the combination of the Bourns® product with other components in the user's application, or (ii) the environment of the user application itself. The characteristics and parameters of a Bourns® product also can and do vary in different applications and actual performance may vary over time. Users should always verify the actual performance of the Bourns® product in their specific devices and applications, and make their own independent judgments regarding the amount of additional test margin to design into their device or application to compensate for differences between laboratory and real world conditions.

Unless Bourns has explicitly designated an individual Bourns® product as meeting the requirements of a particular industry standard (e.g., ISO/TS 16949) or a particular qualification (e.g., UL listed or recognized), Bourns is not responsible for any failure of an individual Bourns® product to meet the requirements of such industry standard or particular qualification. Users of Bourns® products are responsible for ensuring compliance with safety-related requirements and standards applicable to their devices or applications.

Bourns® products are not recommended, authorized or intended for use in nuclear, lifesaving, life-critical or life-sustaining applications, nor in any other applications where failure or malfunction may result in personal injury, death, or severe property or environmental damage. Unless expressly and specifically approved in writing by two authorized Bourns representatives on a case-by-case basis, use of any Bourns® products in such unauthorized applications might not be safe and thus is at the user's sole risk. Life-critical applications include devices identified by the U.S. Food and Drug Administration as Class III devices and generally equivalent classifications outside of the United States.

Bourns expressly identifies those Bourns® standard products that are suitable for use in automotive applications on such products' data sheets in the section entitled "Applications." Unless expressly and specifically approved in writing by two authorized Bourns representatives on a case-by-case basis, use of any other Bourns® standard products in an automotive application might not be safe and thus is not recommended, authorized or intended and is at the user's sole risk. If Bourns expressly identifies a sub-category of automotive application in the data sheet for its standard products (such as infotainment or lighting), such identification means that Bourns has reviewed its standard product and has determined that if such Bourns® standard product is considered for potential use in automotive applications, it should only be used in such sub-category of automotive applications. Any reference to Bourns® standard product in the data sheet as compliant with the AEC-Q standard or "automotive grade" does not by itself mean that Bourns has approved such product for use in an automotive application.

Bourns® standard products are not tested to comply with United States Federal Aviation Administration standards generally or any other generally equivalent governmental organization standard applicable to products designed or manufactured for use in aircraft or space applications. Bourns expressly identifies Bourns® standard products that are suitable for use in aircraft or space applications on such products' data sheets in the section entitled "Applications." Unless expressly and specifically approved in writing by two authorized Bourns representatives on a case-by-case basis, use of any other Bourns® standard product in an aircraft or space application might not be safe and thus is not recommended, authorized or intended and is at the user's sole risk.

The use and level of testing applicable to Bourns® custom products shall be negotiated on a case-by-case basis by Bourns and the user for which such Bourns® custom products are specially designed. Absent a written agreement between Bourns and the user regarding the use and level of such testing, the above provisions applicable to Bourns® standard products shall also apply to such Bourns® custom products.

Users shall not sell, transfer, export or re-export any Bourns® products or technology for use in activities which involve the design, development, production, use or stockpiling of nuclear, chemical or biological weapons or missiles, nor shall they use Bourns® products or technology in any facility which engages in activities relating to such devices. The foregoing restrictions apply to all uses and applications that violate national or international prohibitions, including embargos or international regulations. Further, Bourns® products and Bourns technology and technical data may not under any circumstance be exported or re-exported to countries subject to international sanctions or embargoes. Bourns® products may not, without prior authorization from Bourns and/or the U.S. Government, be resold, transferred, or re-exported to any party not eligible to receive U.S. commodities, software, and technical data.

To the maximum extent permitted by applicable law, Bourns disclaims (i) any and all liability for special, punitive, consequential, incidental or indirect damages or lost revenues or lost profits, and (ii) any and all implied warranties, including implied warranties of fitness for particular purpose, non-infringement and merchantability.

For your convenience, copies of this Legal Disclaimer Notice with German, Spanish, Japanese, Traditional Chinese and Simplified Chinese bilingual versions are available at:

Web Page: http://www.bourns.com/legal/disclaimers-terms-and-policies

PDF: http://www.bourns.com/docs/Legal/disclaimer.pdf

# **X-ON Electronics**

Largest Supplier of Electrical and Electronic Components

Click to view similar products for Potentiometers category:

Click to view products by Bourns manufacturer:

Other Similar products are found below:

58C2-2 590SX1N32F103SS 591SXJ48S252SC 591SXP56S252SC 591SXP56S503SC D31409 70B1G048K502X-A 70B1M032S502W 70B1N056S202W 70B8N056F502W 70J8N048S104U 70L1N040P103W 70L1N048P103X 70L1N048S103W GA2L040S102UC GA2L040S103UC GS1G044P103UA GS1N048P103UA GS1T032S103UA A43-1500 A43-20K A47-200K A4720K RA20LASD251A 132-2-0-202 132-0-0-202 RK14K1220-F25-C0-A103 RK14K1220F25C0C104 RK14K1220-F25-C1-B103 14910FAGJSX10102KA 14910FBGLFY00103KA 14910AABHSX10103KA 14910FAGJSX10104KA 152-01031 C0342008 5K P270-109A J97589 23M728 248BBHS0XB25104MA RV170F-10-15R1-B500K-0021 RV8NAYSB104A 917523A A43-40 A43-750 A43S-5 A47-15K A4750K SPPG048S103U SPPG056P103U SWE-10