

Features

- 3 kA, 8/20 µs surge capability
- Low clamping voltage under surge
- Bidirectional TVS
- Surface mount package

Applications

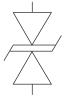
■ High power DC bus protection

PTVS3-xxxC-SH Series High Current TVS Diodes

General Information

The PTVS3-xxxC-SH range of high current bidirectional TVS diodes is designed for use in high power DC bus clamping applications. These devices offer bidirectional port protection and are available with standoff voltage ratings of 58 V and 76 V.

The devices are RoHS* compliant. They also meet IEC 61000-4-5 8/20 µs current surge requirements.



Absolute Maximum Ratings (@ T_A = 25 °C Unless Otherwise Noted)

Rating		Symbol	Value	Unit
Repetitive Standoff Voltage	PTVS3-058C-SH PTVS3-076C-SH	V_{WM}	58 76	V
Peak Current Rating per 8/20 µs IEC 61000-4-5	I _{PPM}	3	kA	
Operating Junction Temperature Range		T_J	-55 to +125	°C
Storage Temperature Range	T _S	-55 to +150	°C	

Electrical Characteristics (@ T_A = 25 °C Unless Otherwise Noted)

Paran	neter	Test Co	onditions	Min.	Тур.	Max.	Unit
I _D	Standby Current	$V_D = V_{WM}$				10	μΑ
V _(BR)	Breakdown Voltage	I _{BR} = 10 mA	PTVS3-058C-SH PTVS3-076C-SH	64 85	67 90	70 95	V
V _C	Clamping Voltage (1)	I _{PP} = 3 kA	PTVS3-058C-SH PTVS3-076C-SH			110 140	V
V _(BR)	Temperature Coefficient				0.1		%/°C
С	Capacitance	F = 10 kHz, V _d = 1 Vrms	PTVS3-058C-SH PTVS3-076C-SH		2.3 1.7		nF

⁽¹⁾ V_C measured at the time which is coincident with the peak surge current.

BOURNS

Asia-Pacific: Tel: +886-2 2562-4117 • Fax: +886-2 2562-4116

EMEA: Tel: +36 88 520 390 • Fax: +36 88 520 211

The Americas: Tel: +1-951 781-5500 • Fax: +1-951 781-5700

www.bourns.com

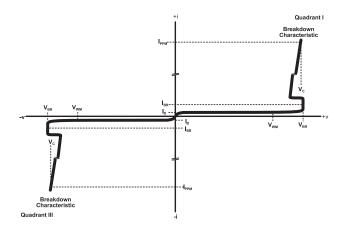
^{*}RoHS Directive 2002/95/EC Jan. 27, 2003 including annex and RoHS Recast 2011/65/EU June 8, 2011. Specifications are subject to change without notice.

PTVS3-xxxC-SH Series High Current TVS Diodes

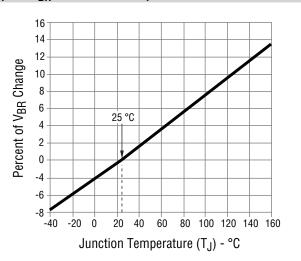
BOURNS

Performance Graphs

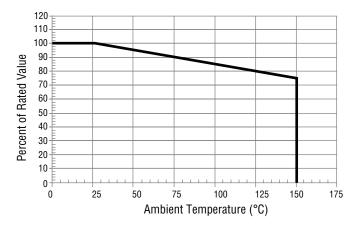
V-I Characteristic



Typical V_{BR} vs. Junction Temperature

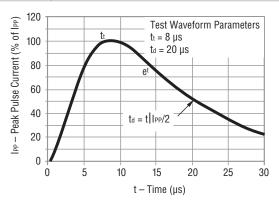


Typical Surge Current Derating



This graph shows the typical device surge current derating versus ambient temperature when subjected to the 8/20 μ s current waveform per the IEC 61000-4-5 specification. This device is not intended for continuous operation at temperatures above 125 °C.

Current 8/20 µs Waveform per IEC 61000-4-5

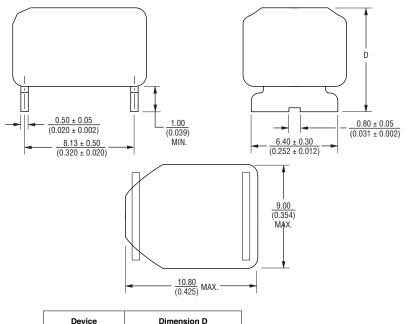


PTVS3-xxxC-SH Series High Current TVS Diodes

BOURNS

Product Dimensions

This is a Pb free product, with epoxy encapsulations meeting UL Class 94V-0. Ag plated leads meet solderability requirements of JESD22-B102. Package dimensions are shown below

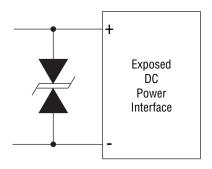


Device	Dimension D		
PTVS3-058C-SH	$\frac{7.00 \pm 0.50}{(0.276 \pm 0.020)}$		
PTVS3-076C-SH	$\frac{7.90 \pm 0.50}{(0.311 \pm 0.020)}$		

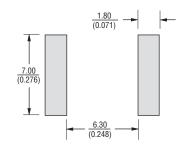
DIMENSIONS: $\frac{MM}{(INCHES)}$

Application

A typical application for Power TVS products includes DC power line protection.



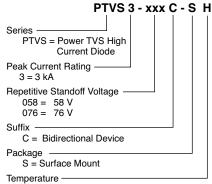
Recommended Printed Wiring Land Pattern Dimensions



Typical Part Marking

PTVS3-058C-SH	3058
PTVS3-076C-SH	3076

How to Order



H = High Temperature Series

X-ON Electronics

Largest Supplier of Electrical and Electronic Components

Click to view similar products for ESD Suppressors / TVS Diodes category:

Click to view products by Bourns manufacturer:

Other Similar products are found below:

60KS200C D12V0H1U2WS-7 D18V0L1B2LP-7B 82356050220 D5V0M5U6V-7 NTE4902 P4KE27CA P6KE11CA P6KE39CA-TP
P6KE8.2A SA110CA SA60CA SA64CA SMBJ12CATR SMBJ8.0A SMLJ30CA-TP ESD101-B1-02ELS E6327 ESD112-B1-02EL E6327
ESD119B1W01005E6327XTSA1 ESD5V0L1B02VH6327XTSA1 ESD7451N2T5G 19180-510 CPDT-5V0USP-HF 3.0SMCJ33CA-F
3.0SMCJ36A-F HSPC16701B02TP D3V3Q1B2DLP3-7 D55V0M1B2WS-7 DESD5V0U1BL-7B DRTR5V0U4SL-7 SCM1293A-04SO
ESD200-B1-CSP0201 E6327 ESD203-B1-02EL E6327 SM12-7 SMF8.0A-TP SMLJ45CA-TP CEN955 W/DATA 82350120560
82356240030 VESD12A1A-HD1-GS08 CPDUR5V0R-HF CPDUR24V-HF CPDQC5V0U-HF CPDQC5V0USP-HF CPDQC5V0-HF
D1213A-01LP4-7B D1213A-02WL-7 ESDLIN1524BJ-HQ 5KP100A 5KP15A