

Features

- Shielded construction for low radiation
- Metal alloy powder core for high saturation current
- Wide side terminal for enhanced mechanical strength
- High vibration resistance (15 G typical)
- High operating temperature
- Low buzz noise
- AEC-Q200 compliant
- RoHS compliant* and halogen free**

SRP5030WA Series - Shielded Power Inductors

Electrical Specifications @ 25 °C

	Inductance @ 100 kHz / 1 V		Q Typ.	SRF (MHz)	DCR (mΩ)	DCR (mΩ)	I _{rms}	I _{sat}
Bourns Part No.	L (μH)	Tol. %	100 kHz	Typ.	Typ.	Max.	Typ.	Typ.
SRP5030WA-R68M	0.68	20	20	72	8.5	9.7	12	11.7
SRP5030WA-1R0M	1.0	20	20	55	10	11.5	10.5	8.0
SRP5030WA-1R5M	1.5	20	20	42	15.4	17.7	8.5	6.5
SRP5030WA-2R2M	2.2	20	20	33	20	23	7.5	5.8
SRP5030WA-3R3M	3.3	20	20	27	31	36	6.0	5.4
SRP5030WA-4R7M	4.7	20	20	22	49	57	5.2	4.5
SRP5030WA-5R6M	5.6	20	20	20	61	71	4.4	4.3
SRP5030WA-6R8M	6.8	20	20	18	72	83	4.0	4.0
SRP5030WA-100M	10	20	20	16	97	111	3.0	2.4
SRP5030WA-150M	15	20	20	12	165	190	2.5	2.2
SRP5030WA-220M	22	20	20	10	205	235	2.2	2

Additional Information

Click these links for more information:











DUCT TEC

TECHNICAL INVE

AL INVENTORY SAMPL

CONTACT

General Specifications

Operating Temperature

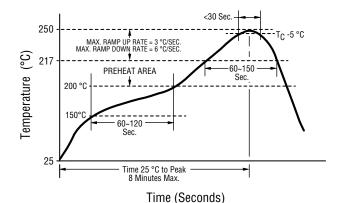
.....-55 °C to +165 °C (Temperature rise included)

Storage Temperature (Component)-55 °C to +165 °C

Temperature Rise40 °C at rated I_{rms}¹ Rated Current

Materials

Soldering Profile



REFLOW TIMES: 3 TIMES MAX.

Profile Feature Pb Free Assembly Preheat - Temperature Min. (T_{smin}) 150 °C - Temperature Max. (T_{smax}) 200 °C - Time(t_S) from T_{Smin} to T_{Smax} 60-120 seconds Ramp-up Rate (T_L to T_p) 3 °C/second max. Liquidous temperature (T_L) 217 °C Time (t_L) maintained above T_L 60-150 seconds Peak package body temperature (T_p) 250 °C Time within 5 °C of Actual Peak Temperature <30 seconds Ramp-Down Rate (Tp to TL) 6 °C/second max. Time 25 °C to Peak Temperature 8 minutes max



WARNING Cancer and Reproductive Harm

www.P65Warnings.ca.gov

¹ Circuit design, component, PCB trace size and thickness, airflow and other cooling provisions all affect the part temperature. Part temperature should be verified in the end application.

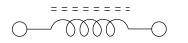
^{*} RoHS Directive 2015/863, Mar 31, 2015 and Annex.

**Bourns considers a product to be "halogen free" if (a) the Bromine (Br) content is 900 ppm or less: (b) the Chlorine (Cl) content is 900

^{*} Bourns considers a product to be "halogen free" if (a) the Bromine (Br) content is 900 ppm or less; (b) the Chlorine (Cl) content is 900 ppm or less; and (c) the total Bromine (Br) and Chlorine (Cl) content is 1500 ppm or less.

SRP5030WA Series - Shielded Power Inductors

Electrical Schematic

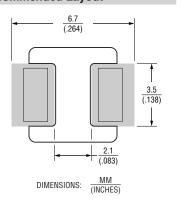


How to Order

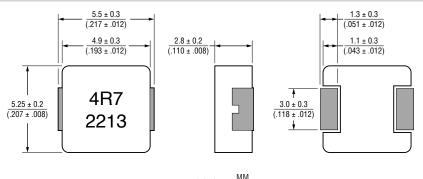
Model -

SRP5030WA - R68M Value Code (see table)

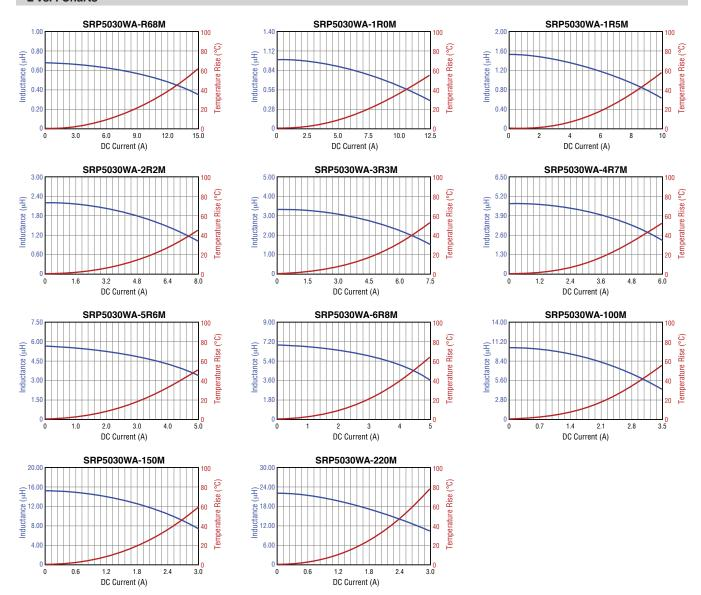
Recommended Layout



Product Dimensions



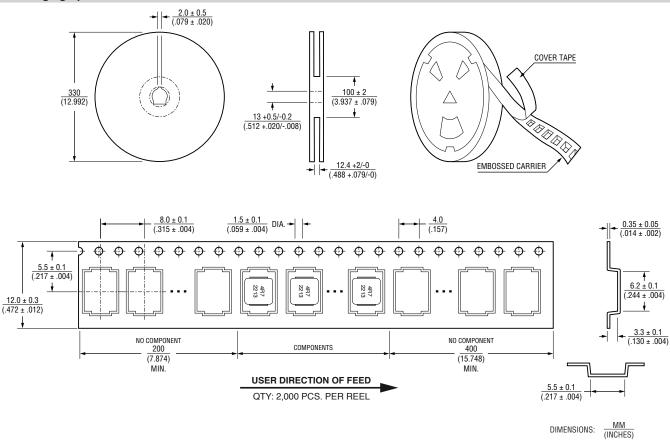
L vs. I Charts



SRP5030WA Series - Shielded Power Inductors

BOURNS

Packaging Specifications



BOURNS®

Asia-Pacific: Tel: +886-2 2562-4117 • Email: asiacus@bourns.com

EMEA: Tel: +36 88 885 877 • Email: eurocus@bourns.com

The Americas: Tel: +1-951 781-5500 • Email: americus@bourns.com

www.bourns.com

Legal Disclaimer Notice



This legal disclaimer applies to purchasers and users of Bourns® products manufactured by or on behalf of Bourns, Inc. and its affiliates (collectively, "Bourns").

Unless otherwise expressly indicated in writing, Bourns® products and data sheets relating thereto are subject to change without notice. Users should check for and obtain the latest relevant information and verify that such information is current and complete before placing orders for Bourns® products.

The characteristics and parameters of a Bourns® product set forth in its data sheet are based on laboratory conditions, and statements regarding the suitability of products for certain types of applications are based on Bourns' knowledge of typical requirements in generic applications. The characteristics and parameters of a Bourns® product in a user application may vary from the data sheet characteristics and parameters due to (i) the combination of the Bourns® product with other components in the user's application, or (ii) the environment of the user application itself. The characteristics and parameters of a Bourns® product also can and do vary in different applications and actual performance may vary over time. Users should always verify the actual performance of the Bourns® product in their specific devices and applications, and make their own independent judgments regarding the amount of additional test margin to design into their device or application to compensate for differences between laboratory and real world conditions.

Unless Bourns has explicitly designated an individual Bourns® product as meeting the requirements of a particular industry standard (e.g., ISO/TS 16949) or a particular qualification (e.g., UL listed or recognized), Bourns is not responsible for any failure of an individual Bourns® product to meet the requirements of such industry standard or particular qualification. Users of Bourns® products are responsible for ensuring compliance with safety-related requirements and standards applicable to their devices or applications.

Bourns® products are not recommended, authorized or intended for use in nuclear, lifesaving, life-critical or life-sustaining applications, nor in any other applications where failure or malfunction may result in personal injury, death, or severe property or environmental damage. Unless expressly and specifically approved in writing by two authorized Bourns representatives on a case-by-case basis, use of any Bourns® products in such unauthorized applications might not be safe and thus is at the user's sole risk. Life-critical applications include devices identified by the U.S. Food and Drug Administration as Class III devices and generally equivalent classifications outside of the United States.

Bourns expressly identifies those Bourns® standard products that are suitable for use in automotive applications on such products' data sheets in the section entitled "Applications." Unless expressly and specifically approved in writing by two authorized Bourns representatives on a case-by-case basis, use of any other Bourns® standard products in an automotive application might not be safe and thus is not recommended, authorized or intended and is at the user's sole risk. If Bourns expressly identifies a sub-category of automotive application in the data sheet for its standard products (such as infotainment or lighting), such identification means that Bourns has reviewed its standard product and has determined that if such Bourns® standard product is considered for potential use in automotive applications, it should only be used in such sub-category of automotive applications. Any reference to Bourns® standard product in the data sheet as compliant with the AEC-Q standard or "automotive grade" does not by itself mean that Bourns has approved such product for use in an automotive application.

Bourns® standard products are not tested to comply with United States Federal Aviation Administration standards generally or any other generally equivalent governmental organization standard applicable to products designed or manufactured for use in aircraft or space applications. Bourns expressly identifies Bourns® standard products that are suitable for use in aircraft or space applications on such products' data sheets in the section entitled "Applications." Unless expressly and specifically approved in writing by two authorized Bourns representatives on a case-by-case basis, use of any other Bourns® standard product in an aircraft or space application might not be safe and thus is not recommended, authorized or intended and is at the user's sole risk.

The use and level of testing applicable to Bourns® custom products shall be negotiated on a case-by-case basis by Bourns and the user for which such Bourns® custom products are specially designed. Absent a written agreement between Bourns and the user regarding the use and level of such testing, the above provisions applicable to Bourns® standard products shall also apply to such Bourns® custom products.

Users shall not sell, transfer, export or re-export any Bourns® products or technology for use in activities which involve the design, development, production, use or stockpiling of nuclear, chemical or biological weapons or missiles, nor shall they use Bourns® products or technology in any facility which engages in activities relating to such devices. The foregoing restrictions apply to all uses and applications that violate national or international prohibitions, including embargos or international regulations. Further, Bourns® products and Bourns technology and technical data may not under any circumstance be exported or re-exported to countries subject to international sanctions or embargoes. Bourns® products may not, without prior authorization from Bourns and/or the U.S. Government, be resold, transferred, or re-exported to any party not eligible to receive U.S. commodities, software, and technical data.

To the maximum extent permitted by applicable law, Bourns disclaims (i) any and all liability for special, punitive, consequential, incidental or indirect damages or lost revenues or lost profits, and (ii) any and all implied warranties, including implied warranties of fitness for particular purpose, non-infringement and merchantability.

For your convenience, copies of this Legal Disclaimer Notice with German, Spanish, Japanese, Traditional Chinese and Simplified Chinese bilingual versions are available at:

Web Page: http://www.bourns.com/legal/disclaimers-terms-and-policies

PDF: http://www.bourns.com/docs/Legal/disclaimer.pdf

X-ON Electronics

Largest Supplier of Electrical and Electronic Components

Click to view similar products for Power Inductors - SMD category:

Click to view products by Bourns manufacturer:

Other Similar products are found below:

SPD62R-472M LLQPB201214T1R0M LLXND3030QKT470MNG LLQPB160807T4R7M LLAPB2016KKTR33M

LBXND4040TKL330MDG LSQEA201212T100M PA4300.474NLT LVS505020-1R0T-N LVS505040-1R2T-N LVS606020-1R5M-N

LVS606028-6R8M-N LVS606045-102M-N LVS606045-150M-N LVS606045-1R8M-N LVS606045-6R8M-N LVS808040-2R0M-N

LVS808040-330M-N LVS808040-4R7M-N MHCI06030-R56M-R8 SCD0403T-470M-N SCD0403T-6R8K-N SCD0504T-101M-N

SCD0504T-120M-N SCD0504T-221M-N SCD0504T-470M-N SCD0504T-471M-N SCD0705T-180M-N SCD0705T-221M-N SCD0705T-470M-N SCD1005T-101M-N SCD1005T-221M-N SCD1005T-470M-N SSL1306T-101M-N LQB15NNR27K10D 201610CDMCDDS-R47MC 201610CDMCDDS-1R0MC 201610CDMCDDS-R68MC LSQPB201210T220M LBCNF2012KKTR24MA LSQEA201212T220K

LSENC2016KKT1R0M LSQNB160808T470M LSBHB1608KKT2R2MG LSQPB160807T2R2M LSQEA201212T101K DEM8045Z-5R6N=P3 LCXND3030QKT4R7MNG LSQPA322525T6R8MR LCXNH8080YKL101MJG